

# **Cert Guide**

Learn, prepare, and practice for exam success



PEARSON IT CERTIFICATION

FREE SAMPLE CHAPTER

SHARE WITH OTHERS











# CompTIA® A+ 220-901 and 220-902 Cert Guide

Mark Edward Soper



800 East 96th Street Indianapolis, Indiana 46240 USA

#### CompTIA® A+ 220-901 and 220-902 Cert Guide

Copyright © 2017 by Pearson Education, Inc.

All rights reserved. No part of this book shall be reproduced, stored in a retrieval system, or transmitted by any means, electronic, mechanical, photocopying, recording, or otherwise, without written permission from the publisher. No patent liability is assumed with respect to the use of the information contained herein. Although every precaution has been taken in the preparation of this book, the publisher and author assume no responsibility for errors or omissions. Nor is any liability assumed for damages resulting from the use of the information contained herein.

ISBN-13: 978-0-7897-5652-7 ISBN-10: 0-7897-5652-8

Library of Congress Control Number: 2016945195

Printed in the United States of America

First Printing: August 2016

#### Trademarks

All terms mentioned in this book that are known to be trademarks or service marks have been appropriately capitalized. Pearson IT Certification cannot attest to the accuracy of this information. Use of a term in this book should not be regarded as affecting the validity of any trademark or service mark.

#### Warning and Disclaimer

Every effort has been made to make this book as complete and as accurate as possible, but no warranty or fitness is implied. The information provided is on an "as is" basis. The author and the publisher shall have neither liability nor responsibility to any person or entity with respect to any loss or damages arising from the information contained in this book.

#### Special Sales

For information about buying this title in bulk quantities, or for special sales opportunities (which may include electronic versions; custom cover designs; and content particular to your business, training goals, marketing focus, or branding interests), please contact our corporate sales department at corpsales@pearsoned.com or (800) 382-3419.

For government sales inquiries, please contact governmentsales@pearsoned.com.

For questions about sales outside the U.S., please contact intlcs@pearson. com.

Editor in Chief Mark Taub

Product Line Manager Brett Bartow

Acquisitions Editors Betsy Brown Michelle Newcomb

Development Editor Ellie Bru

Managing Editor Sandra Schroeder

Project Editor
Mandie Frank

Copy Editor Jeff Riley

Indexer Ken Johnson

Proofreader Paula Lowell

Technical Editor Chris Crayton

Publishing Coordinator Vanessa Evans

Designer Chuti Prasertsith

Compositor Tricia Bronkella

# **Contents at a Glance**

Appendix C

**Answers to Memory Tables** 

	Introduction Ivii
CHAPTER 1	Technician Essentials and Computer/Device Anatomy 101 3
CHAPTER 2	Configure and Use BIOS/UEFI Tools 31
CHAPTER 3	Motherboard Components 67
CHAPTER 4	RAM Types and Features 99
CHAPTER 5	PC Expansion Cards 125
CHAPTER 6	Storage Devices 161
CHAPTER 7	CPUs 205
CHAPTER 8	Ports and Interfaces 253
CHAPTER 9	Designing and Building Custom PC Configurations 301
CHAPTER 10	Using, Maintaining, and Installing Printers and Multifunction Devices 369
CHAPTER 11	Networking 425
CHAPTER 12	Mobile Devices 507
CHAPTER 13	Hardware and Network Troubleshooting 569
CHAPTER 14	Windows Operating Systems Features and Installation 673
CHAPTER 15	Managing Microsoft Windows 735
CHAPTER 16	Networking Microsoft Windows 839
CHAPTER 17	Operational Procedures 881
CHAPTER 18	OS X and Linux 921
CHAPTER 19	Virtualization, Cloud Computing, and Network Services 957
CHAPTER 20	Mobile Operating Systems and Devices 981
CHAPTER 21	Security 1021
CHAPTER 22	Troubleshooting Desktop and Mobile Operating Systems 1077
	Glossary 1151
	Index 1220
Online-only Elements:	
Appendix A	CompTIA A+ Objectives
Appendix B	Memory Tables

## **Table of Contents**

Introduction Ivii Technician Essentials and Computer/Device Anatomy 101 3 Chapter 1 Foundation Topics 4 The Essential Parts of Any Computer or Mobile Device 4 Front and Rear Views of a Desktop PC 5 All Around a Laptop Computer 9 All-in-One Computers 11 Smartphones and Tablets 11 Quick Reference to PC and Mobile Components 13 Hardware, Software, and Firmware 15 Hardware 15 Software 15 Firmware 16 Why Hardware, Software, and Firmware Are Important to Understand 16 The CompTIA Six-Step Troubleshooting Theory 17 Technician Tools and Equipment 17 Basic Tools and Supplies for Assembly/Disassembly of Computers 18 System and Electrical Testing Tools 19 Network Installation and Configuration Tools 19 Printer Maintenance Tools 20 Software and Operating Systems 20 Spare Parts and Equipment to Test 21 Important Websites 22 Exam Preparation Tasks 23 Review Ouestions 23 Answers and Explanations to Review Questions 28 Chapter 2 Configure and Use BIOS/UEFI Tools 31 Foundation Topics 32 BIOS/UEFI Configuration 32 Accessing the BIOS Setup Program 32

**UEFI** and Traditional BIOS

```
BIOS Settings Overview 34
   Automatic Configuration of BIOS/CMOS Settings 37
   Main Menu 38
   Main/Standard Features/Settings
    Discovering System Information
    Boot Settings and Boot Sequence
    Integrated Ports and Peripherals 42
       SATA Configuration 42
        USB Host Adapters and Charging Support 43
       Audio and Ethernet Ports 44
   Power Management 46
   Monitoring 47
   Processor and Memory Configuration 48
    Virtualization Support 48
    Security Features 50
    Exiting BIOS and Saving/Discarding Changes 51
Flash Upgrade BIOS 53
    Flash BIOS Update 54
Using BIOS/UEFI Diagnostics 57
Exam Preparation Tasks 57
Review All the Key Topics 57
Complete the Tables and Lists from Memory 58
Define Key Terms 58
Complete Hands-On Labs 59
   Lab 2-1: Disable Onboard Audio 59
   Lab 2-2: Check Fan and Voltage Levels 59
Answer Review Questions 60
Answers and Explanations to Hands-On Labs 63
   Lab 2-1: Disable Onboard Audio 63
    Lab 2-2: Check Fan and Voltage Levels 64
Answers and Explanations to Review Questions 64
```

#### Chapter 3 Motherboard Components 67

Foundation Topics 68

ATX, ITX, and Smaller Sizes 68

ATX and microATX 68

ITX Family 70

Comparing ATX, MicroATX, and Mini-ITX Motherboards 72

Expansion Slot Types 72

PCI Slots 72

PCI-X Slots 73

PCIe (PCI Express) Slots 73

RAM Sockets 76

CPU Sockets 77

Chipsets 77

CMOS Battery 79

Power Connectors 80

Fan Connectors 81

Front and Top Panel Connectors 82

Bus Speeds 84

Installing Motherboards 85

Step-by-Step Motherboard Removal 85

Preparing the Motherboard for Installation 88

Step-by-Step Motherboard Installation 89

Exam Preparation Tasks 90

Review All the Key Topics 90

Complete the Tables and Lists from Memory 91

Define Key Terms 91

Complete Hands-On Labs 91

Lab 3-1: Determine Available USB Ports, Locations, and Types 92

Lab 3-2: Determine Smallest Form Factor Suitable for a New PC 92

Answer Review Questions 92

Answers and Explanations to Hands-On Labs 97

Lab 3-1: Determine Available USB Ports, Locations, and Types 97

Lab 3-2: Determine Smallest Form Factor Suitable for a New PC 97

Answers and Explanations to Review Questions 97

#### Chapter 4 RAM Types and Features 99

Foundation Topics 100

Memory Upgrade Considerations 100

RAM Types 101

SRAM 102

SDRAM 102

DDR SDRAM 102

DDR2 SDRAM 102

DDR3 SDRAM 103

Parity vs Non-Parity 105

ECC vs non-ECC Memory 106

Buffered (Registered) vs Unbuffered 107

SO-DIMM vs DIMM 107

RAM Configurations 109

Single-Channel 109

Dual-Channel 109

Triple-Channel 110

Ouad-Channel 111

Single-Sided vs Double-Sided 111

RAM Compatibility 111

Installing Memory 112

Preparations for Installing DIMM Memory 112

Exam Preparation Tasks 116

Review All the Key Topics 116

Complete the Tables and Lists from Memory 116

Define Key Terms 116

Complete Hands-On Lab 117

Lab 4-1: Select and Install the Correct RAM 117

Answer Review Questions 118

Answers and Explanations to Hands-On Labs 121

Lab 4-1: Select and Install the Correct RAM 121

Answers and Explanations to Review Questions 122

#### Chapter 5 PC Expansion Cards 125

Foundation Topics 126

Expansion Card and Slot Overview 126

Installing Sound Cards 127

Installing a USB Audio Device 128

Configuring a Sound Card with Windows 128

Configuring a Sound Card with OS X 129

Configuring a Sound Card with Linux 129

Installing Video Cards 129

BIOS Configuration 130

Removing Drivers for an Old Video Card or Onboard Video 131

Removing the Old Video Card 131

Video Card Physical Installation 134

Driver Installation 134

Installing Network Cards 135

Installing USB Cards 136

Installing FireWire Cards 137

Installing Thunderbolt Cards 138

Installing Storage Cards 140

Installing Modem Cards 140

Installing Wireless/Cellular Cards 142

Installing TV Tuner Cards 145

Installing Video Capture Cards 146

Installing Riser Cards 147

Speakers 148

Display Devices 148

Exam Preparation Tasks 151

Review All the Key Topics 151

Define Key Terms 152

Complete Hands-On Labs 152

Lab 5-1: Checking a System for Required I/O Ports 152

Lab 5-2: Checking a System for Required Expansion Slots 152

Answer Review Questions 153

```
Answers and Explanations to Hands-On Labs 157
                 Lab 5-1: Checking a System for Required I/O Ports 157
                 Lab 5-2: Checking a System for Required Expansion Slots 158
             Answers and Explanations to Review Questions 159
Chapter 6
             Storage Devices 161
             Foundation Topics 162
             Optical Drive Features and Capacities 162
                 CD-ROM / CD-RW 162
                 DVD Recordable and Rewriteable Standards 163
                 Blu-ray (BD) 164
                 Drive Speed Ratings 164
                 Recording Files to Optical Discs 165
                     Creating Optical Discs in Windows 165
                     Using Third-Party Optical Disc Mastering Programs for Windows 167
                     Using Third-Party Drag-and-Drop File Copying Programs 167
                     Burning Discs in OS X 168
                     Burning Discs in Linux 168
             Magnetic Hard Disk Drives 169
                 Form Factors 170
                 Spin Rate 170
                 Internal Hard Disk Drive, SSD, and Optical Drive Installation 172
                 Installing an eSATA Hard Disk 177
             Flash Drives 179
                 Flash Card Reader 181
             Solid State Drives 184
                 SSD 184
                 Hybrid 186
                 eMMC 186
             Hot-Swappable Drives 187
                 Safely Ejecting a Drive in Windows 187
                 Safely Ejecting a USB Drive in OS X 188
                 Safely Ejecting a USB Drive in Linux 188
             RAID Types 189
                 Creating an SATA RAID Array 190
```

```
Tape Drive 194
    Tape Drive Capacities 195
Exam Preparation Tasks 195
Review All the Key Topics 195
Complete the Tables and Lists from Memory 196
Define Key Terms 196
Complete Hands-On Labs 196
    Lab 6-1: Researching Optical Drives 196
    Lab 6-2: Checking RAID Support and Creating a RAID Array 197
Answer Review Questions 197
Answers and Explanations to Hands-On Labs 200
    Lab 6-1: Researching Optical Drives 200
    Lab 6-2: Checking RAID Support and Creating a RAID Array 200
Answers and Explanations to Review Questions 202
CPUs 205
Foundation Topics 206
Processor Characteristics 206
    Speeds 206
        Overclocking 208
    Cores 208
    Cache Size/Type 209
    Hyper-Threading (HT Technology) 210
    Virtualization Support 210
    Architecture (32-bit vs. 64-bit) 211
    Integrated GPU 211
        Intel HD Graphics from Clarkdale to Ivy Bridge 211
        Intel HD Graphics for Haswell Processors 212
        Intel HD Graphics for Broadwell Processors 213
        Intel HD Graphics for Skylake Processors 213
        AMD APU Graphics 214
    Execute Disable Bit (EDB) 214
Socket Types 215
    Intel 215
        Land Grid Array Sockets 216
```

Processor Code Names 218

```
LGA 775 219
       LGA 1366 220
       LGA 1156 220
       LGA 1155 221
       LGA 1150 222
       LGA 2011 223
   AMD 224
       mPGA Sockets 225
       Socket AM3 226
       Socket AM3+ 227
       Socket FM1 228
       Socket FM2 229
       Socket FM2+ 230
Cooling 231
   Heat Sink 231
   Fans 231
   Phase-Change Material/Thermal Paste 232
   Liquid-Based Cooling 234
   Fanless/Passive Heat Sink 235
CPU Installation 236
   Intel Processors 237
       Intel Processor Removal 237
       Intel Processor Installation 238
   AMD Processors 240
       AMD Processor Removal 240
       AMD Processor Installation 241
Exam Preparation Tasks 243
Review All the Key Topics 243
Complete the Tables and Lists from Memory 244
Define Key Terms 244
Complete Hands-On Labs 244
   Lab 7-1: Installed CPUs and Upgrade Options 244
   Lab 7-2: Shopping for a CPU Upgrade 245
Answer Review Questions 245
```

Answers and Explanations for Hands-On Labs 248 Lab 7-1: Installed CPUs and Upgrade Options 248 Lab 7-2: Lab 7-2 Shopping for a CPU Upgrade 249 Answers and Explanations to Review Questions 250 Ports and Interfaces 253 Foundation Topics 254 Rear Panel Port Clusters 254 USB 255 USB 1.1 and 2.0 258 USB 3.0 260 USB 3.1 260 USB Adapters 262 FireWire (IEEE 1394) 265 FireWire 400 266 FireWire 800 266 SATA and eSATA 267 SATA Configuration and Cabling 269 Thunderbolt 271 Video 273 VGA 274 DVI 274 DVI and Copy Protection 276 HDMI 276 DisplayPort 278 DisplayPort Versions 278 DisplayPort and Thunderbolt 278 RCA 279 S-Video (Mini-DIN 4) 279 Mini-DIN 6 280 Component 280 BNC Coaxial 281 Video Adapters and Converters 282

> Thunderbolt to DVI 282 HDMI to VGA 282

DVI to HDMI 283
DVI-I to VGA 283

Audio 284

Analog 284

SPDIF (Digital) 286

PS/2 287

PS/2 Keyboard Port 287

PS/2 Mouse Port 287

PS/2 Combo Port 288

Exam Preparation Tasks 288

Review All the Key Topics 288

Complete the Tables and Lists from Memory 288

Define Key Terms 289

Complete Hands-On Labs 289

Lab 8-1: Evaluating Port Types and Performance 289

Lab 8-2: Display Connections 289

Answer Review Questions 290

Answers and Explanations for Hands-On Labs 296

Lab 8-1: Evaluating Port Types and Performance 296

Lab 8-2: Display Connections 297

Answers and Explanations to Review Questions 297

# Chapter 9 Designing and Building Custom PC Configurations 301

Foundation Topics 302

Custom PC Configurations 302

Graphic / CAD / CAM Design Workstation 302

Audio/Video Editing Workstation 304

Virtualization Workstation 306

Gaming PC 307

Home Theater PC 310

Standard Thick Client 311

Thin Client 312

Home Server PC 313

```
Evaluating Onboard Components 314
    General System Information 314
    Processor Information and Hardware-Assisted Virtualization
     Readiness 316
Installing Power Supplies 317
    Power Supply Ratings 318
   Multivoltage Power Supplies
   Power Supply Form Factors and Connectors 323
    Removing and Replacing the Power Supply 328
Installing and Configuring Input, Output, and I/O Devices 332
    Mouse 333
        Pairing a Bluetooth Mouse (Windows) 333
   Keyboard 335
    Scanner 336
    Barcode Reader 336
    Biometric Devices 337
    Game Pads and Joysticks 337
    Digitizer 338
   Motion Sensor 338
   Touch Pads 339
    Smart Card Readers 339
    Digital Cameras 339
        Installing a Digital Camera 340
   Microphone 341
       Installing and Configuring a Microphone
   Webcam 342
        Installing and Configuring a Webcam 343
    Camcorder 343
    Speakers 344
   Touch Screen 345
   KVM 346
    Smart TV 346
    Set-Top Box 347
```

Installing a MIDI-Enabled Device 348

```
Display Types 349
                 LCD Display Types 349
                     TN vs IPS 349
                     Fluorescent vs. LED Backlighting 350
                 Plasma 350
                 Data Projector 350
                     LCD Projectors 350
                     DLP Projectors 351
                 OLED 352
             Video Display Settings and Features 352
                 Resolution 352
                 Refresh Rates and Frame Rates 356
                 Analog versus Digital Displays 357
                 Brightness/Lumens 358
                 Privacy and Antiglare Filters 358
             Exam Preparation Tasks 358
             Review All the Key Topics 358
             Define Key Terms 359
             Complete the Tables and Lists from Memory 360
             Complete Hands-On Labs 360
                 Lab 9-1: Investigating a Power Supply 360
                 Lab 9-2: Adding I/O Devices 361
             Answer Review Questions 361
             Answers and Explanations for Hands-On Labs 365
                 Lab 9-1: Investigating a Power Supply 365
                 Lab 9-2: Adding I/O Devices 365
             Answers and Explanations to Review Questions 365
Chapter 10
             Using, Maintaining, and Installing Printers and Multifunction
             Devices 369
             Foundation Topics 370
             Laser Printers 370
                 Laser Components 370
                 Toner Cartridges 370
```

```
Laser Imaging Process 371
        Step 1: Processing 373
        Step 2: Charging 373
        Step 3: Exposing 373
        Step 4: Developing 374
        Step 5: Transferring 374
        Step 6: Fusing 374
        Step 7: Cleaning 374
    Color Laser Printing Differences 374
    Laser Media Types 375
    Laser Maintenance 375
        Replacing Toner Cartridges 376
        Installing Maintenance Kits 376
        Resetting Paper Counts 376
        Calibration 377
        Cleaning 377
Inkjet Printers 378
    Inkjet Components 378
    Inkjet Printing Process 379
    Inkjet Media Types 381
    Inkjet Maintenance 381
        Replacing Ink Cartridges 381
        Calibration 382
        Nozzle Check and Head Cleaning 383
Thermal Printers 385
    Thermal Feed Assembly and Heating Element 385
    Thermal Printer Ribbons 385
    Thermal Print Process 386
    Thermal Paper and Media 387
    Thermal Maintenance 388
        Cleaning Heating Elements 388
        Removing Debris 388
Impact Printers 388
    Impact Components and Print Process
                                        389
    Impact Dot-Matrix Print Heads 390
```

```
Impact Printer Ribbons 390
    Impact Printer Paper Types 391
    Impact Printer Maintenance
        Replacing the Ribbon 391
        Replacing the Print Head 391
        Replacing Paper 392
Virtual Printers 392
    Print to File 392
    Print to PDF or XPS 393
        Print to PDF or XPS in Windows
                                       393
        Print to PDF in OS X 394
        Print to PDF in Linux 394
    Print to Image 394
        Print to Image for Windows 394
        Print to Image for OS X 395
        Ghostscript (Linux, OS X, and Windows) 395
Installing Your Printer or Multifunction Device 395
    Printer/Multifunction Device Installation for Windows 395
        Using Add Printer (Windows 7/8/8.1) 395
        Installing a Printer with a Vendor-Supplied Driver 396
    Printer/Multifunction Device Installation for OS X
    Printer/Multifunction Device Installation for Linux
    Printer/Multifunction Device Installation for iOS and Android 400
Configuring Your Printer or Multifunction Device 401
    Configuring Printer Settings in Windows 401
    Configuring Printer Settings in OS X 403
    Configuring Printer Settings in Linux 405
    Configuring Printer Settings in iOS and Android 406
Device Sharing Options 407
    Integrated Ethernet Print/Multifunction Device Sharing 408
    Adding Ethernet Print/Multifunction Device Sharing 409
Wireless Device Sharing Options 410
    Bluetooth 410
    802.11(a,b,g,n,ac) 410
```

```
Infrastructure vs. Ad Hoc 411
        Ad-Hoc Wireless Network Support in Windows 411
        Ad-Hoc Wireless Network Support in OS X 411
        Ad Hoc Wireless Networking Support in Linux 412
        Wireless Hosted Networking 412
Cloud and Remote Printing 412
    Using Public and Shared Devices 413
    Using Apps 413
Configuring Your Operating System to Share a Printer or Device 413
    Windows Print Sharing 414
    TCP/IP 414
    Bonjour 414
    AirPrint 415
Maintaining Data Privacy 415
    Using User Authentication 415
    Using Hard Drive Caching 416
Exam Preparation Tasks 416
Review All the Key Topics 416
Complete the Tables and Lists from Memory 416
Define Key Terms 417
Complete Hands-On Labs 417
    Lab 10-1: Printer Maintenance 417
    Lab 10-2: Printer Properties and Sharing 417
Answer Review Questions 418
Answers and Explanations for Hands-On Labs 421
    Lab 10-1: Printer Maintenance 421
    Lab 10-2: Printer Properties and Sharing 421
Answers and Explanations to Review Questions 421
Networking 425
Foundation Topics 426
Network Cable and Connector Types and Characteristics 426
    Fiber 426
    Twisted-Pair 427
        TP Cable Grades 428
        Shielded Twisted-Pair (STP) versus Unshielded Twisted-Pair (UTP) 428
```

```
T568B (EIA-568B) and T568A (EIA-568A) Standards 429
        R7-45 Versus R7-11 431
   Coaxial 432
       Legacy 10Mbps Ethernet Coaxial Cable Standards 433
       RG-59 and RG-6 Coaxial Cable 434
   Plenum and PVC 435
TCP/IP 436
   IPv4 436
        Class A, B, and C IP Address Ranges 437
        Using Subnetting 439
        Using CIDR 439
       Public and Private IP Addresses 440
       APIPA IP Addresses 440
   IPv6 441
       IPv6 Addressing 441
       IPv6 Address Types 442
        Viewing IP Address Information 443
    Dynamic versus Static IP Addresses 444
        Client-Side DHCP Settings 445
        TCP/IP Alternate Configuration 446
        Client-Side IP and DNS Addresses 447
        Client-Side DNS Configuration 449
        TCP/IP User-Configured Advanced Settings 450
        Gateway 451
TCP and UDP Ports, Protocols, and Purposes 451
   FTP 452
    SSH 453
   Telnet 453
   SMTP 454
   DNS 454
   HTTP/HTTPS 454
   POP3 454
   IMAP 455
   SMB/CIFS 455
   AFP 456
```

```
Remote Desktop Protocol 456
   SSL 456
   TLS 456
   HTML 456
   DHCP 457
   SNMP 458
   LDAP 458
WiFi (Wi-Fi) Network and Encryption Standards 458
   Wi-Fi Standards 458
       Understanding MIMO 460
   Wi-Fi Encryption Types 461
       WEP (Wired Equivalent Privacy) 461
       WPA (Wi-Fi Protected Access) 461
       WPA2 (Wi-Fi Protected Access 2) 462
       WPS (Wi-Fi Protected Setup) 462
Configure SOHO Wired or Wireless Router 463
   Channels 463
   NAT 464
   Port Forwarding, Port Triggering, and DNAT 465
   DMZ 466
   DHCP 467
   Basic QoS 468
   UPnP 468
   Firmware 468
Internet Connection Types 469
   Cable 469
   DSL 470
   Dial-up 474
       Modem Technologies and Types 474
       Requirements for a Dial-Up Internet Connection 475
       Creating a Dial-Up Connection 476
   Fiber 477
   Satellite 478
```

```
ISDN 479
       ISDN Hardware 479
       Setting Up an ISDN Connection 479
   Line of Sight Wireless 480
Network Types 480
   LAN 480
   WAN 481
   MAN 481
   PAN 481
Network Architecture Devices 481
   Hub 481
   Switch 482
   Router 483
   Wireless Access Point 483
   Bridge 484
   Modem 484
   Firewall 484
   Patch Panel 484
   Repeaters/Extenders 485
   Power Over Ethernet 487
Using Networking Tools 487
   Cutting Tool 487
   Cable Stripper 488
   Crimper 488
   Punchdown Tool 489
   Multimeter 489
   Tone Generator and Probe 489
   Cable Tester 490
   Loopback Plug 491
   Wi-Fi Analyzer 491
Exam Preparation Tasks 492
Review All the Key Topics 492
Complete the Tables and Lists from Memory 492
```

Define Key Terms 492

```
Complete Hands-On Labs 493
   Lab 11-1: Exploring Wired and Wireless Network Hardware 493
   Lab 11-2: Exploring TCP/IP and Wi-Fi Configuration 493
Answer Review Ouestions 494
Answers and Explanations for Hands-On Labs 501
   Lab 11-1: Exploring Wired and Wireless Network Hardware 501
   Lab 11-2: Exploring TCP/IP and Wi-Fi Configuration 501
Answers and Explanations to Review Questions 502
Mobile Devices 507
Foundation Topics 508
Install and Configure Laptop Hardware and Components 508
   ExpressCard 508
   SODIMM Memory 510
   Flash Memory 511
   Ports and Adapters 512
Replace Laptop Components 514
   Battery 518
   Keyboard 520
   Storage (HDD) and Optical Drives 521
   Memory 524
   Smart Card Reader 526
   Wireless Card 527
   Screen 529
   DC Jack 531
   Touchpad 532
   Plastics/Frames 533
   Speaker 535
   System Board 535
   CPU and Heat Sink 537
Laptop Display Components 540
   LCD 540
       Fluorescent versus LED Backlighting 540
       IPS versus TN Panels 541
   OLED 541
```

```
Wi-Fi Antenna Connector/Placement 541
   Webcam 542
   Microphone 542
   Inverter 543
   Digitizer 543
Using Laptop Features 543
   Special Function Keys 544
   Docking Station 546
   Laptop and Cable Locks 547
   Rotating/Removable Screens 549
Characteristics of Other Mobile Devices 550
   Tablets 550
   Smartphones 550
   Wearable Technology Devices 551
   Phablets 551
   E-Readers 551
   Smart Camera 551
   GPS 552
Accessories and Ports Used by Other Mobile Devices 552
   NFC 552
   Proprietary Vendor-Specific Ports (Communication/Power) 552
   Lightning for Apple iOS 553
   MicroUSB/MiniUSB for Android, Windows 553
   Bluetooth 553
   IR 554
   Hotspot/Tethering 554
   Headsets 554
   Speakers 554
   Game Pads 554
   Tablet/Smartphone Docking Stations 555
   Extra Battery Packs/Battery Chargers 555
   Protective Covers/Waterproofing 555
   Credit Card Readers 556
   Memory/MicroSD 556
```

Exam Preparation Tasks 557 Review All the Key Topics 557 Memory Table 557 Define Key Terms 557 Complete Hands-On Labs 558 Lab 12-1: Laptop Features and Upgrade Options 558 Lab 12-2: Mobile Device Features 559 Answer Review Ouestions 559 Answers and Explanations to Hands-On Labs 565 Lab 12-1: Laptop Features and Upgrade Options Lab 12-2: Mobile Device Features 565 Answers and Explanations to Review Questions 565 Hardware and Network Troubleshooting 569 Foundation Topics 570 Troubleshooting Motherboard, RAM, CPU, and Power Issues 570 Unexpected Shutdowns 570 System Lockups 570 POST Code Beeps 572 POST Error Messages Blank Screen on Bootup 574 BIOS Time and Settings Resets 575 Attempts to Boot to Incorrect Device 576 Continuous Reboots 577 No Power 577 Power Supply Failure 577 Incorrect Front Panel Wiring Connections to the Motherboard 577 Loose or Missing Power Leads from Power Supply 578 Surge Suppressor or UPS Failure 578 Overheating 578 Overloading 578 Fan Failure 578 Inadequate Airflow Outside the System 579 Inadequate Airflow Inside the System 580 Dirt and Dust 581

Installing/Replacing Case Fans 583

Loud Noise 583

Intermittent Device Failure 584

Fans Spin—No Power to Other Devices 584

Indicator Lights 585

Smoke or Burning Smells 585

Step-by-Step Power Supply Troubleshooting 585

Distended Capacitors 586

Proprietary Crash Screens (BSOD/Pin wheel) 588

Recommended Tools 588

Multimeter 588

Power Supply Tester 592

Loopback Plugs 594

POST Card and POST Hex Codes 594

Troubleshooting Hard Drives and RAID Arrays 596

Read/Write Failure 596

Slow Performance 597

Loud Clicking Noise 599

Failure to Boot 600

Drive Not Recognized 600

OS Not Found 601

RAID Not Found 602

RAID Stops Working 602

Proprietary Crash Screens (BSOD/PinWheel) 603

S.M.A.R.T. Errors 603

When Should You Check SMART Attributes? 604

Recommended Hardware and Software Tools 604

Screwdriver 604

Drive Enclosures 604

Windows-Based Disk Tools 606

Recycle Bin 606

Defragmentation 607

CHKDSK (Error-Checking) 609

Using Hard Disk Diagnostics 611

Using Data Recovery Software 612

Troubleshooting Video, Projector, and Display Issues 613 VGA Mode 613 No Image on Screen 614 Laptop/Tablet/Convertible 2-1 614 Desktop Computer 614 Projector 614 Overheat Shutdown 615 Dead Pixels 615 Artifacts 615 Incorrect Color Patterns 616 Dim Image 617 Flickering Image 617 Distorted Image 617 Distorted Geometry 618 Burn-In 619 LCD Displays 619 Plasma Displays 620 Oversized Images and Icons 620 Network Troubleshooting 622 No Connectivity 622 APIPA/Link-Local Address 623 Limited Connectivity/Local Connectivity 623 Local Connectivity 624 Intermittent Connectivity 625 IP Conflict 625 Slow Transfer Speeds 625 Low RF Signal 626 SSID Not Found 626 Quick Reference to Network Hardware Tools 627 Overview of Network Command-Line Tools 627 PING 628 IPCONFIG 629 IFCONFIG 630

TRACERT 631 NETSTAT 631 NBTSTAT 631

NET 632

NETDOM 632

NSLOOKUP 633

Mobile Device Troubleshooting 633

No Display 634

Dim Display 634

Flickering Display 634

Sticking Keys 635

Intermittent Wireless 635

Battery Not Charging 636

Ghost Cursor/Pointer Drift 636

No Power 637

Num Lock Indicator Lights 638

No Wireless Connectivity 638

No Bluetooth Connectivity 638

Cannot Display to External Monitor 639

Touchscreen Non-Responsive 639

Apps Not Loading 639

Slow Performance 640

Unable to Decrypt Email 640

Extremely Short Battery Life 640

Overheating 641

Frozen System 641

No Sound from Speakers 641

GPS Not Functioning 641

Swollen Battery 642

Mobile Device Disassembly Process 642

Document and Label Cable and Screw Locations 642

Organize Parts 643

Refer to Manufacturer Resources 643

Use Appropriate Hand Tools 644

```
Printer Troubleshooting 645
    Streaks 645
        Laser Printer 645
        Inkjet Printer 645
        Thermal Printers 646
        Impact Printers 646
    Faded Prints 646
        Laser Printers 646
        Inkjet Printers 646
        Thermal Printers 647
        Impact Printers 647
    Ghost Images 647
    Toner Not Fused to the Paper 647
    Creased Paper 647
    Paper Not Feeding 647
    Paper Jam 648
        Paper Path Issues 648
        Paper Loading, Paper Type, and Media Thickness Issues 648
        Media Caught Inside the Printer 648
    No Connectivity 649
    Garbled Characters on Paper 649
    Vertical Lines on Page 649
    Backed-Up Print Queue 650
        Releasing a Print Queue 650
        Clearing Select Print Jobs or All Print Jobs in a Queue 650
    Low-Memory Errors 651
    Access Denied 653
    Printer Will Not Print 653
    Color Prints in Wrong Print Color 653
    Unable to Install Printer 654
    Error Codes 655
    Printing Blank Pages 657
    No Image on Printer Display 657
    Using Printer Troubleshooting Tools 657
```

Exam Preparation Tasks 658

Review All the Key Topics 658

Complete the Tables and Lists from Memory 658

Define Key Terms 659

Complete Hands-on Labs 659

Lab 13-1: Beep Codes, Fans, Multimeter, and Hard Disk Testing 659

Lab 13-2: Network, Mobile Device, and Printer Troubleshooting 660

Answer Review Questions 660

Answers and Explanations to Hands-On Labs 667

Lab 13-1: Beep Codes, Fans, Multimeter, and Hard Disk Testing 667

Lab 13-2: Network, Mobile Device, and Printer Troubleshooting 668

Answers and Explanations to Review Questions 668

#### Chapter 14 Windows Operating Systems Features and Installation 673

Foundation Topics 674

Differences Between Windows Versions 674

Windows Vista, Windows 7, and Windows 8/8.1 Features Compared 675

Windows Desktop (Aero, Aero Glass, Sidebar, Gadgets, Start Screen, Start Menu) 677

Control Panel Views 679

Shadow Copy 680

Compatibility Mode 681

Starting Program Compatibility Wizard in Windows 8/8.1 681

Starting Program Compatibility Wizard in Windows 7 682

Using Program Compatibility Wizard in Windows 7/8/8.1 682

Program Compatibility Wizard in Windows Vista 683

Virtual XP Mode 685

Administrative Tools 685

Modern UI 686

Side-by-Side Apps 687

Pinning Programs to the Taskbar 688

OneDrive Cloud Storage 688

Windows Store 690

```
Multi-monitor Task Bars 690
    Charms 690
    Live Sign In 692
    Action Center 692
    File Structure and Paths 693
        Libraries 694
        32-Bit Versus 64-Bit File Structure and Paths 694
    Windows Upgrade Paths 694
Boot Methods 698
Installation Types 699
        Upgrade Installation
        Clean Install 700
        Multiboot Installation 701
        Repair Installation 702
        Unattended Installation 704
        Remote Network Installation
        Image Deployment 705
Partitioning Methods 707
    Partitioning Overview 708
        MBR Versus GPT Partition Types 709
        Disk Preparation Using MBR 709
        Partitioning Using GPT 710
        Dynamic and Basic Disks 710
        Creating Partitions During Windows Vista/7/8/8.1/10 Installation 710
Windows File Systems 712
    FAT32 713
        exFAT (FAT64) 713
        NTFS 714
        Converting a Drive's File System with CONVERT.EXT 716
        Quick Formatting versus Full Formatting 717
Configuring Windows During/After Installation 717
    Loading Alternative Drivers 717
    Workgroup vs Domain Setup 717
    Time/Date/Language/Region Settings 718
```

Installing Drivers, Software, Updates 718

Using Windows Update and Microsoft Update 718

Installing Service Packs Manually 720

Using the Factory Recovery Partition 723

Refresh and Reset (Windows 8/8.1/10) 723

Characteristics of a Properly Formatted Boot Drive 725

Exam Preparation Tasks 725

Review All the Key Topics 725

Define Key Terms 726

Complete the Tables and Lists from Memory 726

Complete Hands-On Lab 726

Lab 14-1: Using Windows Features 726

Answer Review Questions 727

Answers and Explanations to Hands-On Labs 731

Using Windows Features 731

Answers and Explanations to Review Questions 731

### Chapter 15 Managing Microsoft Windows 735

Foundation Topics 736

Command-Line Tools 736

Commands Available with Standard Privileges vs. Administrative Privileges 737

Starting a Command Prompt Session with CMD.EXE 737

Using Wildcards to Specify a Range of Files 739

TASKKILL 740

BOOTREC 740

SHUTDOWN 741

TASKLIST 743

MKDIR, CHDIR, and RMDIR (MD, CD, and RD) 744

DEL 745

FORMAT 745

Using FORMAT with USB Flash and Removable-Media Drives 746
Formatting Drives with Windows Explorer and File Explorer 746
Using FORMAT from the Command Prompt 747

COPY 748

XCOPY 748

ROBOCOPY 749

Diskpart 751

SFC 752

CHKDSK 753

GPUPDATE 753

GPRESULT 754

DIR 754

**EXIT** 755

HELP 755

EXPAND 755

Command /? 755

Microsoft Administrative Tools 756

Computer Management (MMC) 756

Using Device Manager 757

Performance Monitor 763

Services (Services.msc) 764

Task Scheduler 766

Create a Task in Windows 766

Print Management 768

Component Services 769

Data Sources (ODBC) 769

Local Security Policy 769

Windows Memory Diagnostics 769

Task Manager 770

MSCONFIG 773

Disk Management 775

Drive Status 775

Initializing a Disk 777

Creating a New Simple Volume 777

Extending Partitions 778

Shrink Partitions 778

Splitting Partitions 779

```
Mounting a Drive 779
    Assigning/Changing Drive Letters 780
    Adding Arrays 781
Storage Spaces 783
Windows Upgrade Tools 785
    Windows Easy Transfer (WET) 786
    User State Migration Tool (USMT) 787
System Utilities 788
    Using REGEDIT 789
        Making Changes to the Registry by Importing a Text File
        Backing Up the Registry Before Editing
    COMMAND 791
    MSTSC (Remote Desktop Connection) 791
        Compatibility with MSTSC Connections 791
        Configuring Remote Settings on the Host Computer 792
        Starting MSTSC and Connecting to a Remote Computer 792
    NOTEPAD 794
    EXPLORER 794
        Windows Explorer (Windows Vista/7) 794
        File Explorer (Windows 8/8.1/10) 796
        Displaying Drives, Files, and Folders 797
        Libraries (Windows 7/8/8.1/10)
    MSINFO32 (System Information)
    DXDIAG (DirectX Diagnostics) 801
    System Restore 802
        Creating a Restore Point 802
        Restoring Your System to an Earlier Condition 803
        Configuring System Restore Options 803
        What to Try Before Using System Restore 803
    Windows Update 804
Control Panel Utilities 804
    Starting Control Panel 805
    Category and Icon Views 805
```

Shortcuts to Control Panel Functions 809

Display/Display Settings 810

Folder Options 812

System 814

Performance (Virtual Memory) Settings 816

Power Options 818

Hibernate 818

Sleep/Suspend/Standby 818

Power Plans 819

Programs and Features 821

HomeGroup (Windows 7/8/8.1/10) 822

Devices and Printers 822

Sound 823

Troubleshooting 824

Internet Options 824

Exam Preparation Tasks 825

Review All the Key Topics 825

Define Key Terms 826

Complete the Tables and Lists from Memory 826

Complete Hands-On Labs 826

Lab 15-1: Determining System Components 826

Lab 15-2: Checking Power and Display Settings 827

Answer Review Questions 827

Answers and Explanations to Hands-On Labs 833

Lab 15-1: Determining System Components 833

Lab 15-2: Checking Power and Display Settings 833

Answers and Explanations to Review Questions 834

#### Chapter 16 Networking Microsoft Windows 839

Foundation Topics 840

Homegroup vs. Workgroup 840

Workgroup Networking 840

Creating a Workgroup 840

HomeGroup Networking 842

Creating a Homegroup 842

Domain Setup 844

Network Shares 845

Sharing a Folder 845

Joining a Homegroup and Custom File Sharing 846

Mapped Drive Letters 847

Administrative Shares 849

Printer Sharing versus Network Printer Mapping 849

Establish Networking Connections 850

VPN Connections 851

Dial-Up Connections 852

Wireless Connections 854

Wired Connections 854

WWAN (Cellular) Connections 855

Proxy Settings 855

Remote Desktop Connection and Remote Assistance 856

Home vs. Work vs. Public Network Settings 858

Windows 7 Network Locations 859

Windows 8/8.1 Network Locations 860

Firewall Settings 862

Enabling/Disabling Windows Firewall 864

Exceptions 864

Configuration 865

Configuring an Alternative IP Address in Windows 866

Network Card Properties 868

QoS (Quality of Service) 869

Half Duplex/Full Duplex/Auto 869

Speed 869

Wake-on-LAN 870

BIOS (on-board NIC) 872

Exam Preparation Tasks 872

Review All the Key Topics 872

Define Key Terms 873

Complete Hands-On Lab 873

Lab 16-1: Windows Networking Tasks 873

Answer Review Questions 873

Answers and Explanations to Hands-On Labs 877

Lab 16-1: Windows Networking Tasks 877

Answers and Explanations to Review Questions 877

#### Chapter 17 Operational Procedures 881

Foundation Topics 882

Using Appropriate Safety Procedures 882

Equipment Grounding 882

Component Handling and Storage 884

Antistatic Bags 886

ESD Straps 886

ESD Mats 888

Self-Grounding 888

Toxic Waste Handling 889

Recycling Batteries 890

Toner 890

CRT Displays 891

Personal Safety 891

Disconnect Power First 891

Remove Fewelry 891

Lifting Techniques 892

Weight Limitations 892

Electrical Fire Safety 892

Cable Management 893

Safety Goggles 893

Air Filter Mask 893

Compliance with Local Government Regulations 894

Applying Environmental Controls 894

Material Safety Data Sheet (MSDS) 894

Temperature, Humidity, and Air 896

Power Surges, Brownouts, and Blackouts 896

Power Surges and Surge Suppressors 897

Blackouts, Brownouts, and Battery Backup Units 897

Addressing Prohibited Content or Activity 899
Incident Response 899
First Response 899

Documentation 900

Chain of Custody 900

Licensing/DRM/EULA 900

DRM 901

**EULA 901** 

Understanding Open Source and Commercial Licenses 901

Personal versus Enterprise Licenses 903

Personally Identifiable Information 903

Following Corporate End-User Policies and Security Best Practices 905

Communication Methods and Professionalism 906

Use Proper Language 906

Maintain a Positive Attitude/Project Confidence 906

Actively Listen to the Customer 906

Be Culturally Sensitive 907

Be Punctual 907

Avoid Distractions 907

Dealing with Difficult Customers or Situations 907

Setting and Meeting Expectations/Timeline and Communicating with the Customer 908

Dealing Appropriately with Customers' Confidential and Private Materials 908

Exam Preparation Tasks 909

Review All the Key Topics 909

Complete the Tables and Lists from Memory 909

Define Key Terms 909

Complete Hands-On Labs 910

Lab 17-1: Safety and Environmental Policies and Procedures 910

Lab 17-2: Prohibited Content, Licensing, Removing Personally Identifiable Content, and Professional Behavior 911

Answer Review Questions 912

Answers and Explanations to Hands-On Labs 916

Lab 17-1: Safety and Environmental Policies and Procedures 916

Lab 17-2: Prohibited Content, Licensing, Removing Personally Identifiable Content, and Professional Behavior 917

Answers and Explanations to Review Questions 917

#### Chapter 18 OS X and Linux 921

Foundation Topics 922

Best Practices 922

Scheduled Backups 922

Scheduled Disk Maintenance 923

System Updates/App Store 924

Patch Management 925

Driver/Firmware Updates 926

Antivirus/Antimalware Updates 926

Tools 926

Backup/Time Machine 926

Configuring Time Machine 926

Using Disk Utility in OS X 928

Configuring a Backup App in Linux 929

Restore/Snapshot 930

Image Recovery 931

Disk Maintenance Utilities 931

Shell/Terminal 932

Screen Sharing 933

Force Quit 934

Force Quit in OS X 934

Force Quit in OS X or Linux Terminal 935

Features 936

Multiple Desktops/Mission Control 936

Spotlight 936

iCloud 937

Keychain 938

Gestures 938

```
Finder 938
   Remote Disc 939
   Dock 939
   Boot Camp 940
Basic Linux Commands 940
   ls 941
   grep 941
   cd 942
   shutdown 942
   pwd vs. passwd 943
   mv 943
   cp 943
   rm 943
   chmod 944
   chown 944
   iwconfig/ifconfig 945
   ps 945
   su/sudo 946
   apt-get 946
   vi 946
   dd 946
Exam Preparation Tasks 947
Review All the Key Topics 947
Complete the Tables and Lists from Memory 947
Define Key Terms 947
Complete Hands-On Lab 947
   Lab 18-1: OS X and Linux Commands 948
Answer Review Questions 948
Answers and Explanations to Hands-On Lab 952
   Lab 18-1: OS X and Linux Commands 952
Answers and Explanations to Review Questions 952
```

#### Chapter 19 Virtualization, Cloud Computing, and Network Services 957

Foundation Topics 958

Client-Side Virtualization Overview 958

Host/Guest Virtualization 959

Hypervisor 961

Purpose of Virtual Machines 961

Resource Requirements 963

Emulator Requirements 963

Checking for BIOS/UEFI and Processor Support for Virtualization 964

Security Requirements 965

Network Requirements 965

Identify Basic Cloud Concepts 966

SaaS 966

PaaS 967

IaaS 968

Public vs. Private vs. Hybrid vs. Community 968

Rapid Elasticity 969

On-Demand 969

Resource Pooling 969

Measured Service 969

Properties and Purposes of Network Services—Server Roles 969

Web Server 969

File Server 970

Print Server 970

DHCP Server 970

DNS Server 970

Proxy Server 970

Mail Server 971

Authentication Server 971

Internet Appliances 971

UTM 971

IDS 972

IPS 972

Legacy and Embedded Systems 972 Exam Preparation Tasks 973 Review All the Key Topics 973 Define Key Terms 974 Complete Hands-On Lab Lab 19-1: Checking for Virtualization Support 974 Answer Review Ouestions 974 Answers and Explanations to Hands-On Labs 978 Lab 19-1: Checking for Virtualization Support 978 Answers and Explanations to Review Questions 978 Mobile Operating Systems and Devices 981 Foundation Topics 982 Android vs iOS vs Windows Features 982 Open-Source vs. Closed-Source/Vendor-Specific 982 Open-Source: Android 982 Closed-Source: iOS and Windows 10 Mobile 985 App Source (Apple Store, Google Play Store, and Windows Store) 987 Screen Orientation and Calibration (Accelerometer/Gyroscope) 987 GPS and Geotracking 992 Wi-Fi Calling 993 Launcher/GUI 993 Rearranging Tiles in iOS, Android, or Windows 10 Mobile 993 Creating a Folder in iOS 994 Creating a Folder in Android 994 Virtual Assistant 995 SDK/APK 996 997 Emergency Notification Mobile Payment Service Mobile Device Connectivity 997 Wireless / Cellular Data Network 998 Tethering 998 Hotspot 999

Airplane Mode 1001

Chapter 20

Bluetooth 1002

Steps to Configure a Bluetooth Headset on an Android-Based Device 1003

Steps to Configure a Bluetooth Headset on an iOS-Based Device 1005

Email Configuration 1006

Corporate and ISP Email Configuration 1006

Connecting to IMAP or Exchange Servers 1007

Integrated Commercial Provider Email Configuration 1008

PRI Updates/PRL Updates/Baseband Updates 1008

Radio Firmware 1009

IMEI vs IMSI 1009

VPN 1010

Data Synchronization 1010

Synchronization Methods 101

Cloud-Based Synchronization 1011

Desktop-Based Synchronization 1012

Email Synchronization 1012

Software Requirements for Synchronization Software 1012

Connection Types for Synchronization Software 1012

Exam Preparation Tasks 1013

Review All the Key Topics 1013

Define Key Terms 1013

Complete Hands-On Labs 1013

Lab 20-1: Updating Mobile Devices and Enabling Personal Assistants 1014

Lab 20-2: Tethering, Hot Spots, and Synchronization 1014

Answer Review Questions 1014

Answers and Explanations to Hands-On Labs 1017

Lab 20-1: Updating Mobile Devices and Enabling Personal Assistants 1017

Lab 20-2: Tethering, Hot Spots, and Synchronization 1017

Answers and Explanations to Review Questions 1018

#### Chapter 21 Security 1021

Foundation Topics 1022

Common Security Threats and Vulnerabilities 1022

Malware 1023

Spyware 1023

Viruses 1024

Worms 1024

Trojan Horse 1024

Rootkits 1024

Ransomware 1024

Phishing 1024

Spear Phishing 1025

Spoofing 1026

Social Engineering 1026

Shoulder Surfing 1026

Zero-Day Attack 1026

Zombie/Botnet 1026

Brute Forcing 1027

Dictionary Attacks 1027

Non-Compliant Systems 1027

Violations of Security Best Practices 1027

Tailgating 1028

Man-in-the-Middle 1028

Common Prevention Methods 1028

Physical Security 1029

Lock doors 1029

Mantrap 1029

Cable Locks 1030

Securing Physical documents/Passwords/Shredding 1030

Biometrics 1030

ID Badges 1030

RFID Badge 1031

Key Fobs 1031

Smart Card 1031

Tokens 1032

Privacy Filters 1032

Entry Control Roster 1032

Digital Security 1032

Antivirus/Anti-malware 1032

Firewalls 1033

User Authentication/Strong Passwords 1034

Multifactor Authentication 1034

Directory Permissions 1035

VPN 1035

DLP 1036

Disabling Ports 1036

Access Control Lists 1036

Smart Card 1036

E-mail Filtering 1036

Trusted/Untrusted Software Sources 1036

User Education/AUP (Acceptable Use Policy) 1037

Principle of Least Permission 1038

Windows Basic Security Settings 1038

Users and Groups 1039

NTFS vs Share Permissions 1040

Moving and Copying Folders and Files 1040

File Attributes 1040

Shared Files and Folders 1041

Administrative Shares vs Local Shares 1041

Permission Inheritance and Propagation 1041

System Files and Folders 1042

User Authentication 1042

BitLocker and BitLocker to Go 1042

EFS 1043

Best Security Practices for Workstations 1044

Password Best Practices 1045

Setting Strong Passwords 1045

Password Expiration 1045

Changing Default User Names/Passwords 1045

Screensaver Required Password 1045

BIOS/UEFI Passwords 1046

Requiring Passwords 1046

Account Management 1047

Restricting User Permissions 1047

Login Time Restrictions 1047

Disabling Guest Account 1047

Failed Attempts Lockout 1048

Timeout/Screen Lock 1048

Disabling Autorun 1048

Using Data Encryption 1049

Patch/Update Management 1049

Securing Mobile Devices 1049

Screen Locks 1050

Locator Applications 1051

Remote Wipes 1051

Remote Backup Applications 1052

Failed Login Attempts Restrictions 1052

Antivirus/Anti-malware 1053

Patching/OS Updates 1053

Biometric Authentication 1054

Full Device Encryption 1054

Multifactor Authentication 1054

Authenticator Applications 1054

Trusted Sources vs. Untrusted Sources 1055

Firewalls 1055

Policies and Procedures 1055

BYOD versus Corporate Owned Devices 1055

Profile Security Requirements 1056

Data Destruction and Disposal Methods 1056

Physical Destruction Methods 1057

Shredder 1057

Drill / Hammer 1057

Electromagnetic (Degaussing) 1057

Incineration 1057

Certificate of Destruction 1057

Recycling or Repurposing Best Practices 1057

Low-Level Format vs. Standard Format 1058

Overwrite 1058

Drive Wipe 1058

SOHO Network Security 1058

Wireless-Specific Security 1059

Changing Default SSID 1059

Setting Encryption 1060

Disabling SSID Broadcast 1061

Antenna and Access Point Placement 1062

Radio Power Levels 1062

Wi-Fi Protected Setup (WPS) 1063

Change Default Usernames and Passwords 1063

Enable MAC Filtering 1064

Assign Static IP Addresses 1064

Firewall Settings 1064

Port Forwarding/Mapping 1065

Disabling Ports 1065

Content Filtering / Parental Controls 1065

Update Firmware 1065

Physical Security 1066

Exam Preparation Tasks 1066

Review All the Key Topics 1066

Complete the Tables and Lists from Memory 1067

Define Key Terms 1067

Complete Hands-On Labs 1068

Lab 21-1: Physical, Operating System, Email, and Password Security 1068

Lab 21-2: Protecting Against Autorun, Wiping Disks, and Securing a SOHO Network 1068

Answer Review Questions 1069

Answers and Explanations to Hands-On Labs 1072

Lab 21-1: Physical, Operating System, Email, and Password Security 1072

Lab 21-2: Protecting Against Autorun, Wiping Disks, and Securing a SOHO Network 1072

Answers and Explanations to Review Questions 1073

#### Chapter 22 Troubleshooting Desktop and Mobile Operating Systems 1077

Foundation Topics 1078

Troubleshooting Common Symptoms 1078

Proprietary Crash Screens 1078

Troubleshooting Windows STOP Errors (BSOD) 1078

Causes of BSOD Errors 1079

Researching Causes and Solutions 1080

OS X Pin Wheel 1081

Failure to Boot 1082

Windows Boot Errors 1082

Can't Boot Linux 1085

Can't Boot OS X 1088

Improper Shutdown (Windows) 1089

Spontaneous Shutdown/Restart 1089

Windows STOP (BSOD) Error Automatic Restart 1089

OS X Kernel Panic Automatic Restart 1090

Device Fails to Start/Detected (Windows) 1091

Missing DLL Message (Windows) 1092

Services Fail to Start 1092

Windows 1092

Linux 1093

OS X 1093

Compatibility Error (Windows) 1093

Slow System Performance 1094

Windows 1094

Linux 1094

OS X 1095

Boots to Safe Mode (Windows) 1096 File Fails to Open 1096 Missing GRUB/LILO (Linux) 1096 Kernel Panic (OS X/Linux) 1097 Multiple Monitor Misalignment/Orientation 1098 Windows 1098 OS X 1101 Linux 1102 Missing Boot Configuration Data 1104 Missing Operating System 1104 Missing Graphical Interface 1104 GUI Fails to Load (Windows) 1104 Tools for Troubleshooting Software 1105 BIOS/UEFI 1105 SFC (Windows) 1105 Logs 1105 System Recovery Options (Windows) 1107 Repair Discs 1108 Pre-installation Environments 1109 MSCONFIG (Windows) 1110 DEFRAG 1110 REGSVR32 (Windows) 1110 REGEDIT (Windows) 1111 Safe Mode (Windows) 1111 Command Prompt (Windows) 1116 Uninstall/Reinstall/Repair 1116 Troubleshoot Mobile OS and Application Issues 1116 System Lockout 1117 Soft Reset 1118 Hard Reset 1118 Adjust Configurations/Settings 1119 Mobile Devices and Application Security Issues 1121 Signal Drop/Weak Signal 1121

Power Drain 1121

```
Slow Data Speeds 1121
   Unintended Wi-Fi Connection 1122
    Unintended Bluetooth Pairing 1122
   Leaked Personal Files/Data 1122
    Data Transmission Overlimit 1123
    Unauthorized Account Access 1123
   Unauthorized Root Access 1123
    Unauthorized Location Tracking 1123
    Unauthorized Camera/Microphone Activation 1124
   High Resource Utilization 1124
   Tools 1125
       Anti-Malware 1125
       App Scanner 1125
       Factory Reset/Clean Install 1125
        Uninstall/Reinstall Apps 1126
        Wi-Fi Analyzer 1128
       Force Stop 1128
       Cell Tower Analyzer 1129
        Backup/Restore 1129
       Apple Configurator 1130
        Google Sync 1131
Troubleshooting PC Security Issues 1131
    Common Symptoms of Malware Infections 1131
   Tools 1133
    Best Practice Procedure for Malware Removal 1135
Exam Preparation Tasks 1136
Review All the Key Topics 1136
Complete the Tables and Lists from Memory 1136
Define Key Terms 1136
Complete Hands-On Lab 1137
   Lab 22-1: Troubleshooting Windows, OS X, Linux, iOS, and
     Android 1137
Answer Review Questions 1138
```

Answers and Explanations to Hands-On Lab 1144

Lab 22-1: Troubleshooting Windows, OS X, Linux, iOS, and Android 1144

Answers and Explanations to Review Questions 1145

Glossary 1151

Index 1220

**Online-only Elements:** 

Appendix A CompTIA A+ Objectives

**Appendix B Memory Tables** 

**Appendix C** Answers to Memory Tables

#### **About the Author**

Mark Edward Soper has been working with PCs since the days of the IBM PC/XT and AT as a salesperson, technology advisor, consultant, experimenter, and technology writer and content creator. Since 1992, he has taught thousands of students across the country how to repair, manage, and troubleshoot the hardware, software, operating systems, and firmware inside their PCs. He has created many versions of his experimental computer known as "FrankenPC" for this and previous books. Mark earned his CompTIA A+ Certification in 1999 and has written five other A+ Certification books covering previous versions of the A+ Certification exams for Pearson imprints. Mark is also the creator of *Building and Repairing PCs* (Que Video).

Mark has contributed to many editions of *Upgrading and Repairing PCs*, working on the 11th through 18th and 20th through 22nd editions; co-authored *Upgrading and Repairing Networks*, Fifth Edition; and has written two books about digital photography, *Easy Digital Cameras* and *The Shot Doctor: The Amateur's Guide to Taking Great Digital Photos*.

In addition, Mark has written Easy Windows 10, Easy Windows 8.1, Easy Windows 8, Easy Microsoft Windows 7, and Sams Teach Yourself Microsoft Windows 7 in 10 Minutes. He also wrote two books about Windows Vista: Maximum PC Microsoft Windows Vista Exposed and Unleashing Microsoft Windows Vista Media Center.

Mark has also contributed to Que's Special Edition *Using* series on Windows Me, Windows XP, and Windows Vista and to Que's *Windows 7 In Depth*. Mark has also created a number of hardware tutorial videos available from the OnGadgets&Hardware podcast channel at www.quepublishing.com.

Mark has also written many blog entries and articles for MaximumPC.com and *Maximum PC* magazine. He currently teaches Microsoft Office for University of Southern Indiana and Ivy Tech Corporate College in Evansville, Indiana, and also has taught A+ Certification and other technology-related subjects at Ivy Tech Community College. See Mark's website at www.markesoper.com for news and information about upcoming projects.

#### **About the Technical Reviewer**

Chris Crayton (MCSE) is an author, technical consultant, and trainer. He has worked as a computer technology and networking instructor, information security director, network administrator, network engineer, and PC specialist. Chris has authored several print and online books on PC repair, CompTIA A+, CompTIA Security+, and Microsoft Windows. He has also served as technical editor and content contributor on numerous technical titles for several of the leading publishing companies. He holds numerous industry certifications, has been recognized with many professional teaching awards, and has served as a state-level SkillsUSA competition judge.

# **Dedication**

For Moses

# **Acknowledgments**

After more than sixteen years as a full-time technology content provider, I realize more than ever how richly I have been blessed by God in my family and in the team of technology experts I get to work with.

Thanks first and foremost to Almighty God, who has given us the ability to create and to receive glimpses of the mysteries of the universe.

Thanks also to my family, PC and Mac users alike, who agree to disagree about the best technology, but work and play well with each other. Thanks especially to Cheryl for her love and patience.

As always, Pearson has put together an outstanding team for this edition, and I especially want to thank Dave Dusthimer for his vision of becoming the leading provider of CompTIA A+ study material. I wish him well in retirement.

A major thank you goes out to Michelle Newcomb, Ellie Bru, Sandra Schroeder, and Mandie Frank for keeping this process rolling along. And a big thank you to Technical Editor Chris Crayton for great suggestions and tips along the way and to Beth Smith for creating thought-provoking questions to test your skills.

Finally, a thank you to Vanessa, Tim, and Gary. We want to see you succeed both in passing your exams and in your IT career. We all wish you the very best.

#### We Want to Hear from You!

As the reader of this book, you are our most important critic and commentator. We value your opinion and want to know what we're doing right, what we could do better, what areas you'd like to see us publish in, and any other words of wisdom you're willing to pass our way.

We welcome your comments. You can email or write to let us know what you did or didn't like about this book—as well as what we can do to make our books better.

Please note that we cannot help you with technical problems related to the topic of this book.

When you write, please be sure to include this book's title and author as well as your name, email address, and phone number. We will carefully review your comments and share them with the author and editors who worked on the book.

Email: feedback@pearsonitcertification.com

Pearson IT Certification ATTN: Reader Feedback 800 East 96th Street

Indianapolis, IN 46240 USA

## **Reader Services**

Register your copy of *CompTIA A+ 220-901 and 220-902 Cert Guide* at www.pear-sonitcertification.com for convenient access to downloads, updates, and corrections as they become available. To start the registration process, go to www.pearsonit-certification.com/register and log in or create an account\*. Enter the product ISBN 9780789756527 and click Submit. When the process is complete, you will find any available bonus content under Registered Products.

\*Be sure to check the box that you would like to hear from us to receive exclusive discounts on future editions of this product.

# CompTIA.



# Becoming a CompTIA Certified IT Professional is Easy

It's also the best way to reach greater professional opportunities and rewards.

# Why Get CompTIA Certified?

#### **Growing Demand**

Labor estimates predict some technology fields will experience growth of over 20% by the year 2020.\* CompTIA certification qualifies the skills required to join this workforce.

#### **Higher Salaries**

IT professionals with certifications on their resume command better jobs, earn higher salaries and have more doors open to new multi-industry opportunities.

#### **Verified Strengths**

91% of hiring managers indicate CompTIA certifications are valuable in validating IT expertise, making certification the best way to demonstrate your competency and knowledge to employers.\*\*

#### Universal Skills

CompTIA certifications are vendor neutral-which means that certified professionals can proficiently work with an extensive variety of hardware and software found in most organizations.



# Certify



#### Learn more about what the exam covers by reviewing the following:

- Exam objectives for key study points.
- Sample questions for a general overview of what to expect on the exam and examples of question format.
- · Visit online forums, like LinkedIn, to see what other IT professionals say about CompTIA exams.

#### Purchase a voucher at a Pearson VUE testing center or at CompTlAstore.com.

- · Register for your exam at a Pearson VUE testing center:
- Visit pearsonvue.com/CompTIA to find the closest testing center to you.
- Schedule the exam online. You will be required to enter your voucher number or provide payment information at registration.
- Take your certification exam.

#### Congratulations on your CompTIA certification!

- · Make sure to add your certification to your resume.
- · Check out the CompTIA Certification Roadmap to plan your next career move.

# Learn more: Certification.CompTIA.org/aplus

<sup>\*</sup> Source: CompTIA 9th Annual Information Security Trends study: 500 U.S. IT and Business Executives Responsible for Set
\*\* Source: CompTIA Employer Perceptions of IT Training and Certification

#### Introduction

CompTIA A+ Certification is widely recognized as the first certification you should receive in an information technology (IT) career. Whether you are planning to specialize in PC or mobile device hardware, operating systems management, security or network management, the CompTIA A+ Certification exams measure the baseline skills you need to master to begin your journey toward greater responsibilities and achievements in IT.

CompTIA A+ Certification is designed to be a "vendor-neutral" exam that measures your knowledge of industry-standard technology.

#### **Goals and Methods**

The number one goal of this book is a simple one: to help you pass the 2016 version of the CompTIA A+ Certification exams 220-901 and 220-902.

Because CompTIA A+ Certification exams now stress problem-solving abilities and reasoning more than memorization of terms and facts, our goal is to help you master and understand the required objectives for each exam.

To aid you in mastering and understanding the A+ Certification objectives, this book uses the following methods:

- The beginning of each chapter defines the topics to be covered in the chapter; it also lists the corresponding CompTIA A+ objective numbers.
- The body of the chapter explains the topics from a hands-on and a theory-based standpoint. This includes in-depth descriptions, tables, and figures that are geared to build your knowledge so that you can pass the exam. The chapters are broken down into several topics each.
- The key topics indicate important figures, tables, and lists of information that you should know for the exam. They are interspersed throughout the chapter and are listed in table format at the end of the chapter.
- You can find memory tables online in Appendix B, "Memory Tables" and Appendix C "Answers to Memory Tables." Use them to help memorize important information.
- Key terms without definitions are listed at the end of each chapter. Write down the definition of each term and check your work against the key terms in the glossary.

#### What's New?

You'll find plenty that's new and improved in this edition, including:

- Reorganized text to minimize duplication of coverage between objectives
- New coverage of Linux and OS X features and troubleshooting
- New coverage of MacBook features such as Thunderbolt 2
- Updated processor coverage
- Updated BIOS dialogs, including more UEFI BIOS examples
- USB 3.1 and USB-Type C
- mSATA and M.2 SSDs
- Improved photos and illustrations
- Enhanced laptop teardown and subassembly replacement procedures
- Updated memory coverage (DDR4 DIMMs and UniDIMMs)
- Updated coverage of mobile devices including teardown tips
- Enhanced coverage of desktop and laptop upgrades, including Thunderbolt and the miniPCIe card
- Updated coverage of docking stations and video cable adapters
- Updated power supply and cooling system information
- Improved coverage of network hardware and cabling
- Enhanced coverage of device troubleshooting, teardown, and upgrades
- New coverage of dealing with prohibited content/activity
- Enhanced coverage of Windows features
- Enhanced discussion of Windows upgrade paths and methods
- New Windows 8/8.1/10 features
- Enhanced coverage of ESD protection issues
- Enhanced coverage of Windows OS troubleshooting
- Enhanced Control Panel discussion
- Enhanced coverage of iOS and Android devices

- Enhanced coverage of security issues (physical, digital, wireless network, wired network, workgroup and homegroup folders)
- New coverage of network and cloud computing concepts
- Enhanced coverage of security issues
- New coverage of Linux and OS X OS troubleshooting

For a number of years, the CompTIA A+ Certification objectives were divided into a hardware exam and an operating systems exam. Starting with the 2006 exam, the exams were restructured so that knowledge of hardware and operating systems were needed for both exams. The 2012 exams were restructured again, and further restructuring has taken place for the 2016 exams. Exam 220-901 covers hardware, networking, mobile devices, and hardware and network troubleshooting. Exam 220-902 covers Windows operating systems; OS X, Linux, virtualization, cloud and network services; mobile operating systems; security; software troubleshooting for Windows, OS X, Linux, and mobile devices; and operational procedures.

For more information about how the A+ certification can help your career, or to download the latest official objectives, access CompTIA's A+ web page at https://certification.comptia.org/certifications/a.

In this book, we cover the major objectives but combine some of them when necessary to make a topic easier to understand. To make sure you can relate the book's contents to the CompTIA A+ Certification objectives, each chapter contains cross-references to the appropriate objectives as needed, and we provide a master cross-reference list later in this introduction.

## Who Should Read This Book?

The CompTIA A+ exams measure the necessary competencies for an entry-level IT professional with the equivalent knowledge of 6 to 12 months of hands-on experience in the lab or field. This book is written for people who have that amount of experience working with desktop PCs, laptops, and mobile devices. Average readers will have attempted in the past to replace a hardware component within a PC or mobile device; they should also understand how to navigate through Windows, access the Internet, and have (or be willing to learn) a basic knowledge of OS X and Linux features.

Readers will range from people who are attempting to attain a position in the IT field to people who want to keep their skills sharp or perhaps retain their job due to a company policy that mandates that they take the new exams.

This book is also aimed at the reader who wants to acquire additional certifications beyond the A+ certification (Network+, Security+, and so on). The book is designed in such a way to offer easy transition to future certification studies.

# **Strategies for Exam Preparation**

Strategies for exam preparation will vary depending on your existing skills, knowledge, and equipment available. Of course, the ideal exam preparation would consist of building a PC from scratch and installing and configuring the operating systems covered.

Chapter 1 contains lists of the tools, software, and operating systems recommended by CompTIA for exam study and preparation and how to track down the best deals. In Chapter 19, in the sidebar "Preparing for the A+ Certification Exam with Virtual Machines," we provide information on how to use popular virtualization programs and operating system trial versions to run Windows and Linux on your existing system. To run OS X as a VM, see http://techsviewer.com/how-to-install-mac-os-x-el-capitan-on-vmware-on-pc/.

This hands-on approach will really help to reinforce the ideas and concepts expressed in the book. However, not everyone has access to this equipment, so the next best step you can take is to read through the chapters in this book, jotting notes down with key concepts or configurations on a separate notepad. Each chapter contains a quiz that you can use to test your knowledge of the chapter's topics. It's located near the end of the chapter.

After you have read through the book, have a look at the current exam objectives for the CompTIA A+ Certification Exams listed at https://certification.comptia.org/certifications/a. If there are any areas shown in the certification exam outline that you would still like to study, find those sections in the book and review them.

When you feel confident in your skills, attempt the practice exam included on the companion website with this book. As you work through the practice exam, note the areas where you lack confidence and review those concepts or configurations in the book. After you have reviewed the areas, work through the practice exam a second time and rate your skills. Keep in mind that the more you work through the practice exam, the more familiar the questions will become.

After you have worked through the practice exam a second time and feel confident with your skills, schedule the real CompTIA A+ 220-901 and 220-902 exams through Pearson Vue (www.vue.com). To prevent the information from evaporating out of your mind, you should typically take the exam within a week of when you consider yourself ready to take the exam.

The CompTIA A+ Certification credential for those passing the certification exams is valid for three years. To renew your certification without retaking the exam, you need to participate in continuing education (CE) activities and pay an annual maintenance fee of \$25.00 (\$75.00 for three years). See https://certification.comptia.org/continuing-education/how-to-renew/ce-program-fees for fee details. To learn more about the certification renewal policy, see https://certification.comptia.org/continuing-education.

Table I-1 CompTIA A+ Exam Topics

Chapter	Exam Topics	CompTIA A+ Exam Objectives Covered
1	Computer/Device Anatomy 101	220-901 Objectives 1.1, 1.2, 1.3, 1.5, 1.6, 1.7, 1.8, 1.10, 1.11
	Essential tools, equipment, and software for the technician	
	CompTIA six-step troubleshooting theory	220-902 5.5
2	Understanding BIOS and UEFI firmware	220-901 Objective 1.1
	Configuration of BIOS and UEFI firmware	
	Updating BIOS and UEFI firmware	
	Using BIOS and UEFI diagnostics	
3	Motherboard form factors	220-901 Objective 1.2
	Expansion slots	
	Components	
	Power, fan and front-panel connectors	
	Bus speeds	
	Reset button	
4	RAM types	220-901 Objective 1.3
	RAM form factors	
	ECC vs Non-ECC	
	RAM configurations	
	RAM compatibility	
5	Expansion card and slot overview	220-901 Objective 1.4
	Installation and configuration of sound, video, network, USB, and other PC expansion cards	220-901 Objective 1.9
	Riser cards	

Chapter	Exam Topics	CompTIA A+ Exam Objectives Covered
6	Optical drive types	220-901 Objective 1.5
	Magnetic hard disk drive	
	Flash drive	
	Solid state drive (SSD)	
	Drive installation	
	Hot-swapping drives	
	RAID types	
	Tape drive capacities	
7	Processor characteristics	220-901 Objective 1.6
	Intel and AMD socket types	
	Heat sinks and cooling	
	Installation	
8	Rear-panel and expansion card ports	220-901 Objective 1.7
	USB	220-901 Objective 1.11
	FireWire	
	SATA and eSATA	
	Thunderbolt	
	Video	
	Audio	
	PS/2	
9	Custom PC configurations	220-901 Objective 1.8
	Power supply selection and installation	220-901 Objective 1.10
	Installing and configuring input, output, and i/o devices	220-901 Objective 1.12
10	Printers and multifunction devices	220-901 Objective 1.12
		220-901 Objective 1.13
		220-901 Objective 1.14
		220-901 Objective 1.15

Chapter	Exam Topics	CompTIA A+ Exam Objectives Covered
11	Networking	220-901 Objective 2.1
	Cables	220-901 Objective 2.2
	Hardware	220-901 Objective 2.3
	Ports	220-901 Objective 2.4
	TCP/IP	220-901 Objective 2.5
	Routers	220-901 Objective 2.6
	Wireless	220-901 Objective 2.7
		220-901 Objective 2.8
		220-901 Objective 2.9
12	Laptop expansion options	220-901 Objective 3.1
	Replace components	220-901 Objective 3.2
	Laptop display components	220-901 Objective 3.3
	Laptop features	220-901 Objective 3.4
	Tablets, Phablets, Smartphones	220-901 Objective 3.5
	Wearables	
	e-readers	
	Accessories	
13	Troubleshooting motherboards, RAM, power supplies,	220-901 Objective 4.1
	CPUs	220-901 Objective 4.2
	Troubleshooting hard drives and RAID arrays	220-901 Objective 4.3
	Troubleshooting video cards and displays	220-901 Objective 4.4
	Troubleshooting networks	220-901 Objective 4.5
	Troubleshooting mobile devices	220-901 Objective 4.6
	Troubleshooting printers	
14	Windows features	220-902 Objective 1.1
	Booting and installing Windows	220-902 Objective 1.2
	Partitions and file systems	
	Installing updates	
	Factory recovery partition	

Chapter	Exam Topics	CompTIA A+ Exam Objectives Covered
15	Using Microsoft Windows command line tools, features,	220-902 Objective 1.3
	and Control Panel utilities	220-902 Objective 1.4
		220-902 Objective 1.5
16	Configuring and managing networks and sharing in Microsoft Windows	220-902 Objective 1.6
17	Safety procedures	220-902 Objective 5.1
	Environmental controls	220-902 Objective 5.2
	Addressing prohibited content and activity	220-902 Objective 5.3
	Software licensing issues	220-902 Objective 5.4
	Policies and security best practices	
	Communicating methods and professional behavior	
18	OS X and Linux common functions	220-902 Objective 2.1
	Backup	
	Tools	
	Basic Linux commands	
	Features	
19	Client-side virtualization	220-902 Objective 2.2
	SaaS, public cloud, and other cloud computing concepts	220-902 Objective 2.3
	Roles of network hosts (servers, Internet appliances, legacy/embedded systems)	220-902 Objective 2.4
20	Basic features of Android, iOS, and Windows Mobile	220-902 Objective 2.5
	operating systems	220-902 Objective 2.6
	Configuring connectivity and email	220-902 Objective 2.7
	Mobile device synchronization	
21	Security threats and vulnerabilities	220-902 Objective 3.1
	Prevention methods	220-902 Objective 3.2
	Windows security settings	220-902 Objective 3.3
	Security best practices for workstations	220-902 Objective 3.4
	Securing mobile devices	220-902 Objective 3.5
	Data destruction and disposal	220-902 Objective 3.6
	SOHO network security	220-902 Objective 3.7

Chapter	Exam Topics	CompTIA A+ Exam Objectives Covered
22	Troubleshoot Windows, Linux, OS X operating systems	220-902 Objective 4.1
	Troubleshooting iOS and Android devices, applications, security	220-902 Objective 4.2
		220-902 Objective 4.3
		220-902 Objective 4.4

# **Companion Website**

Register this book to get access to the Pearson IT Certification test engine and other study materials plus additional bonus content. Check this site regularly for new and updated postings written by the author that provide further insight into the more troublesome topics on the exam. Be sure to check the box that you would like to hear from us to receive updates and exclusive discounts on future editions of this product or related products.

To access this companion website, follow these steps:

- **Step 1.** Go to www.pearsonITcertification.com/register and log in or create a new account.
- **Step 2.** Enter the ISBN: 9780789756527.
- **Step 3.** Answer the challenge question as proof of purchase.
- **Step 4.** Click on the Access Bonus Content link in the Registered Products section of your account page to be taken to the page where your downloadable content is available.

Please note that many of our companion content files can be very large, especially image and video files.

If you are unable to locate the files for this title by following the steps, please visit www.pearsonITcertification.com/contact and select the "Site Problems/ Comments" option. Our customer service representatives will assist you.

# Pearson IT Certification Practice Test Engine and Questions

The companion website includes the Pearson IT Certification Practice Test engine—software that displays and grades a set of exam-realistic multiple-choice questions. Using the Pearson IT Certification Practice Test engine, you can either study by going through the questions in Study Mode or take a simulated exam that mimics real exam conditions.

The installation process requires two major steps: installing the software and then activating the exam. The website has a recent copy of the Pearson IT Certification Practice Test engine. The practice exam—the database of exam questions—is not on this site.

**NOTE** The cardboard case in the back of this book includes the companion website and a piece of paper. The paper lists the activation code for the practice exam associated with this book. Do not lose the activation code. On the opposite side of the paper from the activation code is a unique, one-time use coupon code for the purchase of the Premium Edition eBook and Practice Test.

#### Install the Software

The Pearson IT Certification Practice Test is a Windows-only desktop application. You can run it on a Mac using a Windows Virtual Machine, but it was built specifically for the PC platform. The minimum system requirements are:

- Windows 10, Windows 8.1, or Windows 7
- Microsoft .NET Framework 4.5 Client
- Pentium class 1 GHz processor (or equivalent)
- 512 MB RAM
- 650 MB disc space plus 50 MB for each downloaded practice exam
- Access to the Internet to register and download exam databases

The software installation process is pretty routine as compared with other software installation processes. If you have already installed the Pearson IT Certification Practice Test software from another Pearson product, there is no need for you to reinstall the software. Simply launch the software on your desktop and proceed to activate the practice exam from this book by using the activation code included in the access code card sleeve in the back of the book.

The following steps outline the installation process:

- **Step 1.** Download the exam practice test engine from the companion site.
- **Step 2.** Respond to Windows prompts as you would with any typical software installation process.

The installation process will give you the option to activate your exam with the activation code supplied on the paper in the cardboard sleeve. This process requires that you establish a Pearson website login. You will need this login in order to activate

the exam, so please do register when prompted. If you already have a Pearson website login, there is no need to register again. Just use your existing login.

#### **Activate and Download the Practice Exam**

Once the exam engine is installed, you should then activate the exam associated with this book (if you did not do so during the installation process) as follows:

- **Step 1.** Start the Pearson IT Certification Practice Test software from the Windows **Start** menu or from your desktop shortcut icon.
- Step 2. To activate and download the exam associated with this book, from the My Products or Tools tab, select the Activate Exam button.
- **Step 3.** At the next screen, enter the Activation Key from paper inside the cardboard holder in the back of the book. Once entered, click the **Activate** button.
- **Step 4.** The activation process will download the practice exam. Click **Next**, then click **Finish**.

Once the activation process is completed, the **My Products** tab should list your new exam. If you do not see the exam, make sure you have selected the **My Products** tab on the menu. At this point, the software and practice exam are ready to use. Simply select the exam and click the **Open Exam** button.

To update a particular exam you have already activated and downloaded, simply select the **Tools** tab and select the **Update Products** button. Updating your exams will ensure you have the latest changes and updates to the exam data.

If you wish to check for updates to the Pearson Cert Practice Test exam engine software, simply select the **Tools** tab and select the **Update Application** button. This will ensure you are running the latest version of the software engine.

#### **Activating Other Exams**

The exam software installation process, and the registration process, only has to happen once. Then, for each new exam, only a few steps are required. For instance, if you buy another new Pearson IT Certification Cert Guide or Cisco Press Official Cert Guide, extract the activation code from the cardboard sleeve in the back of that book—you don't even need the exam engine at this point. From there, all you have to do is start the exam engine (if not still up and running), and perform steps 2 through 4 from the previous list.

# **Premium Edition eBook and Practice Tests**

This book also includes an exclusive offer for 70% off the Premium Edition eBook and Practice Tests edition of this title. Please see the coupon code included with the cardboard sleeve for information on how to purchase the Premium Edition.



#### This chapter covers the following subjects:

- **Introduction to BIOS/UEFI**—This section explains the motherboard's firmware, known as the BIOS or UEFI.
- **BIOS/UEFI Configuration**—This section demonstrates how to access the BIOS and modify settings; for example, RAM, processor, and video settings.
- Flash Upgrade BIOS/UEFI—In this section, you learn how to upgrade the BIOS through a process known as flashing.
- **Using BIOS/UEFI Diagnostics**—In this section, you learn about diagnostic features built into many BIOS/UEFI chips.

# Configure and Use BIOS/UEFI Tools

The Basic Input/Output System (BIOS) is an essential component of the motherboard. This boot firmware, also known as System BIOS or, on most recent systems, unified extensible firmware interface (UEFI), is the first code run by a computer when it is booted. It prepares the machine by testing it during bootup and paves the way for the operating system to start. It tests and initializes components such as the processor, RAM, video card, hard drives, optical, and USB drives. If any errors occur, the BIOS/UEFI reports them as part of the testing stage, known as the power-on self-test (POST). The BIOS/UEFI resides on a ROM chip and stores a setup program that you can access when the computer first boots up. From this program, a user can change settings in the BIOS and upgrade the BIOS as well. In this chapter, you find out about how the BIOS/UEFI, CMOS, and batteries on the motherboard interact and learn how to configure and upgrade the BIOS.

From this point on, the term *BIOS* refers to both traditional BIOS and UEFI firmware except when they differ in function.

**220-901: Objective 1.1** Given a scenario, configure settings and use BIOS/UEFI tools on a PC.

# **Foundation Topics**

# **BIOS/UEFI Configuration**

The system BIOS has default settings provided by the system or motherboard maker, but as a system is built up with storage devices, memory modules, adapter cards, and other components, it is usually necessary to alter the standard settings.

To perform this task, the system assembler must use the BIOS setup program to make changes and save them to the CMOS (complementary metal oxide semiconductor) chip. Originally, the BIOS setup program was run from a bootable floppy disk, but for many years virtually all system BIOS chips have included the setup program.

#### **Accessing the BIOS Setup Program**

The BIOS configuration program is stored in the BIOS chip itself. Just press the key or key combination displayed onscreen (or described in the manual) to get started.



Although these keystrokes vary from system to system, the most popular keys on current systems include the escape (Esc) key, the Delete (Del) key, the F1 key, the F2 key, or the F10 key.

Most recent systems display the key(s) necessary to start the BIOS setup program at startup, as shown in Figure 2-1. However, if you don't know which key to press to start your computer's BIOS setup program, check the system or motherboard manual for the correct key(s).



1. Keystrokes for configuration options at startup

**Figure 2-1** A typical splash screen displays the keystrokes needed to start the BIOS setup program.

**NOTE** Because the settings you make in the BIOS setup program are stored in the nonvolatile CMOS, the settings are often called CMOS settings or BIOS settings. The contents of CMOS are maintained by a battery. See Chapter 3, "Motherboard Components," for typical BIOS chip and CMOS battery locations on current systems.

**CAUTION** BIOS configuration programs vary widely, but the screens used in the following sections are representative of the options available on typical recent systems; your system might have similar options but place the settings on different screens than those shown here. Laptops, corporate desktops, and Windows tablets generally offer fewer options than those shown here.

OS X uses operating system menus to make changes to system devices, rather than permitting direct access to the BIOS. See Chapter 18, "OS X and Linux," for details.

Be sure to consult the manual that came with your computer or motherboard before toying with the settings you find here. Fiddling with the settings can improve performance, but it can also wreak havoc on an otherwise healthy device if you don't know what you're doing. Be warned!

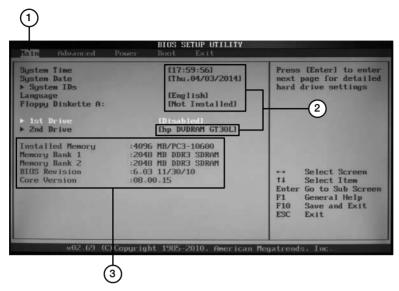
#### **UEFI and Traditional BIOS**



Most recent desktop and laptop computers (and all desktop and laptop computers from 2014 on) now use a new type of firmware called the Unified Extensible Firmware Initiative (UEFI) to display a mouse-driven GUI or text-based menu for BIOS setup. OS X computers all use UEFI firmware. Compared to a traditional Flash ROM BIOS, UEFI has the following advantages:

- Support for hard drives of 2.2TB and higher capacity. These drives require the use of the GUID Partition Table (GPT) to access full capacity.
- Faster system startup (booting) and other optimizations.
- Larger-size ROM chips used by UEFI make room for additional features, better diagnostics, the ability to open a shell environment for easy flash updates, and the ability to save multiple BIOS configurations for reuse.

UEFI firmware offers similar settings to those used by a traditional BIOS (see Figure 2-2) along with additional options (refer to Figures 2-3 and beyond). Most desktop systems with UEFI firmware use a mouse-driven graphical interface. However, many laptops with UEFI firmware use a text-based interface similar to BIOS.



- 1. Selected menu
- 2. Editable items
- 3. Reported by system; not editable

Figure 2-2 This computer uses a traditional BIOS.

To learn more about UEFI, visit http://www.uefi.org/.

**NOTE** For more information about BIOS and UEFI functions, beep codes, and upgrades, see the BIOS chapter in the 22nd edition of Scott Mueller's Upgrading and Repairing PCs.

# **BIOS Settings Overview**

The following sections review the typical setup process using various UEFI firmware versions on systems running Intel Core i3 3227U, Intel Core i5 i6600, AMD FX-8350, and AMD A10-5800K processors.

Table 2-1 provides a detailed discussion of the most important CMOS/BIOS settings. Use this table as a quick reference to the settings you need to make or verify in any system. Examples of these and other settings are provided in the following sections.



Table 2-1 Major CMOS/BIOS/UEFI Settings

Option	Settings	Notes
Boot Sequence	Hard drive, optical (CD/ DVD, Blu-ray), USB, network ROM; order as wanted	To boot from bootable OS or diagnostic CDs or DVDs, place the CD or DVD (optical) drive before the hard drive in the boot sequence. To boot from a bootable USB device, place the USB device before the hard drive in the boot sequence. You can enable or disable additional boot devices on some systems.
Memory Configuration	By SPD or Auto (default); manual settings (Frequency,	Provides stable operation using the settings stored in memory by the vendor.
	CAS Latency [CL], Fast R-2-R turnaround, and so on) also available	Use manual settings (frequency, CAS latency, and so on) for overclocking (running memory at faster than normal speeds) or to enable memory of different speeds to be used safely by selecting slower settings.
CPU <b>Clock</b> and Frequency	Automatically detected on most recent systems	Faster or higher settings overclock the system but could cause instability (see Chapter 8, "Ports and Interfaces," for details). Some systems default to low values when the system doesn't start properly.
Hardware Monitor	Enable display for all fans plugged in to the motherboard	Also known as PC Health on some systems; can be monitored from within the OS with vendor-supplied or third-party utilities.
Onboard Audio, Modem, or Network	Enable or disable	Enable when you don't use add-on cards for any of these functions; disable each setting before installing a replacement card. Some systems include two network adapters.
USB Legacy	Enable when USB keyboard is used	Enables USB keyboard to work outside the OS.
Serial Ports	Disable unused ports; use default settings for port you use	Also known as COM ports. Most systems no longer have serial ports.
Parallel Port	Disable unused port; use EPP/ECP mode with default IRQ/DMA when parallel port or device is connected	Compatible with almost any parallel printer or device; be sure to use an IEEE-1284-compatible printer cable. Most recent systems no longer include parallel (LPT) ports.
USB Function	Enable	When motherboard supports USB 2.0 (Hi-Speed USB) ports, be sure to enable USB 2.0 function and load USB 2.0 drivers in the OS.

Option	Settings	Notes
USB 3.0 Function	Enable	USB 3.0 ports also support USB 3.1, 2.0, and USB 1.1 devices. Disable when USB 3.0 drivers are not available for operating system.
Keyboard	NumLock, auto-repeat rate/ delay	Leave at defaults (NumLock On) unless keyboard has problems.
Plug-and-Play OS	Enable for all except some Linux distributions, Windows NT, MS-DOS	When enabled, Windows configures devices.
Primary VGA BIOS	Varies	Select the primary graphics card type (PCIe or onboard).
Shadowing	Varies	Enable shadowing for video BIOS; leave other shadowing disabled.
Quiet Boot	Varies	Disable to display system configuration information at startup.
Boot-Time Diagnostic Screen	Varies	Enable to display system configuration information at startup.
Virtualization	Varies	Enable to run hardware-based virtualization programs such as Hyper-V or Parallels so that you can run multiple operating systems, each in its own window.
Power Management (Menu)	Enable unless you have problems with devices	Enable CPU fan settings to receive warnings of CPU fan failure.
S1 or S3 standby	Enable S3	Use S1 (which saves minimal power) only when you use devices that do not properly wake up from S3 standby.
AC Pwr Loss Restart	Enable restart or Full on	Prevents the system from staying down when a power failure takes place.
Wake on LAN (WOL)	Enable when you use WOL- compatible network card or modem	WOL-compatible cards use a small cable between the card and the motherboard. Some integrated network ports also support WOL.
User/Power-On Password	Blocks system from starting when password is not known	Enable when physical security settings are needed, but be sure to record the password in a secure place.
Setup Password	Blocks access to setup when password is not known	Both passwords can be cleared on both systems when CMOS RAM is cleared.

Option	Settings	Notes
Write-Protect Boot Sector	Varies	Enable for normal use, but disable when installing drives or using a multiboot system. Helps prevent accidental formatting but might not stop third-party disk prep software from working.
Boot Virus Detection (Antivirus Boot Sector)	Enable	Stops true infections but allows multiboot configuration.
SATA Drives	Varies	Auto-detects drive type and settings at startup time. Select CD/DVD for CD/DVD/Blu-ray drive; select None when drive is not present or to disable an installed drive.
SATA Drive configuration	IDE, AHCI, RAID	IDE setting emulates now-obsolete PATA drives. To take advantage of hot-swapping and Native Command Queuing (NCQ) to improve performance, select AHCI. Use RAID when the drive will be used as part of a RAID array.

# Automatic Configuration of BIOS/CMOS Settings

As you can see from Table 2-1, there are many options to select when configuring BIOS settings. Many BIOS firmware versions enable you to automatically configure your system with a choice of these options from the main menu:

- BIOS defaults (also referred to as Original/Fail-Safe on some systems)
- Setup defaults (also referred to as Optimal on some systems)

These options primarily deal with performance configuration settings in the BIOS firmware, such as memory timings, memory cache, and the like. The settings used by each BIOS setup option are customized by the motherboard or system manufacturer.

Use BIOS defaults to troubleshoot the system because these settings are conservative in memory timings and other options. Normally, the setup defaults provide better performance. As you view the setup screens in this chapter, you'll note these options are listed.

**CAUTION** If you use automatic setup after you make manual changes, all your manual changes will be overridden. Use Setup Defaults and then make any other changes you want.

With many recent systems, you can select Optimal or Setup defaults, save your changes, and then exit; the system will then work acceptably. However, to configure drive settings, USB settings, or to enable or disable ports, you also need to work with individual BIOS settings, such as the ones shown in the following sections.

**TIP** On typical systems, you set numerical settings, such as date and time, by scrolling through allowable values with keys such as + and – or page up/page down. However, to select settings with a limited range of options, such as enable/disable or choices from a menu, press Enter or the right-arrow key on the keyboard and then choose the option you want from the available choices.

#### Main Menu

When you start the BIOS configuration program for your system, you might see a GUI menu similar to the UEFI CMOS Setup Utility menus shown in Figures 2-3 and 2-4. Many laptops and corporate-oriented desktop computers with UEFI BIOS use a text-based menu such as the one shown in Figure 2-5 (later in this chapter).

From this menu, you can go to any menu, select default settings, save changes, or exit setup without saving any changes.





- 1. Selected menu
- 3. BIOS, Memory, and CPU information
- 2. Current submenu
- 4. Keystroke legend

**Figure 2-3** A typical UEFI main setup menu for a desktop system with an Intel processor (UEFI BIOS for Gigabyte Z170XP-SLI).

TIP When you need to quickly find a particular BIOS setting and don't have the manual for the system or the motherboard, visit the system or motherboard vendor's website and download the manual. In most cases, especially with a motherboardspecific manual, the BIOS screens are illustrated. Most vendors provide the manuals in Adobe Reader (PDF) format.





- 1. Current menu
- 2. UEFI BIOS and memory information
- 3. Keystroke legend

Figure 2-4 A typical UEFI main setup menu for a desktop system with an AMD processor (UEFI BIOS for BIOSTAR Hi-Fi A85W).

### Main/Standard Features/Settings

The Main/Standard Features/Settings menus (refer to Figures 2-3 and 2-4) frequently report system features (such as the motherboard model and onboard RAM) and sometimes also configure the system's date and time. To access other settings, use arrow keys or your mouse to highlight the appropriate icon or text menu.

# **Discovering System Information**

Most systems display system information such as processor type, clock speed, cache memory size, installed memory (RAM), and BIOS information from within the

BIOS (see Figure 2-5). Use this information to help determine whether a system needs a processor, memory, or BIOS update.



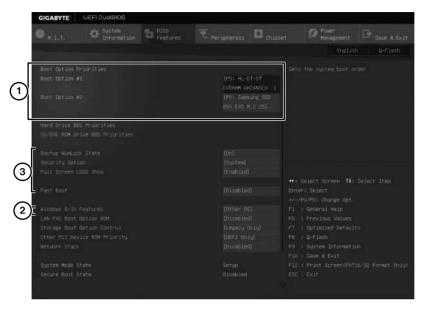
- 1. Processor and BIOS information
- 2. Keystroke legend

Figure 2-5 Information dialog on a typical laptop with text-based UEFI firmware.

**NOTE** You might need to look at multiple screens to locate all CPU and BIOS information desired, depending upon the system.

# **Boot Settings and Boot Sequence**

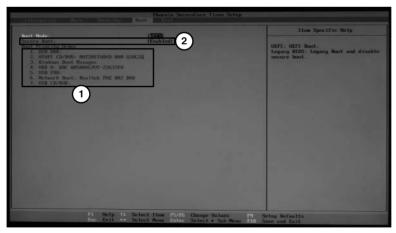
Most computers include settings that control how the system boots and the sequence in which drives are checked for bootable operating system files. Depending on the system, these settings might be part of a larger menu, such as an Advanced Settings menu, a BIOS Features menu (see Figure 2-6), or a separate Boot menu (see Figure 2-7).



- 1. Boot sequence
- 2. Other OS setting [eq] secure boot disabled
- 3. Other boot options

Figure 2-6 Boot sequence and other boot settings in the BIOS Features menu.





- 1. CD/DVD and USB flash boot before windows boot manager or hard disk drive
- 2. Secure boot enabled

Figure 2-7 A typical Boot menu configured to permit booting from a CD/DVD or USB flash drive before the hard drive.

Enabling Fast Boot skips memory and drive tests to enable faster startup. Enabling Boot Up NumLock turns on the keyboard's NumLock option.

#### **Secure Boot**

When enabled, **Secure Boot** (see Figure 2-7)—also known as Windows 8/10 Features in Figure 2-6)—blocks installation of other operating systems and also requires the user to access UEFI setup by restarting the computer in a special Troubleshooting mode from within Windows 8 or later. Secure Boot is enabled by default on systems shipped with Windows 8, 8.1, or 10. Windows 7 users, Linux users, or those who want more flexibility in accessing UEFI BIOS (for example, technicians making changes in UEFI firmware) should disable Secure Boot.

The menus shown in Figures 2-6 and 2-7 are used to adjust the order in which drives are checked for bootable media. For faster booting, set the hard drive with system files as the first boot device. However, when you want to have the option to boot from an optical (CD/DVD/Blu-ray) disk or from a USB flash or hard drive for diagnostics or operating system installations, put those drives before SATA hard drives in the boot order.

**NOTE** Even when the first boot drive is set up as CD/DVD, some discs will prompt the user to press a key to boot from the CD/DVD drive when a bootable disc is found. Otherwise, the system checks the next available device for boot files.

### **Integrated Ports and Peripherals**

Typical desktop systems are loaded with onboard ports and features, and the menus shown in Figures 2-8, 2-9, 2-10, and 2-11 are typical of the BIOS menus used to enable, disable, and configure storage, audio, network, and USB ports.

# SATA Configuration

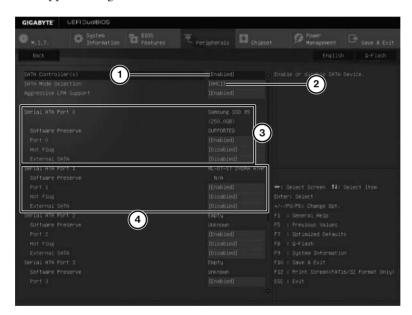
Use the SATA configuration options (such as those shown in Figure 2-8) to enable or disable SATA and eSATA ports and to configure SATA host adapters to run in compatible (emulating PATA), native (AHCI), or RAID modes. AHCI supports Native Command Queuing (NCQ) for faster performance and permits hot-swapping of eSATA drives.

To learn more about RAID configuration, see "RAID Types" in Chapter 6, "Storage Devices."

# **USB Host Adapters and Charging Support**

Most systems have separate settings for the USB (2.0) and USB 3.0 (a.k.a. SuperSpeed) controllers (on systems that have USB 3.0 ports). If you don't enable USB 2.0 or USB 3.0 in your system BIOS, all your system's USB ports will run at the next lower speed.

Some USB configuration utilities can also be used to enable a specified USB port to output at a higher amperage than normal to enable faster charging of smartphones. Figure 2-9 illustrates a system with USB 3.0 support enabled and battery charting support being enabled.



- 1. SATA ports enabled
- 2. SATA ports configured to run in AHCI mode
- 3. Port 0 is connected to a 250GB SSD
- 4. Port 1 is connected to a DVD optical drive

**Figure 2-8** A UEFI configuration dialog for SATA ports.



- 1. USB 3.0 host adapter enabled
- 2. Charging option being edited

Figure 2-9 Configuring a USB host adapter for battery charging.

#### **Audio and Ethernet Ports**

Depending upon the system, these and other integrated ports might be configured using a common menu or on separate menus. In Figure 2-10, the HD "Azalia" onboard audio is enabled; if a separate sound card was installed, onboard audio should be disabled. SPDIF audio can be directed through the SPDIF digital audio port (default) or the HDMI AV port (optional) using this menu.

In Figure 2-11, the onboard LAN option ROM is disabled on this system. Enable it when you want to boot from an operating system that is stored on a network drive.



- 1. HD Audio enabled
- 2. Change to HDMI to permit HDMI cable to carry audio as well as video signals

Figure 2-10 Configuring onboard HD Audio.



- 1. Ethernet network adapter enabled
- 2. LAN Option ROM (for booting from network) disabled

Figure 2-11 Configuring the onboard network adapter.

**NOTE** Systems with support for legacy ports such as floppy, serial (COM), and parallel (LPT) use a separate BIOS settings menu for configuration. Do not enable these ports unless you use them.

# **Power Management**

Although operating systems include power management features, the BIOS controls how any given system responds to standby or power-out conditions. Figure 2-12 illustrates a typical power management menu.





1. ACPI S3 sleep state enabled

**Figure 2-12** Typical power management configuration menu.

ACPI is the power management function used in modern systems, replacing the older APM standard; it should be enabled. Most systems offer two ACPI standby states: S1/POS (power on standby) and S3/STR (suspend to RAM). Use S3/STR whenever possible because it uses much less power when the system is idle.

You can also configure your system power button, specify how to restart your system when AC power is lost, and specify how to wake up a system from standby, sleep, or hibernation modes. Some systems display these settings in the same dialog as power management, whereas others use a separate dialog or submenu.

#### **Monitoring**

As hot as a small room containing a PC can get, it's a whole lot hotter inside the PC itself. Excessive heat is the enemy of system stability and shortens the life of your hardware. Adding fans can help, but when they fail, you have problems. See Chapter 7, "CPUs," for more information.

The Hardware Monitor BIOS dialog (sometimes referred to as PC Health) is a common feature in most recent desktop systems. It is used to display the following (refer to Figure 2-13):

- Temperature monitoring
- Fan speeds
- Intrusion detection/notification
- Voltage

Many systems can also be configured to warn when CPU or system temperatures reach a dangerously high level or when fans stop turning or spin at too low a speed for proper cooling.

Windows-based hardware monitoring programs can also be used to display this information during normal system operation.





- 1. Voltage levels
- 2. Temperature levels
- 3. Fan speeds
- 4. Warnings (not configured)

**Figure 2-13** Typical PC Health hardware monitoring menu.

# **Processor and Memory Configuration**

To monitor system clock and **bus speed** settings, check the processor and memory configuration dialog typically available on gaming-oriented systems or others designed for overclocking (see Figure 2-14). On these systems, you can disable the normal Auto settings and manually tweak speeds, voltages, and other timing settings.



- 1. Clock adjustment options
- 2. Voltage adjustments

**Figure 2-14** CPU configuration dialog used for viewing and changing clock and bus speeds for overclocking.

# **Virtualization Support**

Virtualization is the capability to run multiple operating systems on a single computer at the same time. Although virtualization does not require processor support, virtualization programs such as Windows Virtual PC and Hyper-V, Oracle VM VirtualBox, and versions of VMware Workstation provide much better performance on systems that have hardware-assisted **virtualization support** enabled.

For a system to support hardware-assisted virtualization, it must include a CPU that supports virtualization and virtualization must be enabled in the system BIOS.

**NOTE** Intel processors that include VT-x technology support hardware-assisted virtualization. AMD processors that include AMD-V technology support hardwareassisted virtualization. To determine whether a computer running Windows can support hardware-assisted virtualization, download and run havdetectiontool.exe, which is available from the Microsoft Download Center at www.microsoft.com.

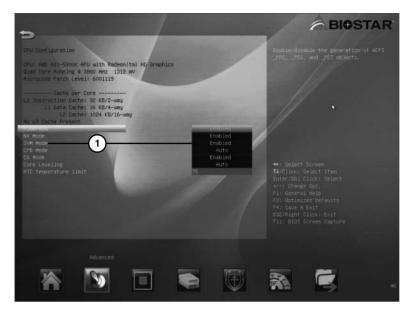
Intel-based systems with VT support might have two entries for virtualization. Intel Virtualization Technology (also known as VT or VT-x) must be enabled for hardware-assisted virtualization to be supported. Intel VT with Directed I/O (VT-d Tech) can also be enabled to help improve I/O performance, although processors that support VT-x vary in their levels of VT-d support. Some systems, such as the one shown in Figure 2-15, have a single entry that enables or disables virtualization. When VT-d is enabled, VT-x is also enabled.



#### 1. Intel virtualization not enabled

**Figure 2-15** Virtualization is not enabled on this Intel-based system.

AMD-based systems that support hardware-assisted virtualization feature a single BIOS setting that might be labeled Virtualization, Secure Virtual Machine Mode, or SVM (see Figure 2-16).



1. AMD virtualization enabled.

Figure 2-16 Virtualization has been enabled on this AMD-based system.

#### **Security Features**

Security features of various types are scattered around the typical system BIOS/ UEFI dialogs. Features and their locations vary by system and might include:

- BIOS password—BIOS Settings Password or Security dialogs
- Power-on password—Configured through the Security dialog
- Chassis intrusion—Various locations
- Boot sector protection—Advanced BIOS Features dialog
- Secure Boot—Boot or other dialogs
- LoJack for Laptops—An after-market product embedded in firmware or installed by the end user; not managed with BIOS dialogs
- TPM (trusted program module)—Security dialog

Enable the BIOS password feature to permit access to BIOS setup dialogs only for those with the password. The power-on password option prevents anyone without the password from starting the system. Note that these options can be defeated by opening the system and clearing the CMOS memory.

Intrusion detection/notification, also known as Chassis Intrusion, when enabled, displays a warning on startup that the system has been opened.

Boot sector protection, found primarily on older systems, protects the default system drive's boot sector from being changed by viruses or other unwanted programs. Depending on the implementation, this option might need to be disabled before an operating system installation or upgrade.

**Secure Boot** is a feature that permits only software trusted by the PC manufacturer to be used to boot the system. When Secure Boot is enabled, the UEFI firmware checks for signatures on the boot software, option ROMs, and the operating system. Secure Boot support was first introduced in Windows 8, Windows RT, Windows Server 2012, and is also supported in newer versions.

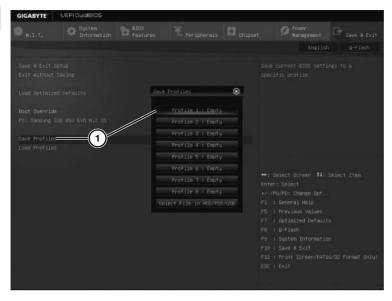
A TPM (trusted program module) is used by Windows editions that support BitLocker full-disk encryption feature to protect the contents of the system hard drive (Vista) or any specified drive (Windows 7/8/8.1/10). Although many corporate laptops include a built-in TPM module, desktop computers and servers might include a connection for an optional TPM. For more information about using BitLocker, see Chapter 21, "Security."

**LoJack for Laptops** (and other mobile devices) is a popular security feature embedded in the laptop BIOSes of a number of systems and can be added to other systems. It consists of two components: a BIOS-resident component and the Computrace Agent, which is activated by LoJack when a computer is reported as stolen. To learn more about LoJack for laptops, tablets, and smartphones see www.absolute.com/en/ lojackforlaptops/home.aspx.

# Exiting BIOS and Saving/Discarding Changes

When you exit the BIOS setup program, you can elect to save configuration changes or discard them. Many systems with UEFI firmware permit the user to save multiple BIOS configuration settings (see Figure 2-17).

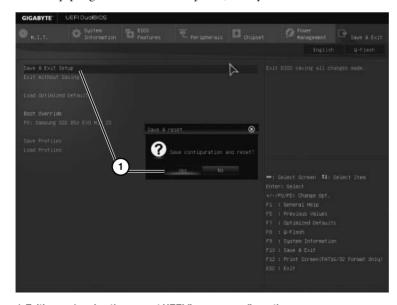




1. Selecting a location for storing the current UEFI firmware settings

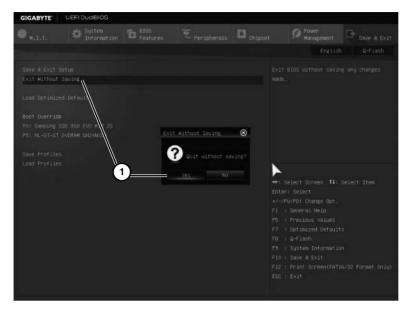
Figure 2-17 Preparing to save the current BIOS configuration to a file.

If you made changes you want to keep, choose the option to save changes (see Figure 2-18). If you were "just looking" and did not intend to make any changes, choose the option to discard changes (see Figure 2-19). When you exit the BIOS setup program with either option, the system restarts.



1. Exiting and saving the current UEFI firmware configuration

**Figure 2-18** Preparing to save changes and exit the BIOS configuration menu.



1. Exiting and discarding the current BIOS configuration

Figure 2-19 Preparing to discard changes and exit the BIOS configuration menu.

# Flash Upgrade BIOS

The BIOS chip can be regarded as the "glue" that binds the hardware to the operating system. If the BIOS doesn't recognize the operating system or the hardware it communicates with, you're sure to have problems.

Because the BIOS chip bridges hardware to the operating system, you need to update the BIOS whenever your current BIOS version is unable to properly support

- New hardware, such as large SATA hard drives and different types of removable-storage drives
- New CPU models
- Memory modules with different capacities or timings
- New operating systems and features (such as virtualization or power management)
- New BIOS options

BIOS updates can also be used to solve problems with power management or other hardware-related issues.

A computer that is more than one year old or that is a candidate for a new processor might need a BIOS update. In the 1980s into the early 1990s, a BIOS update required a physical chip swap and, sometimes, reprogramming the chip with a device called an Electrically Erasable Programmable Read-Only Memory (EEPROM) burner. If the replacement or reprogrammed BIOS chip was installed incorrectly into the socket, it could be destroyed.

Fortunately, since the mid-1990s, a BIOS update can now be performed with software. The Flash BIOS chips in use on practically every recent system contain a special type of memory that can be changed through a software download from the system or motherboard maker.

Although Flash BIOS updates are easier to perform than the older, replace-thechip style, you still need to be careful. An incomplete or incorrect BIOS update will prevent your system from being accessed. No BIOS, no boot! Regardless of the method, for maximum safety, follow these initial steps:

- **Step 1.** Back up important data.
- **Step 2.** Record the current BIOS configuration, especially hard drive settings as discussed earlier in this chapter.

**CAUTION** BIOS configuration information might need to be reentered after a BIOS update, especially if you must install a different chip.

#### Flash BIOS Update

So you've decided you need a Flash BIOS update. Where do you get it? Don't ask the BIOS manufacturers (Phoenix, Insyde, AMI, and Award/Phoenix). They don't sell BIOS updates because their basic products are modified by motherboard and system vendors. Following are the general steps to locate a Flash BIOS update and install it:

**Step 1.** For major brands of computers, go to the vendor's website and look for "downloads" or "tech support" links. The BIOS updates are listed by system model and by version; avoid beta (prerelease) versions.

**TIP** If your system is a generic system (that is, it came with a mainboard or motherboard manual and other component manuals rather than a full system manual), you need to contact the motherboard maker.

To determine the motherboard's make and model, you can download and run Belarc Advisor (free for personal use) from www.belarc.com/free\_download.html.

See the following websites for additional help:

- Wim's BIOS page (www.wimsbios.com)
- eSupport (www.biosagentplus.com)
- American Megatrend's BIOS Support page (www.ami.com/support/bios.cfm)

You can also buy a replacement flash BIOS file from www.eSupport.com if you cannot get an updated BIOS code from your system or motherboard vendor.

- Step 2. Locate the correct BIOS update for your system or motherboard. For generic motherboards, Wim's BIOS page also has links to the motherboard vendors' websites.
- Step 3. Determine the installation media needed to install the BIOS image. Many recent systems use a Windows-based installer, but some use a bootable CD or USB flash drive.
- Step 4. Be sure to download all files needed to install the BIOS image. In most cases, a download contains the appropriate loader program and the BIOS image, but for some motherboards, you might also need to download a separate loader program. If the website has instructions posted, print or save them for reference.

For installation from bootable media, see Steps 5 and 6.

- Step 5. If you need to create bootable media, follow the vendor's instructions to create the media and place the loader and BIOS image files on the media.
- To install from bootable media, make sure the drive is the first item in the Step 6. BIOS boot sequence. Insert or connect your media and restart the system. If prompted, press a key to start the upgrade process. Some upgrades run automatically, others require you to choose the image from a menu, and still others require the actual filename of the BIOS. The BIOS update might also prompt you to save your current BIOS image. Choose this option if possible so that you have a copy of your current BIOS in case there's a problem. After the process starts, it takes approximately three minutes to rewrite the contents of the BIOS chip with the updated information.

For installation from Windows, see Step 5a and Step 6a.

- **Step 5a.** Close all Windows programs before starting the update process.
- **Step 6a.** Navigate to the folder containing the BIOS update and double-click it to start the update process. Follow the prompts onscreen to complete the process. It takes approximately three minutes to rewrite the contents of the BIOS chip with the updated information.

**CAUTION** While performing a Flash upgrade, make sure you don't turn off the power to your PC and that you keep children or pets away from the computer to prevent an accidental shutdown. (Read: Your four-year-old decides to unplug the computer.) Wait for a message indicating the BIOS update has been completed before you even think about touching the computer. If the power goes out during the Flash update, the BIOS chip could be rendered useless.

**Step 7.** Remove the media and restart the system to use your new BIOS features. Reconfigure the BIOS settings if necessary.

# Recovering from a Failed BIOS Update

If the primary system BIOS is damaged, keep in mind that some motherboard vendors offer dual BIOS chips on some products. The secondary BIOS performs the same functions as the primary BIOS so the system can continue to run.

If you use the wrong Flash BIOS file to update your BIOS, or if the update process doesn't finish, your system can't start. You might need to contact the system or motherboard maker for service or purchase a replacement BIOS chip.

Some BIOSes contain a "mini-BIOS" that can be reinstalled from a reserved part of the chip. Systems with this feature have a jumper on the motherboard called the Flash recovery jumper.



To use this feature, download the correct Flash BIOS, make a bootable disc from it, and take it to the computer with the defective BIOS. Set the jumper to Recovery, insert the bootable media, and then rerun the setup process. Because the video won't work, you'll need to listen for beeps and watch for the drive light to run during this process. Turn off the computer, reset the jumper to Normal, and then restart the computer.

If the update can't be installed, your motherboard might have a jumper that writeprotects the Flash BIOS. Check the manual to see whether your system has this feature. To update a BIOS on a system with a write-protected jumper, you must follow these steps:

- Step 1. Disable the write protection.
- Step 2. Perform the update.
- Step 3. Re-enable the write-protection to keep unauthorized people from changing the BIOS.

# **Using BIOS/UEFI Diagnostics**

Some system vendors provide UEFI diagnostics programs that can be installed on a bootable USB drive or might be available to run at system startup time. These diagnostic programs can be used to test the motherboard, RAM, displays, drives, fans, and other components. Figure 2-20 illustrates the main menu of the HP Hardware Diagnostics utility.

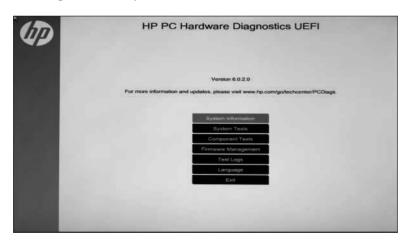


Figure 2-20 Preparing to test a computer with HP PC Hardware Diagnostics UEFI.

# **Exam Preparation Tasks**

# **Review All the Key Topics**

Review the most important topics in the chapter, noted with the Key Topic icon in the outer margin of the page. Table 2-2 lists a reference to these key topics and the page numbers on which each is found.

**Table 2-2** Key Topics for Chapter 2

<b>Key Topic Element</b>	Description	Page Number
Text	Common keystrokes used to access BIOS Setup	32
Text	Definition of UEFI firmware	33
Table 2-1	Major CMOS/BIOS/UEFI Settings	35
Figure 2-3	A typical CMOS UEFI Setup main menu	38
Figure 2-4	A typical UEFI main setup menu for a desktop system with an AMD processor (UEFI BIOS for BIOSTAR Hi-Fi A85W).	39
Figure 2-7	A typical Boot Sequence submenu configured to permit booting from a CD/DVD or USB flash drive before the hard disk	41
Figure 2-12	Typical power management configuration menu	46
Figure 2-13	A typical hardware monitor screen	47
Figure 2-17	Typical exit dialog with the option to save changes to a file	52
Text	Flash BIOS update	56

# Complete the Tables and Lists from Memory

Print a copy of Appendix C, "Memory Tables" (found on the CD), or at least the section for this chapter, and complete the tables and lists from memory. Appendix D, "Answers to Memory Tables," also on the CD, includes completed tables and lists to check your work.

# **Define Key Terms**

Define the following key terms from this chapter, and check your answers in the glossary.

Basic Input/Output System (BIOS), power-on self-test (POST), CMOS, virtualization support, TPM, LoJack for Laptops, Secure Boot, Intrusion detection/ notification, voltage, clock, bus speed

# Complete Hands-On Labs

Complete the hands-on labs, and then see the answers and explanations at the end of the chapter.

#### Lab 2-1: Disable Onboard Audio

Scenario: You are a technician working at a PC repair bench. You need to install a sound card into a system that has onboard audio. Before you can do this, you need to turn off the onboard audio feature in the system BIOS.

- Review the BIOS screens listed earlier in this chapter. From Figure 2-3, Step 1. which menu selection would you choose?
- Step 2. Review the BIOS screens (see Figures 2-6 through 2-17). Which figure has the correct menu option for disabling onboard audio?
- Step 3. What is the menu called?
- Step 4. What is the option called?
- Step 5. What is the current setting?
- Step 6. What is the setting you need to select?
- Step 7. What key do you press to exit setup and save changes?

#### Lab 2-2: Check Fan and Voltage Levels

**Scenario:** You are a technician working at a PC repair bench. Your client reports that the computer is overheating. You need to check the performance of fans connected to the motherboard and the voltage levels on the motherboard.

- Step 1. Review the CMOS (BIOS) setup screens listed earlier in this chapter. From Figure 2-3, which menu selection would you choose?
- Step 2. Review the CMOS (BIOS) setup screens (see Figures 2-6 through 2-17). Which figure displays fan speeds and voltage levels?
- Step 3. What is the CPU fan speed?
- What is the CPU voltage called? Step 4.
- Step 5. What is the voltage for the CPU?
- Step 6. What key do you press to exit setup without saving changes?

# **Answer Review Questions**

Answer these review questions and then see the answers and explanations at the end of the chapter.

- **1.** Which of the following best describes the BIOS?
  - a. Firmware contained on a ROM chip
  - **b.** The first code run when the computer starts up
  - **c.** Volatile and requires a battery to maintain its memory
  - **d.** Program contained in the Master Boot Record (MBR)
- **2.** When the user wants to change the default settings in the BIOS startup program, where are those changes saved and stored?
  - a. UEFI
  - b. POST
  - c. MBR
  - d. CMOS
- **3.** Which of the following statements is false?
  - **a.** UEFI does not support traditional Master Boot Record (MBR) hard drive partitioning.
  - b. UEFI is capable of working with the GUID Partition Table (GPT).
  - **c.** UEFI enables more efficient use of larger hard drives than traditional BIOS.
  - **d.** Apple OS X uses UEFI.
- **4.** If there were a problem during startup with your computer's memory, where would that problem be reported?
  - a. CMOS
  - **b.** POST
  - c. MBR
  - d. TPM
- **5.** Which of the following steps should be taken before installing a new sound card?
  - **a.** You should disable the onboard audio controller in POST.
  - **b.** You should use POST to configure the new sound card.
  - **c.** You should disable the onboard audio controller in the BIOS settings.
  - **d.** You should configure the new sound card in the MBR.

- **6.** Which of the following statements best describes the function of the Secure Boot setting in UEFI firmware?
  - **a.** It prevents Windows 8 or Windows 10 from booting.
  - **b.** It allows Linux to be used as an operating system.
  - c. It enables AHCI mode.
  - **d.** It enables only Windows 8 or Windows 10 to be used as an operating system.
- 7. In which of the following configuration programs might you navigate the menu screens using a mouse?
  - a. UEFI
  - b. CMOS
  - c. BIOS
  - d. POST
- **8.** In the following figure, which of the following actions makes and saves changes to the CMOS chip?



- 1. Keystrokes for configuration options at startup
  - **a.** Pressing Del
  - **b.** Pressing Tab
  - **c.** Pressing F9
  - **d.** Pressing F12

- **9.** Which of the following information is *not* found in the BIOS/UEFI startup settings?
  - a. Time and date
  - **b.** Installed memory
  - c. CPU temperature
  - d. CPU type and speed
  - e. IP address
- **10.** Which of the following statements best describes the effect of enabling Quick Boot in the startup program?
  - a. It omits POST.
  - **b.** It does not run the memory and drive tests.
  - **c.** It does not check CMOS settings.
  - **d.** It activates the S3 power saving program.
- 11. What is the power management system used for in modern computers?
  - a. APM
  - b. SATA
  - c. ATAPI
  - d. ACPI
- 12. A friend has just bought a new computer and has given you his old computer. The old computer has a 30 GB IDE hard drive that you want to upgrade to a new 3 TB SATA hard drive, but when you install your new hard drive, you find that you can access only about 2 TB of space. Which of the following statements best describes how to remedy the situation?
  - **a.** You should install new drivers for the new SATA drive.
  - **b.** You should enable the new drive in the CMOS settings.
  - **c.** You should upgrade your current motherboard along with the new hard drive.
  - **d.** You should return the hard disk drive and use a 2 TB hard disk drive instead.
- **13.** In Table 2-3, identify which of the following are stored on ROM chips and which are stored on RAM chips. Also indicate which require(s) an outside source of power to maintain its memory.

Table 2-3 ROM/RAM/POWER

Options	BIOS	UEFI	смоѕ
ROM or RAM?			
Requires Battery or No Power S	ource?		

**14.** Match the following security features with their definitions.

Features	Definitions
A. TPM	1. Warns when chassis has been opened
B. Secure Boot	2. Limits access to startup screens to users with proper authorization
C. BIOS password	3. Supports BitLocker encryption
D. Power-on password	4. Requires user to provide identification when turning system on
E. Intrusion detection	5. Checks signature of boot software and permits only trusted software to start the system
	6. Allows computer's location to be traced if stolen
	7. Warns when a virus tries to attack the system

- **15.** Which of the following best describes to permanently change or upgrade the BIOS program?
  - **a.** Download a new program from the system manufacturer and flash the BIOS.
  - **b.** Make any necessary changes to the CMOS program and save those changes to the BIOS.
  - **c.** Make any necessary changes to the POST program as it is testing and initializing the various components.
  - **d.** After the MBR has been run, save any changes to the BIOS.

# **Answers and Explanations to Hands-On Labs**

#### Lab 2-1: Disable Onboard Audio

To access the onboard audio screen from Figure 2-3, the most likely menu to go to is the Peripherals menu. However, on other systems, the correct answer might be Advanced or other options.

Figure 2-10 is the figure including the HD Audio setting.

The menu is the Advanced menu.

The option is called HD Audio Azalia Device.

The current setting is Enabled.

The setting to select is Disabled.

The key to save changes and exit varies by BIOS/UEFI firmware. In Figure 2-17, the key is F10 (the most common choice). However, a different BIOS/UEFI firmware dialog shown in Figure 2-16 uses F4.

# Lab 2-2: Check Fan and Voltage Levels

The PC Health Status menu is the most likely place to find this information. Figure 2-13 illustrates a typical dialog.

The CPU fan speed is 1394 RPM (rpm). The CPU voltage is listed as two values: CPU Vcore and CPU VCCSA. CPU Vcore is 1.224V, and the CPU VCCSA is 1.068V.

To exit without saving changes, use the Esc key.

# **Answers and Explanations to Review Questions**

- **1. A.** During startup, the BIOS program (or the more recent UEFI) is the first program to run and is responsible for starting the computer. The BIOS is stored on a ROM chip and is not volatile. The BIOS is not part of the MBR.
- **2. D.** When changes are made to the startup program in either the BIOS or the newer UEFI, those changes are stored on the CMOS chip.
- **3. A.** UEFI does support traditional Master Boot Record (MBR) hard drive partitioning and is also capable of working with the GUID Partition Table (GPT) and modern large hard drives. UEFI is also used by OS X.
- **4. B.** During startup, the BIOS program runs POST, which tests and initializes components such as memory, CPU, hard drives, optical drives, USB drives, and video cards and then reports any problems found.
- **5. C.** Restart the computer and open the startup settings. Disable the onboard audio before installing the new sound card and save the changes to CMOS.
- **6. D.** Secure Boot must be disabled when the user wants to install a different operating system.
- **7. A.** The UEFI display uses a mouse-driven GUI in addition to the keyboard navigation used by the BIOS.

- **8.** A. CMOS is a RAM chip that is used to store changes made to the startup program within the BIOS or UEFI. To edit the startup program, you should check the user's manual or restart the computer and watch the screen for instructions to enter the BIOS setup. In the diagram, pressing Del allows you to enter the startup program. Any changes made here may be saved in CMOS.
- **9.** E. The IP address is found in the Network and Sharing Center or through the command-line interface, not in the BIOS or UEFI.
- **10. B.** Quick Boot enables faster system startup by skipping the memory and drive tests when booting the computer. POST and CMOS are always involved in the boot process. The S3 power setting does not affect the boot process.
- **11. D**. ACPI replaced APM as the power management utility on modern computers. SATA is a type of hard drive. ATAPI is the standard for CDs and DVDs.
- **12.** C. An older traditional BIOS can support only a maximum hard drive size of 2.2 TB. To use the new 3 TB hard drive, you need to replace the motherboard with a newer one that supports UEFI (which supports up to 9.4 ZB hard drives).

13.

#### ROM/RAM/POWER Answers

Options	BIOS	UEFI	CMOS
ROM or RAM?	ROM	ROM	RAM
Requires Battery or No Power Source?	No power source	No power source	Requires battery

BIOS and UEFI are both stored on ROM chips and therefore are permanent and do not require an additional power source. CMOS is stored in RAM, which is volatile and requires a CMOS battery to provide a constant trickle of power to maintain its memory.

- **14.** A. 3; B. 5; C. 2; D. 4; E.1. Incorrect definitions: 6, 7.
- **15.** A. The BIOS program (or the newer UEFI program) is stored as permanent memory in ROM. To permanently change the programming for either of these chips, you must download a new program from the manufacturer and flash that program onto the BIOS or UEFI. Changes made to the CMOS chip, which is RAM, are temporary and will be lost if power is lost in the CMOS battery. POST and the MBR do not affect the contents of either the BIOS or the UEFI.



# Index

# **Symbols**

3-claw parts retrieval tools, 18
3TB hard drives and Windows file systems, 715
32-bit CPU architectures, 211
64-bit CPU architectures, 211
80 PLUS certification standard, power supplies, 322

absolute paths (folders/directories), 744

# A

AC Pwr Loss Restart, BIOS configuration, 36 accelerometers/screen orientation, 988 access denied messages (printers), troubleshooting, 653 account access (unauthorized), troubleshooting (mobile devices), 1123 Acer V5-571P laptop, components view, 10 ACL (Access Control Lists), 1036 ACPI (Advanced Configuration and Power Interface), BIOS configuration, 46 Action Center (Windows), 692 active listening (communication methods/professionalism), 906 Ad-Hoc wireless networks, device sharing, 411-412 adapters/ports, laptops, 512-514

# dial-up Internet connections, 474 USB ports, 257 Add Printer option (Windows), 395 administrator accounts (Windows), 1039 administrative shares Windows networks, 849 Windows security, 1041 administrative tools (Windows), 685-686, 756 Component Services, 769 Computer Management, 756 Data Sources (ODBC), 769 Device Manager, 757-763 Local Security, 769 MMC, 757, 788 MSCONFIG, 773-775 Performance Monitor, 763 Print Management, 768 Services (Services.msc), 764-765, 788 starting, 756 Task Manager, 770-773 Task Scheduler, 766-767 Windows Memory Diagnostics, 769 ADSL (Asynchronous DSL), 470 advertising (TCP/IP), 440 Aero desktop (Windows 7/Vista), 677-679 AFP (Apple Filing Protocol), 456 air (compressed), 20 environmental controls, 896

printers, 657

add-on cards

Socket AM3, 226-227 Socket AM3+, 227-228

air filter masks (safety),	Socket FM1, 228-229	multifunction devices	
893-894	Socket FM2, 229-230	configuring, 406	
air filtration enclosures	Socket FM2+, 230	installing, 400	
(environmental controls), 896	ZIF sockets, 240	printers	
Airplane mode (mobile	speeds, 206	configuring, 406	
devices), 641, 1001	virtualization, 49, 210	installing, 400	
AirPrint printer sharing	amperage versus wattage,	PRI updates, 1008	
service, 415	320	PRL updates, 1008	
all-in-one computers,	analog audio, 284-285	radio firmware, 1009	
components quick	analog displays versus	rooting, 987 screen calibration, 989-992	
reference, 11-15	digital displays, 357		
AMD CrossFire, multi-GPU configu-	analog Internet connections. See dial-up	screen orientation, 988	
ration, 133	Internet connections	SSO authentication, 1012	
AMD processors, 206	Android, 982, 985	virtual assistants, 995-996	
32/64-bit architectures, 211	APK, 996	VPN, 1010	
APU graphics, 214	apps, repairing, 1127	WEA, 997	
cache memory, 209-210	baseband updates, 1008	Wi-Fi calling, 993	
cooling  fanless cooling systems,	Bluetooth connectivity, 998, 1002-1005	wireless/cellular connectivity, 997	
235	commercial email provider	Airplane Mode, 1001	
fans, 231-232	configuration, 1008	hotspots, 999-1000	
heat sinks, 231, 234-235	configurations/settings,	tethering, 998	
liquid-based cooling	troubleshooting, 1119-1120	Android Help website, 22	
systems, 234	corporate/ISP email config-	Android Pay. See mobile payment services	
passive heat sinks, 235	uration,		
phase-change material/ thermal paste,	1006-1008	Android Samsung Galaxy smartphone, rear view,	
232-234	data synchronization,	13	
cores, 208	1010-1012	antennas	
EDB, 214	geotracking, 992-993	MIMO, 460-461	
installing, 241-243	Google Play Store, 987	over-the-air digital TV, 435	
integrated GPU, 214	GPS/location services, 992	repeaters, 485	
overclocking, 206-208	IMEI, 1009	Wi-Fi antenna connectors, laptops, 541 wireless network security, 1062	
removing, 240-241	IMSI, 1009		
sockets, 224	Launcher/GUI, 993-994		
mPGA sockets, 225-226	MiniUSB ports, 553		
quick reference chart, 215	mobile payment services, 997	antiglare filters (displays), 358	

antimalware software, 21, jailbreaking, 987 cloud printing, 413 1032-1033, 1134 Launcher/GUI, 993-994 defining, 15 mobile devices, 1053, 1125 Lightning connectors, 553 Google Play Store, 987 updates, 926 mobile payment services, iOS apps, updating, 1127 997 antistatic bags, 886 managing, Dock (OS X), antivirus software, 21, multifunction devices 939 1032-1033, 1134 configuring, 403 troubleshooting, 639, **Boot Virus Detection** 1116-1117 installing, 396-397 (Antivirus Boot Sector), antimalware, 1125 PRI updates, 1008 37 Apple Configurator, printers mobile devices, 1053 1130-1131 configuring, 403 updates, 926 app scanner, 1125 installing, 396-397 anycast IPv6 addressing, backups, 1129-1130 PRL updates, 1008 442 cameras, 1124 radio firmware, 1009 AP (Access Points), wireless Cell Tower Analyzer, network security, 1062 screen calibration, 989-992 1129 APIPA IP addresses, IPv4 screen orientation, 988 configurations/settings, addresses, 440 SDK, 996 1119-1121 APIPA/link-local addresses, SSO authentication, 1012 data transmission troubleshooting, 623 virtual assistants, 995-996 overlimit, 1123 **APK (Android Application** factory resets/clean virtual printers, 394-395 Packages), 996 installs, 1125-1126 VPN, 1010 Apple Configurator, Force Stop, 1128 WEA, 997 1130-1131 Google Sync, 1131 Wi-Fi calling, 993 Apple Help and Support bard resets, 1118-1119 website, 22 wireless/cellular connectivity, 997-1001 high resource utilization, Apple iOS, 982, 985-986 1124-1125 Apple iPad mini 2, rear Apple Store, 987 leaked personal files/data, view, 12 baseband updates, 1008 1122 Apple iPhone 6, rear view, Bluetooth connectivity, 12 microphones, 1124 998, 1002-1005 power drain, 1121 Apple MacBook Air laptop, commercial email provider components view, 11 restores, 1129-1130 configuration, 1008 Apple Pay. See mobile signal drops/weak signals, corporate/ISP email configpayment services 1121 uration, Applications tab (Task 1006-1008 slow data speeds, Manager), 771 1121-1122 data synchronization, 1010-1012 app scanner, mobile soft resets, 1118 devices, 1125 geotracking, 992-993 system lockouts, apps 1117-1118 GPS/location services, 992 Android apps, repairing, unauthorized account IMEI, 1009 1127 access, 1123 IMSI, 1009

Apple Store, 924, 987

unauthorized location tracking, 1123-1124	workstations,	user authentication, 1034, 1042
unauthorized root access,	configuring, 304-306	auto setting (NIC), 869
1123	beep codes, 573	autoranging multimeters,
uninstall/reinstall apps,	headsets, 554	588
1126-1127	microphones, 341-342, 542	AutoRun, disabling,
unintended Bluetooth pairings, 1122	mobile devices, trouble- shooting, 641	1048-1049 autoswitching power
unintended Wi-Fi connections, 1122	Onboard Audio, BIOS configuration, 35	supplies, 323
Wi-Fi Analyzer, 1128	riser cards, 148-149	В
Windows	sound cards, 127-129	
running apps in full-screen, 686	Sound icon (Control Panel), 823	backups battery backup (UPS) units,
side-by-side apps, 687	speakers	897-898
Windows Store, 987	custom PC configu-	Disk Utility (OS X),
apt-get command (Linux/	rations, 344	928-931
OS X), 946	mobile devices, 554	full backups, 923
areal density, hard disk	replacing in laptops, 535	incremental backups, 923
drives, 171	surround sound audio,	Linux, 929-931
arrays	home theater PC, 310	mobile devices, 1129-1130
Disk Management, adding	USB audio devices, 128	Registry, backing up before
arrays via, 781	audio connectors, mother-	editing, 790
mirrored arrays, 781	boards, 82-83	remote backups, mobile
RAID 5 arrays, 781-783	audio jacks	device security, 1052
spanned arrays, 781	analog audio, 284-285	scheduled backups,
striped arrays, 781	audio mini jacks, 284-285	922-923, 926-929
artifacting (video), trouble-	SPDIF (digital), 286	Time Machine (Mac OS),
shooting, 615-616 assigning drive letters (Disk	audio ports, BIOS configu- ration, 44	926, 930-931 Balanced power plan
Management), 780-781	AUP (Acceptable Use	(Windows power options), 819
attitude/confidence	Policies), 1037-1038	barcode readers, custom PC
(communication methods/profes-	authentication	configurations, 336-337
sionalism), 906 ATX (Advanced	authenticator applications, mobile devices, 1055	basebands, updating mobile devices, 1008
Technology Integrated)	authentication servers, 971	basic tools/equipment, 18
motherboards, 68-69, 72	biometrics, 1054	batteries
audio	multifactor authentication,	battery backup (UPS) units,
audio cards	1034, 1054	897-898
audio/video editing workstations, 305	SSO authentication and mobile OS, 1012	BIOS configuration, 43
gaming PC, 308		chargers, 555

CMOS batteries and	scheduled disk	boot settings, 40-42
motherboards, 79	maintenance, 923	Boot Up NumLock, 42
ESD, 519	system updates, 924	Boot Virus Detection
extra battery packs, 555	Mac OS maintenance	(Antivirus Boot
laptops, 515, 518-519	antimalware updates,	Sector), 37
mobile devices, 555, 636,	926	CD/DVD drives, 42
640-642	antivirus updates, 926	Fast Boot, 42
recycling, 890	driver updates, 926	Power Management
troubleshooting	firmware updates, 926	(Menu), 36
BIOS time/settings resets, 575-576	scheduled backups, 922-923, 926-929	quiet boot, 36 S1, 36
mobile devices, 640-642	system updates, 924	S3 standby, 36
BCD store, repairing, 1083	malware removal, 1135	Secure Boot, 42
BDXL drives, 164	security, 905, 1027	security, 50-51
beep codes, trouble-	System Restore, 803	setup passwords, 36
shooting, 572-573	workstation security, 1044	user/power-on passwords,
Belarc System Advisor	account management,	36
custom PC configurations,	1047-1048	virtualization, 36, 48-49
314	AutoRun, 1048-1049	WOL, 36
Windows upgrades, 697	data encryption, 1049	Write-Protect Boot
Berg power connectors,	passwords, 1045-1047	Sector, 37
USB card installations,	patches, 1049	CMOS settings, 33
	updates, 1049	automatic configuration,
best practices	bezels (plastic), replacing in	37-38
data recycling/repurposing	laptops, 533-534	quick reference guide,
low-level format versus standard format,	biometrics	34-37
1058	custom PC configurations,	configuration programs, 32-33
overwriting data, 1058	337	CPU Clock/frequency, 35
wiping hard drives, 1058	mobile devices, 1054	diagnostics, 57
laptops, repairing, 516-517	physical security, 1030,	exiting, 51-53
Linux maintenance	1054	Flash ROM BIOS versus
antimalware updates,	BIOS (Basic Input/Output System), 31	UEFI, 33
926	batteries/charging support,	Flash updates, 54-56
antivirus updates, 926	43	Hardware Monitor, 35, 47
driver updates, 926	boot sequence, 35	keyboards, 36
firmware updates, 926	Boot-Time diagnostic	Main menu, 38-39
patch management, 925	screen, 36	memory configuration, 35,
scheduled backups,	bootup	48
922-923, 926, 929	AC Pwr Loss Restart, 36	modems, 35
	boot sequence, 40-42	networks, 35

NIC, 872	upgrading	Blu-ray/DVD players. See
Onboard Audio, 35	Flash updates, 54-56	set-top boxes
parallel ports, 35	recovering from failed	BNC coaxial video connectors, 274, 281,
PnP OS, 36	updates, 56-57	434
ports	USB 3.0 function, 36	Bonjour printer sharing
audio ports, 44	USB function, 35	service, 414-415
Ethernet ports, 44	USB host adapters, 43	Boot Camp (Mac OS), 940,
legacy ports, 46	USB Legacy, 35	1088
SATA ports, 42-43	video cards, 130	boot drives, Windows, 725
power management, 46	BitLocker, Windows security, 1043	boot failures, trouble-
Primary VGA BIOS, 36	BitLocker To Go, Windows	shooting Linux, 1085-1087
processor configuration, 48	security, 1043	OS X, 1088
SATA drives, 37	black pixels, trouble-	
saving/discarding changes,	shooting, 615	Windows, 1082-1084 <b>Boot-Time diagnostic</b>
51-53	blackouts/brownouts,	screen, BIOS configu-
security, 36, 50-51	897-898	ration, 36
serial ports, 35	blank screen on bootup, troubleshooting, 574-575	BOOTMGR, 1082-1083
Settings menu, 39 shadowing, 36	blink codes, trouble-	BOOTREC command, 736,
Standard Features menu, 39	shooting, 572	740-741
system information,	Bluetooth	bootup
displaying, 39	Bluebugging, 1028	BIOS
troubleshooting	Bluejacking, 1028	boot security, 50-51
beep codes, 572-573	Bluesnarfing, 1028	boot sequence, 40-42
bootup failures, 600	connectivity (mobile OS),	boot settings, 40-42
error messages, 573-574	998, 1002-1005	Boot Up NumLock, 42
RAID arrays, 602	device sharing, 410	Boot Virus Detection
time/settings resets,	mice (pointing devices), pairing, 333-334	(Antivirus Boot Sector), 37
575-576	mobile devices, 553,	CD/DVD drives, 42
UEFI	638-639	Fast Boot, 42
advantages of, 33	security threats, 1028	quiet boot, 36
custom PC configu- rations, 314	smartphones, 551	Secure Boot, 42
vations 314		
		Write-Protect Boot
Flash ROM BIOS	unintended pairings, troubleshooting (mobile	Sector, 37
Flash ROM BIOS versus, 33	unintended pairings,	Sector, 37 boots to safe mode
Flash ROM BIOS versus, 33 passwords, 1046	unintended pairings, troubleshooting (mobile devices), 1122 wearable technology	Sector, 37 boots to safe mode (Windows), trouble-
Flash ROM BIOS versus, 33 passwords, 1046 troubleshooting, 1105	unintended pairings, troubleshooting (mobile devices), 1122 wearable technology devices, 551	Sector, 37 boots to safe mode (Windows), trouble- shooting, 1096
Flash ROM BIOS versus, 33 passwords, 1046	unintended pairings, troubleshooting (mobile devices), 1122 wearable technology	Sector, 37 boots to safe mode (Windows), trouble-

troubleshooting	eSATA interfaces, 270	calibrating
blank screen on bootup,	fiber-optic cabling, 426-427	inkjet printers, 382-383
574-575	Internet connections,	screens, 989-992
booting to incorrect	469-470	camcorders, custom PC
devices, 576	managing (personal safety),	configurations, 343
bootup failures, 600	893	cameras
hard drives, 602	network cable/connectors,	digital cameras
Windows, 698		custom PC configu-
botnet/zombie attacks, 1026	plenum cabling, 435	rations, 339-340
BRI (Basic Rate Interface), ISDN Internet	PVC cabling, 435	RAW photos, 341
connections, 480	riser cabling, 436 SATA interfaces, 270	mobile devices, trouble-
bridges, 484	,	shooting, 1124
brightness/lumens	TP cabling	smart cameras, character- istics of, 551
(displays), 358	grades of, 428	smartphones, 11
brownouts/blackouts,	RJ-11 connectors, 431-432	tablets, 11
897-898	R7-45 connectors,	capacitors (power supplies),
brute force attacks, 1027	431-432	troubleshooting, 583,
BSOD (Blue Screen of	STP cabling, 428	586-587
Death), troubleshooting,	T568A (EIA-568A)	card brackets, 18
588, 603, 1078-1081, 1089	standard, 429-431	card readers
buffered (registered)	T568B (ELA-568B)	flash card readers, 181-183
memory, 107	standard, 429	laptops, 10
burn-ins (ghost images),	UTP cabling, 429	printers and, 182
troubleshooting, 619-620	troubleshooting	card screw kits, 18
burning smells/smoke,	blank screen on bootup,	case covers, replacing in
troubleshooting, 585	574-575	laptops, 533-534
bus speeds, motherboards, 84	RAID arrays, 602	case screw kits, 18
	read/write failures, 596	Category view (Control
business card stock, inkjet printers, 381	USB	Panel), 805-807
<b>F</b>	adapter kits, 262-265	CD (CHDIR) command, 736, 744-745
C	header cable connectors, 256	cd command (Linux/OS X),
•	caching (hard drives)	942
cable locks (physical	cache size, 171	CD drives, 162-164
security), 547, 1030	memory, 209-210	CD/DVD
cabling	printer security, 416	burning
cable/wire strippers, 20,	CAD/CAM/graphic	CDFS, 166
488, 627	design workstations,	Live File System, 166
cable testers, 20, 490, 627	configuring, 302-303	Mac OS X, 168
coaxial cabling, 433-435		,

UDF, 166	South Bridge chips, 78-79	OneDrive cloud storage
Windows, 165-168	troubleshooting, 597	(Windows), 688-689
CD/DVD drives, BIOS	CHKDSK command,	PaaS, 967-968
configuration, 42	609-611, 753	printing, 412-413
retrieiving files via Remote Disc (OS X), 939	data recovery software, 612-613	private cloud computing, 968
CD-ROM boot method, Windows bootup, 698	hard disk diagnostics, 611-612	public cloud computing, 968
Cell Tower Analyzer,	CHKDSK** command, 736	rapid elasticity, 969
mobile devices, 1129	chmod command (Linux/	resource pooling, 969
cellular/wireless connec-	OS X), 944	SaaS, 966
tivity	chown command (Linux/OS	CMD (COMMAND), 788,
cellular/wireless cards, installing, 142-145	X), 944	791
data usage, troubleshooting (mobile devices), 1123	CIDR (Classless Inter-Domain Routing), IPv4, 439	CMD.EXE, starting command prompt sessions in Windows,
mobile OS, 997	CIFS (Common Internet	737-739
Airplane Mode, 1001	File System), 455	CMOS (Complementary
hotspots, 999, 1000	clean installs/factory	Metal Oxide
tethering, 998	resets, mobile devices,	Semiconmductors)
WWAN connections,		batteries, motherboards, 79
Windows networks, 855	cleaning	BIOS configuration, 33
certificates of destruction	inkjet printers, 380	automatic configuration,
(security), 1057	laser printers, 377	37-38
certifications (OS), defining,	thermal printers, 388	quick reference guide, 34-37
16	clicking noises, trouble- shooting, 599	troubleshooting
chain of custody, addressing prohibited content/	closed-source OS	BIOS time/settings
activity, 900	IOS, 985-986	resets, 575-576
Change Drive Letters	Windows 10 Mobile, 986	bootup failures, 600
and Paths (Disk	cloud computing	CMYK devices. See inkjet
Management), 780-781	community cloud	printers
charging support	computing, 969	coaxial cabling, 433-435
(batteries), BIOS config- uration, 43	data synchronization,	collating (printing), 401
charms (Windows 8/8.1),	1011-1012	color, printers, 374
690-691	hybrid cloud computing,	calibrating, 377
chipsets	968	troubleshooting color prints
motherboards, 77-79	IaaS, 968	in wrong print color,
Mueller, Scott, 77-78	iCloud (OS X), 937-938	653
North Bridge chips, 78-79	measured services, 969	color patterns (video), troubleshooting, 616
2 1 /	on-demand, 969	troubleshooting, 010

Command/? command, /3/, 755	EX11 command, 136, 755	907-908
command-line tools (networks)	EXPAND command, 737, 755	proper language, 906 punctuality, 907
network troubleshooting  IFCONFIG, 628-630	FORMAT command, 736, 745-748	social media/texting, 907-908
IPCONFIG, 627-629 NBTSTAT, 627, 631	GPRESULT command, 736, 754	community cloud computing, 969
NET, 627, 632 NETDOM, 627,	GPUPDATE command, 736, 753 HELP command, 736,	compatibility errors (Windows), trouble- shooting, 1093
632-633 NETSTAT, 485, 489	755 MD (MKDIR)	compatibility IPv6 addressing, 442
NSLOOKUP, 627, 633 PING, 627-628 TRACERT, 627, 631	command, 736, 744 RD (RMDIR) command, 736, 744	Compatibility mode (Windows), 681-684
Windows  administrative privileges,	ROBOCOPY command, 736, 749-750	Component Services, 769 component video connectors, 274
737 BOOTREC command,	SFC command, 752 SFC** command, 736	components, handling/ storing, 884-885
736, 740-741 CD (CHDIR) command, 736, 744-745	SHUTDOWN command, 736, 741-743	antistatic bags, 886 ESD (grounding) straps, 886-887
CHKDSK command, 753	standard privileges, 737 TASKKILL command,	ESD mats, 888 self-grounding, 888-889
CHKDSK** command, 736 Command?/ command,	736, 740 TASKLIST command, 736, 743-744	composite video connectors, 274, 280
737 Command/? command,	wildcards, 739	compressed air, 20, 657, 896
755 command prompt	XCOPY command, 736, 748-749	CompTIA A+ web page, 22 CompTIA Six-Step
sessions, starting with CMD.EXE, 737-739	command prompt (Windows), 747-748, 1116	Troubleshooting Theory, 17
COPY command, 736, 748	commercial software licenses, 902	Computer Management, 756
DEL* command, 736, 745	communication methods/ professionalism	confidence/attitude (communication methods/profes-
DIR command, 736, 754 DISKPART command, 751	active listening, 906 attitude/confidence, 906	sionalism), 906 confidential/private
DISKPART** command, 736	avoiding distractions, 907 cultural sensitivity, 907	customer material, communication methods/profes- sionalism, 908

configuring BIOS	processor configuration, 48	Linux, 405 OS X, 403
AC Pwr Loss Restart, 36	quiet boot, 36	Windows, 401-402
audio ports, 44	S1, 36	non-compliant systems,
automatic configuration,	S3 standby, 36	1027
37-38	SATA drives, 37	PC custom configurations
batteries/charging	SATA ports, 42-43	analog displays, 357
support, 43	saving/discarding	audio/video editing
boot sequence, 35	changes, 51-53	workstations,
boot settings/sequence,	security, 50-51	304-306
40-42	serial ports, 35	barcode readers, 336-337
Boot-Time diagnostic	Settings menu, 39	Belarc System Advisor,
screen, 36	setup passwords, 36	314
Boot Virus Detection (Antivirus Boot	shadowing, 36	biometric devices, 337
Sector), 37	Standard Features menu,	BIOS/UEFI setup, 314
CD/DVD drives, 42	39	camcorders, 343
CMOS settings, 33-38	USB 3.0 function, 36	data projectors, 350-351
configuration programs,	USB function, 35	Device Manager utility, 314
32-33	USB host adapters, 43	digital cameras, 339-340
CPU Clock/frequency,	USB Legacy, 35	9
35	user/power-on passwords,	digital displays, 357
displaying system	36	digitizers, 338
information, 39	virtualization, 36, 48-49	display settings, 352-358
Ethernet ports, 44	WOL, 36	game pads/joysticks, 337-338
Hardware Monitor, 35, 47	Write-Protect Boot Sector, 37	gaming PC, 307-309
keyboards, 36	displays	graphic/CAD/CAM
legacy ports, 46		design workstations,
Main menu, 38-39	antiglare filters, 358 brightness/lumens, 358	302-303
memory configuration,	Control Panel, 810-812	home server PC,
35, 48	<i>'</i>	313-314
modems, 35	frame rates, 357 privacy filters, 358	home theater PC, 310-311
networks, 35	refresh rates, 356-357	keyboards, 335
Onboard Audio, 35	resolution, 352-356	KVM switches, 346
parallel ports, 35	firewalls, Windows	LCD displays, 349-350
PnP OS, 36	networks, 865	mice (pointing devices),
power management, 46	MSCONFIG, 773-775	333-334
Power Management	multifunction devices	microphones, 341-342
(Menu), 36	Android, 406	MIDI-enabled devices,
Primary VGA BIOS, 36	iOS, 406	348
	,	

motion sensors, 338	connectors, 20	System properties sheet,
OLED displays, 352	coaxial cabling	814
plasma displays, 350	BNC connectors, 434	performance settings, 816-817
power supplies, 317-332	F-connectors, 434	virtual memory,
processor information/	splitters, 435	816-817
virtualization readiness, 316-317	TP cabling	troubleshooting options,
scanners, 336	RJ-11 connectors,	824
set-top boxes, 347-348	431-432	CONVERT.EXT,
SiSoftware Sandra, 315	RJ-45 connectors, 431-432	converting file systems
smart card readers, 339	content filtering/parental	(Windows), 716
smart TV, 346	controls, SOHO network	convertible 2-1, trouble- shooting no image on
	security, 1065	screen, 614
speakers, 344 standard thick clients,	continuous reboots,	cooling systems
311	troubleshooting, 577	gaming PC, 308-309
System Information	Control Panel (Windows),	laptops, replacing in, 540
utility, 314	804	copier media, laser printers,
thin clients, 312	applets, finding, 807	378
touchpads, 339	Category view, 805-807	<b>COPY</b> command, 736, 748
touchscreens, 345	configuring, 810-812	copy protection, DVI video
virtualization	Devices and Printers folder, 822	connectors, 276
workstations, 306-307	display settings, 810-812	cores (CPU), 208
	Folders Option, 812-814	corporate/ISP email, mobile device configuration,
webcams, 342-343	HomeGroup (Windows	1006-1008
printers  Android, 406	7/8/8.1/10) feature, 822	Cortana. See virtual
iOS, 406	Icon views, 807	assistants
Linux, 405	Internet Options icon,	cp command (Linux/OS X),
OS X, 403	824-825	943
Windows, 401-402	power options, 818-820	CPU (Central Processing
connectionless sessions. See	Programs and Features,	<b>Units)</b> AMD CPU
UDP sessions	821-822	
connectivity	properties sheets, 809	32/64-bit architectures, 211
mobile devices, 638-639	shortcuts to Control Panel functions, 809	APU graphics, 214
networks, troubleshooting	Sound icon, 823	cache, 209-210
intermittent connectivity,	starting, 805	cooling, 231-235
625	switching views, 807	cores, 208
limited/local connectivity,	,,,,,,,,,,,,,,	EDB, 214
623-624 no connectivity, 622-623		fanless cooling systems, 235

fans, 231-232 heat sinks, 231, 234-235	installing, 238-240 integrated GPU,	cultural sensitivity (communication methods/profes-
installing, 241-243 integrated GPU, 214	211-213 LGA 775 sockets, 219	sionalism), 907
liquid-based cooling systems, 234	LGA 1150 sockets, 222-223	custody, chain of, 900 customer interaction, communication
mPGA sockets, 225-226 overclocking, 206-208 passive heat sinks, 235 phase-change material/ thermal paste, 232-234	LGA 1151 sockets, 224  LGA 1155 sockets, 221-222  LGA 1156 sockets, 220-221  LGA 1366 sockets, 220	methods/profes- sionalism, 907-908 custom PC configurations audio/video editing workstations, 304-306 barcode readers, 336-337
removing, 240-241 Socket AM3, 226-227 Socket AM3+, 227-228 Socket FM1, 228-229 Socket FM2, 229-230 Socket FM2+, 230 socket quick reference chart, 215 sockets, 224-225	LGA 2011 sockets, 216, 223-224 LGA sockets, 216 liquid-based cooling systems, 234 overclocking, 206-208 passive heat sinks, 235 phase-change material/ thermal paste, 232-234	Belarc System Advisor, 314 biometric devices, 337 BIOS/UEFI setup, 314 camcorders, 343 data projectors, 350-351 Device Manager utility, 314 digital cameras, 339-340 digitizers, 338 displays
speeds, 206 virtualization, 210 ZIF sockets, 240 cores, virtualization	removing, 237-238  socket quick reference  chart, 215  speeds, 206	analog versus digital, 357 antiglare filters, 358
workstations, 307 Intel CPU, 206 32/64-bit architectures, 211 cache memory, 209-210 code names, 218 cooling, 231-235	virtualization, 210 laptops, replacing in, 537-538 sockets, motherboards, 77 troubleshooting beep codes, 573 overheating, 570, 597	brightness/lumens, 358 frame rates, 357 privacy filters, 358 refresh rates, 356-357 resolution, 352-356 game pads/joysticks, 337-338 gaming PC, 307-309
cores, 208 fanless cooling systems, 235 fans, 231-232 HD Graphics, 211-213 heat sinks, 231, 234-235 Hyper-Threading (HT Technology), 210	Windows, 674 crash screens, trouble- shooting, 588, 603, 1078 credit card readers, 556 crimpers, 20, 488, 627 CRT displays, recycling, 891	graphic/CAD/CAM design workstations, 302-303 home server PC, 313-314 home theater PC, 310-311 keyboards, 335 KVM switches, 346 LCD displays, 349-350

mice (pointing devices), 333-334	D	DDR3 SDRAM (Double Data Rate 3 SDRAM),
microphones, 341-342	data	103-105, 108-109
MIDI-enabled devices, 348	cellular usage, trouble-	DDR4 SDRAM (Double
motion sensors, 338	shooting (mobile	Data Rate 4 SDRAM), 105, 109
OLED displays, 352	devices), 1123	dead pixels, trouble-
plasma displays, 350	destruction/disposal,	shooting, 615
power supplies, 317	1056-1057	dead shorts, trouble-
calculating requirements,	encryption, workstation security, 1049	shooting, 570
321-322	privacy, 415-416	debris/dust (environmental
connectors, 323-328	recovery software, 612-613	controls), 896
form factors, 323-328	recycling/repurposing	DEFRAG, 1110 defragmenting hard disks,
multivoltage power supplies, 322	low-level format versus	607-609
rating, 318-320	standard format, 1058	degaussing, data
removing/replacing, 328-332	overwriting data, 1058	destruction/disposal (security), 1057
processor information/	wiping hard drives, 1058	DEL* command, 736, 745
virtualization readiness, 316-317	speeds (slow), trouble- shooting (mobile	deleting files via rm command (Linux/OS X),
scanners, 336	devices), 1121-1122	943
set-top boxes, 347-348	synchronization, mobile OS, 1010-1012	desktop PC
SiSoftware Sandra, 315	theft, preventing, 548	basic tools/equipment, 18
smart card readers, 339	transmission overlimit,	components, 4
smart TV, 346	troubleshooting (mobile	front view of PC, 6
speakers, 344	devices), 1123	interior view of PC, 8
standard thick clients, 311	data projectors	quick reference, 13-15
System Information utility,	custom PC configurations,	rear view of PC, 7
314	350-351	front view, 6
thin clients, 312	DLP projectors, 351	interior view, 8
touchpads, 339	LCD projectors, 350-351	laptops versus, 9-10
touchscreens, 345	Data Sources (ODBC), 769	rear view, 7
virtualization workstations, 306-307	DC jacks, replacing in laptops, 531	desktops applications, standard thick
webcams, 342-343	dd command (Linux/OS X),	client configuration,
cutting tools, 487	946	311
	DDR SDRAM (Double	data synchronization, 1012
	Data Rate SDRAM), 102-104, 108	multiple desktops, working with (OS X), 936
	DDR2 SDRAM (Double Data Rate 2 SDRAM),	troubleshooting, 614

102-104, 108

Window networks, 852-853

dictionary attacks, 1027

DIR command, 736, 754

difficult customers/ situations (communication methods/ professionalism), 907-908 digital cameras custom PC configurations, 339-340 installing, 340 RAW photos, 341 digital displays versus analog displays, 357 digital security ACL, 1036 antimalware, 1032-1033 antivirus software, 1032-1033 directory permissions, 1035 disabling ports, 1036 DLP, 1036 email filtering, 1036 firewalls, 1033-1034 geofencing, 1034 multifactor authentication, 1034 passwords, 1034 smart cards, 1036 trusted/untrusted software sources, 1036 user authentication, 1034 VPN, 1035 digitizers custom PC configurations, 338 routers, 467 laptop displays, 543 dial-up Internet dim images, troubleconnections shooting, 617 creating, 476-477 DIMM (Dual In-Line modems, 474-475 Memory Modules), requirements for, 475-476 107-109, 112-115

directories (files/folders) absolute paths, 744 block file copy/conversion, 946 changing, 942 file ownership, 944 file permissions, 944 copying files, 943 displaying name of current directory, 943 listing contents of, 726 moving files, 943 ownership, 944 permissions, 1035 relative paths, 745 dirt/dust and overheating, troubleshooting, 581 disabling AutoRun, 1048-1049 devices with Device Manager, 762 ports, 1036, 1065 disassembling mobile devices cable/screw locations, 642 manufacturer resources. 643 organizing parts, 643 tools/toolkits, 644 disconnecting power supplies, 323, 328-331 disk maintenance Disk Utility (OS X), 931 Linux, 932 Disk Management adding arrays, 781 Change Drive Letters and Paths, 780-781

Drive Status, 775

Extend Volume, 778

Initialize Disk, 777

mounting hard drives,	LCD displays	touchscreens
779-780	custom PC configu-	custom PC configu-
New Simple Volume, 777	rations, 349-350	rations, 345
Shrink Volume, 778	IPS display panels, 541	gestures/touches in OS
splitting partitions, 779	IPS displays, 349	X, 938
DISKPART command, 751	laptops, 540, 541	troubleshooting
DISKPART** command, 736	LCD data projectors, 350-351	artifacting, 615-616 blank screen on bootup,
Disk Utility (OS X)	LCD-LED displays, 350	574-575
backups, 928-929	LED display panels, 541	burn-ins (ghost images),
disk maintenance, 931	replacing in laptops, 529	619-620
image recovery, 931	TN display panels, 541	color patterns, 616
DisplayPort video	TN displays, 349	crash screens, 588, 603, 1078
connectors, 274, 277-278	LCD-CCFL displays, 350,	
displays (screens)	540, 543, 891	dead pixels, 615
analog displays, 357	mobile devices, 529-531	dim images, 617, 634
audio/video editing workstations, 305	multiple displays, trouble- shooting	distorted geometery, 618 distorted images, 617
calibrating, 989-992	Linux, 1102-1103	flickering images, 617,
configuring, 810-812	OS X, 1101-1102	634-635
CRT displays, recycling,	Windows, 1098-1100	no image on screen, 614, 634
891	OLED displays	oversized images/icons,
custom PC configurations, 345	custom PC configu- rations, 352	620-621
digital displays, 357	laptops, 541	pin wheels, 588, 603
glare, 358	orientation, 988	VGA mode, 613-614
laptops	plasma displays, custom PC	distractions, avoiding (communication
digitizers, 543	configurations, 350	methods/profes-
inverters, 543	screen locks, mobile	sionalism), 907
LCD displays, 540-541	devices, 1050-1051	DLL (Dynamic Link
microphones, 542	screensavers, 1045	Library), troubleshooting
OLED displays, 541	settings, configuring	missing DLL messages, 1092
replacing in, 529-531	antiglare filters, 358	DLP (Data Loss
rotating/removable	brightness/lumens, 358	Prevention), 351, 1036
screens, 549	frame rates, 357	DMZ (Demilitarized
webcams, 542	privacy filters, 358	Zones), SOHO wired/
Wi-Fi antenna	refresh rates, 356-357	wireless routers, 466
connectors, 541	resolution, 352-356	DNAT (Destination
	sharing, 933	Network Address Translation). See ports, forwarding

printing, 401

DNS (Domain Name Service), 454, 970	duplexing assemblies, laser printers, 370	client-side IP addresses, 447-449
Dock (Mac OS), 939	dust/debris (environmental	TCP/IP alternate configu-
docking stations	controls), 896	ration, 446-447
laptops, 546-547	dust/dirt and overheating,	TCP/IP user-configured
mobile devices, 555	troubleshooting, 581	advanced settings, 450
smartphones, 555	DVD boot method, Windows bootup, 698	_
tablets, 555	DVD/Blu-ray players. See	E
documents	set-top boxes	T. 1 ##4
incinerating, 1057	DVD/CD	E-readers, 551
prohibited content/activity,	burning	ECC (Error-Correcting Code) and memory, 106
addressing, 900	CDFS, 166	EDB (Execute Disable
security, 1030	Linux, 168	Bits), AMD processors,
shredding, 1030, 1057	Live File System, 166	214
domain networking,	Mac OS X, 168	editing
Windows networks, 844	UDF, 166	audio/video editing
doors, locking (physical	Windows, 165-168	workstations,
security), 1029	drives, 162-164	configuring, 304-306
dot-matrix printers, 389-391	BIOS configuration, 42	text, 946
	• 0	education (security),
double-sided (duplex) printing, 401	laptops, 9	1037-1038
double-sided memory	retrieving files via Remote Disc (OS X), 939	EFS (Encrypting File System), Windows
modules, 111	DVI video connectors,	security, 1043-1044
drive mapping, Windows	274-275, 277-279	electrical fire safety, 892
networks, 847	copy protection, 276	electrical testing,
Drive Status (Disk	DVI to HDMI adapter	multimeters, 588-592
Management), 775	cables, 283	electrical/system testing
driver files, 21	Thunderbolt interfaces and,	tools, 19
drivers	282	electromagnetic degaussers,
updates, 926	DVI-I video connectors,	data destruction/disposal
video drivers, 131, 134	283-284	(security), 1057
DRM (Digital Rights	DXDIAG (DirectX	email
Management), 901	Diagnostics), 788, 801	data synchronization, 1012
DSL (Digital Subscriber	dye-sublimation photo printers, 387	encryption, 1008
Line) Internet	•	exchange server
connections, 470-473	dynamic IP addressing, 444	connections, 1007
dual-channel RAM configu- rations, 109	client-side DHCP settings, 445-446	filtering, 1036
duplex (double-sided)	client-side DNS addresses,	IMAP connections, 1007

447-450

mobile device configuration	humidity, 896	app scanner, 1125
commercial email	MSDS, 894-895	backups, 1129-1130
provider configu-	power surges and surge	BIOS/UEFI, 1105
ration, 1008	suppressors, 897-898	Cell Tower Analyzer,
corporate/ISP email, 1006-1008	sags, 898	1129
data synchronization,	temperature, 896	command prompt
1012	vacuum systems, 896	(Windows), 1116
troubleshooting, 640	ventilation, 896	DEFRAG, 1110
POP3 email accounts,	EP (Electrophotographic	factory resets/clean installs, 1125-1126
1006-1008	Process). See laser printers; lasers, imaging	Force Stop, 1128
embedded systems, 972-973	process	Google Sync, 1131
eMMC (Embedded	equipment/tools	logs (Windows), 1105
Multimedia Cards), 186	Administrative Tools	MSCONFIG, 1110
emulators, 959, 963-964	(Windows), 685-686	REGEDIT, 1111
encryption	basic tools, 18	REGSVR32, 1110
data, workstation security, 1049	mobile devices,	repair discs (Windows),
email, 1008	disassembling, 644	1108
full device encryption,	networking tools, 19	restores, 1129-1130
mobile devices, 1054	cable strippers, 20, 488, 627	Safe Mode, 1111-1115
Wi-Fi	cable testers, 490	SFC (Windows), 1105
WEP, 461-462	crimpers, 488	System Recovery
WPA, 461-462	cutting tools, 487	Options (Windows),
WPA2, 462-463	loopback plugs, 491	1107-1108
WPS, 462	multimeters, 489	uninstall/reinstall apps, 1126-1127
wireless network security,	punchdown tools, 489	uninstall/reinstall/repair
1060-1061	tone generator and probe	tools, 1116
WPA, 1060-1061	kits, 489	Wi-Fi Analyzer, 1128
end-user policies, 905	Wi-Fi analyzers,	Windows PE, 1109
enterprise software licenses,	491-492	error-checking hard drives,
903	printer maintenance tools,	609-613
entry control rosters (physical security), 1032	20	error codes, printers,
environmental controls, 894	software/OS, 21	655-656
air filtration enclosures, 896	spare parts, 21-22	eSATA (External Serial ATA) interfaces, 267-268
battery backup (UPS) units,	system/electrical testing tools, 19	cabling, 270
897-898	troubleshooting tools	hot-swapping, 271
blackouts/brownouts,	antimalware, 1125	eSATA drives, 177-178
897-898	Apple Configurator,	
compressed air systems, 896	1130-1131	
dust/debris, 896		

Discharge)	USB cards, 136-138	drives), troubleshooting,
batteries, 519	video capture cards, 146	604-605
protecting against, 884-885	video cards, 129-130	external modems, dial-up
antistatic bags, 886	AMD CrossFire multi-GPU configu-	Internet connections,
ESD (grounding) straps,	ration, 133	474-475
886-887	BIOS configuration, 130	eyebrow tweezers, 18
ESD mats, 888	installing, 134, 148, 151	_
self-grounding, 888-889	installing drivers, 134	F
Ethernet	NVIDIA SLI	<del></del>
device sharing, 408-410	multi-GPU configu-	F-connectors, coaxial cabling, 434
legacy 10Mbps coaxial cable	ration, 133	factory recovery partitions
standards, 433	removing, 131-133	(Windows), 723
PoE, 487	removing drivers, 131	factory resets/clean
ports, BIOS configuration, 44	wireless/cellular cards, 142-145	installs, mobile devices, 1125-1126
Thin Ethernet, 433	expansion slots (mother-	faded prints (printers),
Wi-Fi network standards,	boards)	troubleshooting, 646-647
458-460	MiniPCIe slots, 76	failed logins, mobile device
<b>EULA (End-User License</b>	MiniPCI slots, 76	security, 1052
Agreement), 901	PCIe slots, 73-76, 126	fan connectors, mother-
Event Viewer (Windows),	PCI slots, 72, 75, 126	boards, 81-82
1134	PCI-X slots, 73-76	fanless cooling systems, 235
exchange servers, email connections, 1007	EXPLORER, 788	fans
	displaying drive contents,	CPU, 231-232
exFAT (FAT64) file system (Windows), 713-714	794, 797-798	installing, 583
<b>EXIT command, 736, 755</b>	displaying files/folders,	replacing, 583
EXPAND command, 737,	797-798	troubleshooting, 578-579
755	File Explorer (Windows 8/8.1/10), 796-797	dust/dirt, 581
expansion cards, 126	Libraries (Windows	installing/replacing fans,
FireWire cards, 137	7/8/8.1/10), 798-799	583
modem cards, 140-141	Windows Explorer	spinning fans, no power to other devices, 584
motherboard card-retention mechanisms, 133	(Windows Vista/7), 794-795	Fast Boot, BIOS configu-
network cards, 135	exposed personal files/data,	ration, 42
riser cards, 148-151	troubleshooting (mobile	FAT32 file system
sound cards, 127-129	devices), 1122	(Windows), 713
storage cards, 140	ExpressCards, 508-509	FAT64 (exFAT) file system (Windows), 713-714
Thunderbolt cards, 138-140	extenders, 485	fiber Internet connections,
TV tuner cards, 145-146	Extend Volume (Disk Management), 778	477-478
1 v tuiici carus, 177-170	(vianagement), //8	

Management), 778

fiber-optic cabling, 426-427

File Explorer (Windows 8/8.1/10)	Windows networks, 862-863	copying files, 943
EXPLORER and, 796-797	configuring, 865	folders, 1040
formatting hard drives, 746	enabling/disabling	displaying name of current
file servers, 970	firewalls, 864	folder, 943
file systems (Windows), 712	exceptions, 864	Folder Options (Control
3TB hard drives and, 715	FireWire cards, 137	Panel), 812-814
converting via CONVERT.	FireWire drives, trouble-	listing contents of, 941
EXT, 716	shooting unrecognized drives, 600	moving
exFAT (FAT64), 713-714	FireWire ports, 265-266	files, 943
FAT32, 713	firmware	folders, 1040
full formatting, 717	defining, 16	relative paths, 745
NTFS, 714-715	importance of	removing (deleting) files,
quick formatting, 717	understanding, 16	943
files	SOHO wired/wireless	sharing, 845-846, 1041-1042
associations (Windows),	routers, 468	system folders, 1042
troubleshooting, 1096 contents, displaying via	UEFI, 31-34	UNC, 848-849
EXPLORER, 797-798	updates, 926, 1065-1066	Windows security,
copying, 1040	Flash	1040-1042
managing, 938-939	card readers, 181-183	Force Quit feature, 934-935
moving, 1040	drives, 179-180, 584	Force Stop (mobile
opening, troubleshooting,	memory, 511	devices), 1128
1096	cards, 179-180	FORMAT command, 736, 745-748
sharing, 313, 846,	formatting devices, 746	
1041-1042	updates, BIOS, 54-56	formatting hard drives, 746
system files, 1042	Flash ROM BIOS versus UEFI, 33	frame rates (displays/video), 357
Windows security, 1040-1042	flickering images, trouble-	frames/plastics, replacing in
filtering	shooting, 617	laptops, 533-534
email, 1036	fluorescent (LCD-CCFL)	front/top-panel connectors,
privacy filters (physical	display panels, 540, 543	motherboards, 82-83
security), 1032	FM radio chips and mobile	frozen systems (mobile
Finder (Mac OS), 938	OS, 1009	devices), trouble- shooting, 641
finding mobile devices,	folders (directories)	FTP (File Transfer
1051	absolute paths, 744	Protocol), 452-453
fire safety (electrical), 892	block file copy/conversion, 946	full backups versus
firewalls, 484, 1033-1034		incremental backups,
mobile devices, 1055	changing, 942 file ownership, 944	923
SOHO network security,	file permission, 944	full device encryption, mobile devices, 1054
1064	Juc permission, FTT	modile devices, 1037

full duplex setting (NIC), 869 fuser assemblies, laser printers, 370

## G

**G-Sensor** calibration (Android), 989-990 gadgets (Windows Vista),

#### game pads/joysticks

custom PC configurations, 337-338

mobile devices, 554

gaming PC, 307-309

gateways, TCP/IP, 451

General tab (MSCONFIG), 774

geofencing, 1034

geotracking, 992-993

gestures/touches (OS X support), 938

ghost cursors (mobile devices), troubleshooting, 636

ghost images (printers), troubleshooting, 647

Ghostscript, virtual printers, 395

gigabit NIC, home server PC configurations, 314

glare (displays), 358

global unicast IPv6 addressing, 442

**GMCH** (Graphics Memory Controller Hubs). See North Bridge chips

goggles (safety), 893

Google Play Store, 987

Google Sync, 1131 GPRESULT command, 736, 754

## **GPS** (Global Positioning Systems), 992

characteristics of, 552 troubleshooting, 641

**GPT (GUID Partition** Table) partitions, Windows partitioning, 709-710

**GPU** (Graphics Processing Units), gaming PC, 308

GPUPDATE command, 736, 753

graphic/CAD/CAM design workstations, configuring, 302-303

grep command (Linux/OS X), 941

## grounding

grounding equipment, 882-883

grounding (ESD) straps, 886-887

self-grounding, 888-889

GRUB/LILO (Linux), troubleshooting, 1096

guest accounts (Windows), 1039

**GUI** (Graphical User Interfaces), troubleshooting, 1104

**GUI/Launcher** (smartphones), 993-994

Guttman, Peter, 1058

gyroscopes/screen orientation, 988

# Н

half duplex setting (NIC),

#### hard drives, 169

3TB hard drives and Windows file systems, 715

areal density, 171

arrays

adding arrays (Disk Management), 781 mirrored arrays, 781 RAID 5 arrays, 781-783 spanned arrays, 781

striped arrays, 781

assigning/changing drive letters (Disk Management), 780-781

audio/video editing workstations, 305

#### caching

printer security, 416 size, 171

data destruction/disposal, 1057

defragmenting, 607-609

displaying contents of via EXPLORER, 794. 797-798

error-checking, 609-610

data recovery software, 612-613

hard disk diagnostics, 611-612

external drives, 170

formatting, 746

internal drives

form factors, 170 installing, 172-176

laptops, 9, 521-524

maintenance, 931-932 mapping, Windows networks, 847 mounting (Disk Management), 779-780 optical drives, 172-176 partitioning Extend Volume (Disk Management), 778 Shrink Volume (Disk Management), 778 splitting (Disk Management), 778	loud clicking noises, 599 OS not found errors, 601 overheating, 597 partitioning, 598 PATA drives, 603-605 read/write failures, 596 Recycle Bin, 606 SATA drives, 597-600, 603-605 screwdrivers, 604 soft clicking noises, 599 SSD, 599-600	Hibernate option (Windows power options), 818  High Performance power plan (Windows power options), 819  HomeGroup feature (Control Panel), 822  HomeGroup networks (Windows) creating, 842  joining, 843, 846  printer sharing, 850  shares, 845-846
troubleshooting, 598 Windows, 707-711, 723 PATA drives, trouble- shooting, 603-605	TRIM command, 599 Windows-based disk tools, 606 wiping, 1058	home server PC, configuring, 313-314 home theater PC, configuring, 310-311
portable hard drives, troubleshooting intermittent failures, 584	hard resets, trouble- shooting, 1118-1119 hardware defining, 15	hot-swapping drives, 187-188 eSATA, 271 SATA, 271
SATA drives eSATA drives, 177-178 installing, 172-176 troubleshooting, 597-600, 603-605	importance of understanding, 16 Hardware Monitor, BIOS configuration, 35, 47 HDMI ports, home theater	hotspots/tethering, mobile devices, 554, 999-1000 HTML (Hypertext Markup Language), 456-457 HTPC systems, home
scheduled maintenance, 923 security  data destruction/disposal, 1057 overwriting data, 1058	PC, 310 HDMI video connectors, 273, 276-279, 282-283 headsets, mobile devices, 554	theater PC, 310 HTTP (Hypertext Transfer Protocol), 454 HTTPS (HTTP Secure), 454
spin rates, 170-171 SSD, 172-176 TRIM command, 599 troubleshooting	heat sinks CPU, 231, 234-235 laptops, replacing in, 537-538 passive heat sinks, 235	hubs, 257, 481 humidity (environmental controls), 896 hybrid cloud computing, 968
bootups, 600-602 defragmenting, 607-609 drive not recognized, 600-601 error-checking, 609-613 external enclosures,	HELP command, 736, 755 help/support websites, 22 hemostat clamps, 18 Hex drivers, 18	hybrid drives, 186 hybrid keyboards/mice, 265 Hyper-Threading (HT Technology), 210 hypervisors, 959-961

604-605

impact printers, 388

1	components of, 389	inkjet printing process,
•	dot-matrix print heads,	378-381
IaaS (Infrastruture as a	390-391	labels, 381
Service), 968	impact print process, 389	maintenance
ICH (I/O controller hubs).	labels, 391	calibrating, 382-383
See South Bridge chips	maintenance	cleaning, 380
iCloud (Mac OS), 937-938	replacing paper, 392	head cleaning, 383-384
Icon views (Control Panel),	replacing print heads,	nozzle checks, 383-384
807	391	replacing ink cartridge:
ID badges (physical	replacing ribbons, 391	381-382
security), 1030	paper, 391-392	nozzle checks, 383-384
IDS (Intrusion Detection Systems), 972	ribbons, 390-391	paper, 381, 401
IEEE 1394. See FireWire	troubleshooting, 646-647	print quality, 380, 401
ports	IMSI (International Mobile	transparency media, 381
IFCONFIG command,	Subscriber Identity),	troubleshooting
628-630, 945	mobile OS, 1009	faded prints, 646
images	incident responses, addressing prohibited	streaks, 645
image recovery, 931	content/activity, 899	turning on/off, 380
system images, VM, 963	incinerating documents/	installing
troubleshooting	media, data destruction/	digital cameras, 340
dim images, 617	disposal (security), 1057	KVM switches, 346
distorted geometry, 618	incremental backups versus	microphones, 341-342
distorted images, 617	full backups, 923	mobile devices, 1125-1126
flickering images, 617	indicator lights, trouble- shooting, 585, 638	multifunction devices
ghost images (burn-ins),	inheritance, file/folder	Android, 400
619-620	permissions (Windows	iOS, 400
no image on screen, 614	security), 1041-1042	Linux, 398
oversized images/icons,	Initialize Disk (Disk	OS X, 396-397
620-621	Management), 777	Windows, 395-396
virtual printers printing to	inkjet printers	power supplies, 332
image, 394-395	business card stock, 381	printers, 654
imaging drums, laser printers, 370	calibrating, 382-383	Android, 400
IMAP (Internet Message	cleaning, 380	iOS, 400
Access Protocol), 455,	components of, 378	Linux, 398
1007	head cleaning, 383-384	OS X, 396-397
IMEI (International Mobile	ink cartridges	Windows, 395-396
Station Equipment	recycling, 890	webcams, 343
Identity), mobile OS, 1009	replacing, 381-382	webeams, JTJ

Windows, 699	installing, 238-240	internal modems. See
clean installations,	integrated GPU	modem cards
700-701	Broadwell, 213	Internet
creating partitions	Clarkdale, 211	appliances
during installation, 710-711	Haswell, 212	IDS, 972
	Ivy Bridge, 211	IPS, 972
image deployments, 705-707	Skylake, 213	UTM, 971
multiboot installations,	overclocking, 206-208	network connections
701-702	removing, 237-238	cable, 469-470
remote network instal-	sockets	dial-up, 474-477
lations, 705	LGA, 216	DSL, 470-473
repair installations,	LGA 775, 219	fiber, 477-478
702-704	LGA 1150, 222-223	ISDN, 479
unattended installations, 704–705	LGA 1151, 224	line of sight wireless, 480
upgrade installations,	LGA 1155, 221-222	satellite, 478-479
upgruue instatuutions, 699	LGA 1156, 220-221	Internet Options icon
Intel processors, 206	LGA 1366, 220	(Control Panel), 824-825
32/64-bit architectures, 211	LGA 2011, 216,	interprocess communi-
cache memory, 209-210	223-224	cation mechanisms, SMB, 455
code names, 218	quick reference chart,	inverters, laptop displays,
cooling	215	543
fanless cooling systems,	speeds, 206	iOS, 982, 985, 986
235	virtualization, 49, 210	Apple Configurator,
fans, 231-232	interfaces	1130-1131
heat sinks, 231, 234-235	eSATA interfaces, 267-268	Apple Store, 987
liquid-based cooling	cabling, 270	apps, updating, 1127
systems, 234	hot-swapping, 271	baseband updates, 1008
passive heat sinks, 235	SATA Express interfaces,	Bluetooth connectivity,
phase-change material/	270	998, 1002-1005
thermal paste, 232-234	SATA interfaces, 267-269	commercial email provider
	cabling, 270	configuration, 1008
cores, 208 HD Graphics	hot-swapping, 271	configurations/settings, troubleshooting,
•	Thunderbolt interfaces, 271-272	1120-1121
Broadwell, 213	DisplayPort connectors	corporate/ISP email config-
Clarkdale, 211	and, 278	uration, 1006-1008
Haswell, 212	DVI connectors and, 282	data synchronization,
Ivy Bridge, 211	intermittent device failures,	1010-1012
Skylake, 213	troubleshooting, 584	geotracking, 992-993
Hyper-Threading (HT Technology), 210	-	GPS/location services, 992
1 cennology), 210		

IMEI, 1009	Class A/B/C IP address	ITX motherboards, 68-72
IMSI, 1009	ranges, 437-438	iwconfig command (Linux/
jailbreaking, 987	public/private addresses, 440	OS X), 945
Launcher/GUI, 993-994	subnetting, 439	
mobile payment services, 997	IPv6, 441	J
multifunction devices	anycast addressing, 442	jailbreaking iOS, 987
configuring, 406 installing, 400	compatibility addressing, 442	jeweler's screwdriver sets, 18
printers	global unicast addressing, 442	jewelry and personal safety, 891
configuring, 406	link-local addressing, 442	joysticks/game pads, custon
installing, 400	multicasting, 442	PC configurations,
PRI updates, 1008	site-local addressing, 442	337-338
PRL updates, 1008	special addressing, 442	
radio firmware, 1009	viewing address	K
screen calibration, 989-992	information, 443-444	
screen orientation, 988	zero compression, 441	kernel panic, trouble-
SDK, 996	static IP addresses, SOHO	shooting
SSO authentication, 1012	network security, 1064	Linux, 1097-1098
virtual assistants, 995-996	iPad mini 2 (Apple), rear	OS X, 1090-1091, 1097-1098
VPN, 1010	view, 12	
WEA, 997	IPCONFIG command, network trouble-	key fobs (physical security), 1031
Wi-Fi calling, 993	shooting, 627-629	keyboards
wireless/cellular connectivity, 997	iPhone 6 (Apple), rear view,	BIOS configuration, 36
Airplane Mode, 1001	iPhone Operating System.	custom PC configurations,
hotspots, 999, 1000	See iOS	
tethering, 998	IPS (Intrusion Prevention	hybrid keyboards/mice, 265 KVM switches
IoT (Internet of Things),	Systems), 349, 541, 972	
1002	IR (Infrared), mobile	custom PC configu- rations, 346
IP (Internet Protocol)	devices, 554	installing, 346
alternative IP addresses,	ISDN (Integrated Services	laptops
Windows networks,	Digital Network)	replacing in, 520-521
866-868	Internet connections, 479	special function keys,
conflicts, troubleshooting, 625	ISP/corporate email	544-545
IPv4, 436	commercial email provider	mobile devices, 635
addressing, 442-444	configuration, 1008	PS/2 combo ports, 288
9	mobile device configu-	PS/2 ports, 287
APIPA IP addresses, 440	ration, 1006-1008	- r,,
CIDR, 439		

troubleshooting	webcams, 542	smart card readers, 526
intermittent failures, 584	Wi-Fi antenna connectors, 541	sourcing components, 515 speakers, 535
sticking keys, 635	docking stations, 546-547	storage drives, 521-524
Keychain (Mac OS), 938	DVD drives, 9	touchpads, 532
KVM (Keyboard-	hard drives, 9	unique components, 515
Video-Mouse) switches,	installing/configuring	wireless cards, 527
346	ExpressCards, 508-509	screw kits, 18
	flash memory, 511	security
L	SO-DIMM memory,	cable/laptop locks, 547
labels	510-511	password locks, 548
impact printers, 391	keyboards, special function keys, 544-545	special function keys, 544-545
inkjet printers, 381	LoJack for Laptops, 51	touchpads, 10
laser printers, 375	memory	troubleshooting, 614
landscape orientation	flash memory, 511	Ultrabooks, 9
(printing), 401	SO-DIMM memory,	laser printers
LAN (Local Area Networks), 480, 870-872	510-511	cleaning, 377
laptops, 508	UniDIMM memory, 511	color laser printers, 374,
Acer V5-571P, 10		377
Apple MacBook Air, 11	pointing devices, 10 ports/adapters, 9, 512-514	components of, 370
basic tools/equipment, 18	power supplies, 515,	copier media, 378
batteries, 515, 518-519	518-519	inkjet media, 378
card readers, 10	repairing best practices,	labels, 375
components, 4	516-517	laser imaging process,
Acer V5-571P laptops,	replacing components, 514,	371-374
10	516-517	maintenance, 20
Apple MacBook Air	batteries, 518-519	calibrating color laser
laptops, 11	cooling fans, 540	printers, 377
quick reference, 13-15	CPU, 537-538	cleaning, 377
desktop PC versus, 9-10	DC jacks, 531	maintenance kits, 376
displays	hard drives, 521-524	print quality, 377
digitizers, 543	heat sinks, 537-538	replacing toner cartridges, 376
inverters, 543	keyboards, 520-521	resetting paper counts,
LCD displays, 540-541	memory, 524-526	376
microphones, 542	motherboards, 535-537	paper, 375-376
OLED displays, 541	optical drives, 521-524	print quality, 401
rotating/removable screens, 549	plastics/frames, 533-534 power supplies, 515	toner cartridges, 370-371,

screens, 529-531

transparency media, 378	libraries	ifconfig command, 945
troubleshooting	Windows 7, 694, 798-799	iwconfig command, 945
faded prints, 646	Windows 8, 798-799	ls command, 941
ghost images, 647	Windows 8.1, 798-799	mv command, 943
streaks, 645	Windows 10, 798-799	passwd command, 943
toner not fusing to paper,	licensing software, 900	ps command, 945
647	commercial licenses, 902	pwd command, 943
Launcher/GUI	DRM, 901	rm command, 943
(smartphones), 993-994	enterprise licenses, 903	shutdown command, 942
LCD displays	EULA, 901	su command, 946
custom PC configurations, 349-350	open source software,	sudo command, 946
IPS displays, 349, 541	901-902	vi command, 946
laptops, 529, 540-541	personal licenses, 903	disk maintenance, 932
LCD data projectors,	lifting techniques (personal safety), 892	Force Quit feature, 935
350-351	Lightning connectors,	GRUB/LILO, trouble-
LCD-CCFL (fluorescent)	Apple iOS, 553	shooting, 1096
displays, 350, 540, 543,	LILO/GRUB (Linux),	help/support websites, 22
891	troubleshooting, 1096	image recovery, 931
LCD-LED displays, 350	line of sight wireless	maintenance, best practices
LED display panels, 541 TN displays, 349, 541	Internet connections, 480	antimalware updates, 926
troubleshooting, 619-620	link-local addresses	antivirus updates, 926
LDAP (Lightweight	APIPA, troubleshooting,	driver updates, 926
Directory Access	623	firmware updates, 926
Protocol), 458	IPv6 addressing, 442	patch management, 925
leaked personal files/data,	Linux OS, 21	scheduled backups,
troubleshooting (mobile devices), 1122	Ad-Hoc wireless networks	922-923, 926, 929
LED display panels (LCD	and device sharing, 412	scheduled disk
displays), 541	backups	maintenance, 923
legacy systems, 972-973	configuring, 929	system updates, 924
LGA sockets (Intel CPU)	image recovery, 931	multifunction devices
LGA 775, 219	restoring from, 930	configuring, 405
LGA 1150, 222-223	commands, 940	installing, 398
LGA 1151, 224	apt-get command, 946	optical discs, burning, 168
LGA 1155, 221-222	cd command, 942	printers
LGA 1156, 220-221	chmod command, 944	configuring, 405
LGA 1366, 220	chown command, 944	installing, 398
LGA 2011, 216, 223-224	cp command, 943	screen sharing, 933
	dd command, 946	shell/terminal apps, 932-933
	grep command, 941	/34-/33

maintenance, best practices, 922-923, 926-929	magnetic hard disk drives, 169	MAN (Metropolitan Area Networks), 481
Mission Control feature, 936	areal density, 171 cache size, 171	man-in-the-middle (MiTM) attacks, 1028
multifunction devices configuring, 406	external drives, 170	mantraps (physical security), 1029
installing, 400	form factors, 170	manuals
optical discs, burning, 168	installing, 172-176	motherboard manuals, 39, 55
printers	optical drives, 172-176	system manuals, 39
configuring, 403	SATA drives	mapping
installing, 396-397	eSATA drives, 177-178	drives, 847
Remote Disc, 939	installing, 172-176	printers, 850
screen sharing, 933	spin rates, 170-171	masks (air filter) and
shell/terminal apps, 932-933	SSD, 172-176	personal safety, 893-894
sound cards, 129	magnifiers, 18	MBR (Master Boot Record)
,	mail servers, 971	partitions, Windows
Spotlight feature, 936	maintenance	partitioning, 709-710
Terminal, 1134	best practices	MCH (Memory Controller
Time Machine backups, 926, 930-931	Linux, 922-926, 929	Hubs). See North Bridge chips
troubleshooting	Mac OS, 922-929	MD (MKDIR) command,
boot failures, 1088	disk maintenance, 931-932	736, 744
kernel panic, 1090-1091, 1097-1098	hard drives, scheduled maintenance, 923	measured services (cloud computing), 969
multiple monitor	laser printers, 376	media streaming, home
misalignment/	malware	server PC configu-
orientation,	antimalware software, 21,	rations, 313
1101-1102	926, 1032-1033, 1053,	memory
pin wheels, 1081-1082	1125, 1134	BIOS configuration, 35, 48
service startup failures,	defining, 1023	cache memory, 209-210
1093	ransomware, 1024	DIMM, 107-109, 112-115
system performance, 1095	removing, best practices, 1135	double-sided memory modules, 111
uninstall/reinstall/repair	rootkits, 1024	flash memory, 511
tools, 1116	spyware, 1023	cards, 179-180
USB drives, 188	Trojan horses, 1024	FORMAT command,
virtual printers, 394-395	troubleshooting, 1131-1135	746
Windows OS, installing on Mac OS, 940	viruses, 1024, 1032-1033, 1053	gaming PC, 309 installing, 112-115
Macbook Air laptop (Apple), components view, 11	worms, 1024	laptops, replacing in, 524-526

low-memory errors (printers), 651-652	UniDIMM, 109, 511 upgrading, 100-101	Mini-DIN-6 connectors, 280
memory slots, mother-	virtual memory, 99,	Mini-ITX computers, 9
boards, 76-77	816-817	Mini-ITX motherboards,
mobile devices, 556	Windows, 769, 674	68-72
RAM, 99	metadata, 904	Mini-PCI cards, dial-up
audio/video design	mice (pointing devices)	Internet connections, 474
workstations, 305 buffered (registered) memory, 107	Bluetooth mice, pairing, 333-334	MiniPCI slots, mother- boards, 76
compatibility, 111-112	custom PC configurations, 333-334	MiniPCIe (PCI Express) slots, motherboards, 76
DDR SDRAM, 102-104, 108	hybrid keyboards/mice, 265 KVM switches, 346	MiniUSB ports, Android OS, 553
DDR2 SDRAM, 102-104, 108	PS/2 ports, 287-288	mirrored arrays, 781
DDR3 SDRAM,	troubleshooting, 584	missing GUI, trouble-
103-105, 108-109	microATX motherboards,	shooting, 1104
DDR4 SDRAM, 105, 109	68-69, 72 microphones	missing OS, trouble- shooting, 1104
dual-channel configu- rations, 109	custom PC configurations, 341-342	Mission Control feature (Mac OS), 936
ECC, 106	installing, 341-342	MiTM (Man-in-The-
graphic/CAD/CAM	laptops, 542	Middle) attacks, 1028
design workstations,	mobile devices, 1124	Mitnick, Kevin, 1026
303	troubleshooting, 1124	MMC (Microsoft Management Console),
parity checking, 105-106	microSC card slots, 556	757, 788
quad-channel configu- rations, 111	microSD cards, 11	mobile devices
SDRAM, 102	Microsoft Help and Support website, 22	Airplane mode, 641
single-channel configu-	Microsoft's TechNet	apps
rations, 109	website, 22	repairing, 1127
SRAM, 102	microUSB connectors,	updating, 1127
triple-channel configu-	Windows mobile devices,	backups, 1129-1130
rations, 110	553	batteries, 555
virtualization	MIDI-enabled devices,	Bluetooth, 553
workstations, 306	custom PC configu- rations, 348	cameras
single-sided memory modules, 111	MIMO (Multiple Input,	smart cameras. 551
SO-DIMM, 107-109,	Multiple Output),	troubleshooting, 1124
510-511	460-461	components, 4, 11-15
troubleshooting beep codes, 573	Mini-DIN-4 (S-video) connectors, 274, 279	credit card readers, 556

system lockups, 570-571

disassembly process  cable/screw locations, 642	power supplies, 515, 518-519	BYOD versus corporate- owned devices, 1055
manufacturer resources,	repairing best practices,	failed logins, 1052
643	516-517	firewalls, 1055
organizing parts, 643 tools/toolkits, 644	replacing components, 514-540	full device encryption, 1054
docking stations, 555	rotating/removable	locator applications, 1051
E-readers, 551	screens, 549 screens, 529-531	multifactor authenti- cation, 1054
finding, 1051	smart card readers, 526	OS, 1053
game pads, 554	SO-DIMM memory,	passcodes, 1050
GPS, 552	510-511	patches, 1053
headsets, 554	speakers, 535	profile requirements,
hotspots/tethering, 554	special function keys,	1056
IR, 554	544-545	remote backups, 1052
laptops	storage drives, 521-524	remote wipe programs,
batteries, 515, 518-519	touchpads, 532	1051
cable/laptop locks, 547	webcams, 542	screen locks, 1050, 1051
cooling fans, 540	Wi-Fi antenna connectors, 541	trusted/untrusted sources,
CPU, 537-538	wireless cards, 527	1055
DC jacks, 531	Lightning connectors,	smart cameras. 551
digitizers, 543	Apple iOS, 553	smartphones
displays, 549	memory, 556	characteristics of, 550
docking stations, 546-547	microphones, trouble-	components, 11
,	shooting, 1124	speakers, 554
ExpressCards, 508-509	microSD card slots, 556	tablets
flash memory, 511	microUSB connectors,	characteristics of, 550
hard drives, 521-524	Windows mobile	components, 11
heat sinks, 537-538	devices, 553	tools/equipment, 19
inverters, 543	NFC, 552	troubleshooting, 1116-1117
keyboards, 520-521	phablets, 551	antimalware, 1125
LCD displays, 540-541	ports, 552-553	Apple Configurator,
memory, 524-526	protective covers/ waterproofing, 555	1130-1131
microphones, 542		app scanner, 1125
motherboards, 535-537	restores, 1129-1130 security	apps not loading, 639
OLED displays, 541	•	backups, 1129-1130
optical drives, 521-524	antimalware, 1053	batteries, 640-642
password locks, 548	antivirus software, 1053 authenticator	battery not charging, 636
plastics/frames, 533-534 ports/adapters, 512-514	applications, 1055	Bluetooth connectivity, 638-639
	biometrics, 1054	cameras, 1124

Cell Tower Analyzer,	soft resets, 1118	Launcher/GUI, 993-994
1129	speakers, 641	mobile payment services,
configurations/settings,	sticking keys, 635	997
1119-1121 data transmission	system lockouts, 1117-1118	printer configurations, 406
overlimit, 1123	touchscreens, 639	printer installations, 400
dim display, 634	unauthorized account	PRI updates, 1008
displaying to external monitors, 639	access, 1123	PRL updates, 1008
email decryption, 640	unauthorized location tracking, 1123-1124	radio firmware, 1009
factory resets/clean	unauthorized root access,	rooting, 987
installs, 1125-1126	1123	screen calibration, 989-992
flickering display, 634-635	uninstall/reinstall apps,	screen orientation, 988
	1126-1127	SSO authentication,
Force Stop, 1128	unintended Bluetooth	1012
frozen systems, 641	pairings, 1122	virtual assistants,
ghost cursors, 636	unintended Wi-Fi connections, 1122	995-996
Google Sync, 1131	Wi-Fi Analyzer, 1128	VPN, 1010
GPS, 641	wireless connectivity, 638	WEA, 997
hard resets, 1118-1119	wearable technology	Wi-Fi calling, 993
high resource utilization, 1124-1125	devices, 551	wireless/cellular connec- tivity, 997-1001
intermittent wireless,	mobile OS	iOS, 982, 985-986
635	Android, 982, 985	Apple Store, 987
leaked personal files/data,	APK, 996	baseband updates, 1008
1122	baseband updates, 1008	-
microphones, 1124	Bluetooth connectivity,	Bluetooth connectivity, 998, 1002-1005
no display, 634	998, 1002-1005	commercial email
no power, 637	commercial email	provider configu-
num lock indicator lights,	provider configu-	ration, 1008
638	ration, 1008	corporate/ISP email
overheating, 641	corporate/ISP email configuration,	configuration, 1006–1008
performance, 640	1006-1008	1000 1000
pointer drift, 637	data synchronization,	data synchronization, 1010-1012
power drain, 1121	1010-1012	geotracking, 992-993
power supplies, 637	geotracking, 992-993	GPS/location services,
restores, 1129-1130	Google Play Store, 987	992
signal drops/weak signals,	GPS/location services,	IMEI, 1009
1121	992	IMSI, 1009
slow data speeds, 1121-1122	IMEI, 1009	Launcher/GUI, 993-994
1121-1122	IMSI, 1009	,

mobile payment services,	PRL updates, 1008	audio jacks, 284-286
997	radio firmware, 1009	bus speeds, 84
printer configurations, 406	SDK, 996	card-retention mechanisms,
printer installations, 400	SSO authentication,	133
PRI updates, 1008	1012	chipsets, 77-79
PRL updates, 1008	virtual assistants, 995-996	CMOS batteries, 79
-	VPN, 1010	CPU sockets, 77
radio firmware, 1009	<i>'</i>	eSATA interfaces, 267-268
screen calibration, 989-992	WEA, 997	cabling, 270
screen orientation, 988	Windows Store, 987	hot-swapping, 271
SDK, 996	wireless/cellular connec- tivity, 997-1001	expansion slots
SSO authentication,	mobile payment services	MiniPCIe slots, 76
1012	(smartphones), 997	MiniPCI slots, 76
virtual assistants, 995,	modem cards, 140-141	PCIe slots, 73-76, 126
996	modems, 484	PCI slots, 72, 75, 126
VPN, 1010	add-on cards, 474	PCI-X slots, 73-76
WEA, 997	BIOS configuration, 35	fan connectors, 81-82
Wi-Fi calling, 993	dial-up Internet	front/top-panel connectors,
wireless/cellular connec-	connections, 474-475	82-83
tivity, 997-1001	DSL modems, 472	installing, 85, 88-90
security, SSO authenti-	external modems, 474-475	ITX motherboards, 68-72
cation, 1012	Mini-PCI cards, 474	laptops, replacing in,
Windows 10 Mobile, 982,	Modern UI (Windows	535-537
986	8/8.1), 686	manuals, 39, 55
baseband updates, 1008	Molex power connectors	memory slots, 76-77
Bluetooth connectivity, 998, 1002	FireWire card installations,	microATX motherboards, 68-69, 72
commercial email	USB card installations, 136	Mini-ITX motherboards,
provider configu- ration, 1008	monitors	68-72
corporate/ISP email	external monitors,	Nano-ITX motherboards,
configuration,	displaying to via mobile	72
1006-1008	devices, 639	overclocking, 572
data synchronization, 1010-1012	multiple monitors, trouble- shooting, 1098	Pico-ITX motherboards, 72 ports
IMEI, 1009	Linux, 1102,-1103	FireWire ports, 265-266
IMSI, 1009	OS X, 1101-1102	port clusters (rear panel),
Launcher/GUI, 993	Windows, 1098-1100	254
mobile payment services,	motherboards	USB ports, 255-265
997	ATX motherboards, 68-69,	power connectors, 80
PRI updates, 1008	72	RAID support, 602
	1: 02.02	

audio connectors, 82-83

needle-nose pliers, 18

RAM sockets, 76-77 rear panel, port clusters,	MSTSC (Remote Desktop Connection)	Wi-Fi, 410 wireless-hosted networks,
254	compatibility, 791	412
removing, 85-88  SATA Express interfaces, 270  SATA interfaces, 267-269  cabling, 270  hot-swapping, 271  SATA RAID arrays, 190	configuring on host computers, 792 starting/connecting to remote computers, 792-793 MU-MIMO (Multi-User Multiple Input Multiple Output), 626	installing  Android installations, 400  iOS installations, 400  Linux installations, 398  OS X installations, 396-397
troubleshooting  beep codes, 573  blank screen on bootup,  574-575  dust/dirt, 581	Mueller, Scott, 77-78 multi-monitor taskbars (Windows 8.1/10), 690 multicasting, IPv4/IPv6 addressing, 442	Windows installations, 395-396 sharing AirPrint, 415 Bonjour, 414-415
indicator lights, 585 no power, 577 SATA host adapters, 597 unmounted motherboards,	multicore processors  audio/video editing  workstations, 304  graphic/CAD/CAM design  workstations, 302	TCP/IP, 414 Windows, 414 multimeters, 19, 489, 588-592 multiple desktops, working
85 notion sensors, custom PC configurations, 338 nounting hard drives (Disk	multifactor authentication, 1034, 1054 multifunction devices. See also printers	with (OS X), 936 multiple monitors (displays), trouble- shooting, 1098-1103
Management), 779-780 MOV (Metal Oxide Varistors) and power surge suppression, 897	configuring  Android configurations, 406	multivoltage power supplies, custom PC configurations, 322 mv command (Linux/OS
nPGA (Micro Pin Grid Array) sockets, 225-226 MSCONFIG (Microsoft System Configuration), 773-775, 788, 1110, 1134	iOS configurations, 406 Linux configurations, 405 OS X configurations, 403	X), 943
MSDS (Material Safety Data Sheets), 894-895	Windows configurations, 401-402	Nano-ITX motherboards,
MSINFO32 (System Information), 788, 799 MSKB (Microsoft	data privacy, 415-416 device sharing <i>Ad-Hoc wireless</i>	NAT (Network Address Translation), SOHO wired/wireless routers, 464
Knowledge Base). See Microsoft Help and Support website	networks, 411-412 Bluetooth, 410 Ethernet, 408-410	NBTSTAT command, network trouble- shooting, 627, 631

negative pressure cooling	Internet connections	SNMP, 458
and power supplies, 581	cable, 469-470	SSH, 453
nested paging. See SLAT	dial-up, 474-477	SSL, 456
NET command, network	DSL, 470-473	Telnet, 453-454
troubleshooting, 627, 632	fiber, 477-478	TLS, 456
Netboot boot method,	ISDN, 479	repeaters, 485
Windows bootup, 698	line of sight wireless, 480	routers, 483
NETDOM command,	satellite, 478-479	security
network trouble-	LAN, 480	antenna placement, 1062
shooting, 627, 632-633	MAN, 481	AP placement, 1062
NETSTAT command,	modems, 484	changing default SSID,
network trouble- shooting, 627, 631	network services	1059
network cards, 135	authentication servers,	disabling SSID
networking	971	broadcasts, 1061-1062
adapters, finding MAC	DHCP servers, 970	
addresses, 999	DNS servers, 970	encryption, 1060-1061
BIOS configuration, 35	file servers, 970	radio power levels, 1062
bridges, 484	mail servers, 971	SOHO networks, 1058-1066
cabling, 20	print servers, 970	WPS, 1063
coaxial cabling, 433-435	proxy servers, 970	SOHO wired/wireless
fiber-optic cabling,	web servers, 969	routers
426-427	PAN, 481	channels, 463
plenum cabling, 435	patch panels, 484	DHCP, 467
PVC cabling, 435	PoE, 487	DMZ, 466
riser cabling, 436	protocols	firmware, 468
TP cabling, 428-432	AFP, 456	NAT, 464
connectivity, trouble-	CIFS, 455	port forwarding, 465
shooting	DHCP, 457, 467	port triggering, 466
intermittent connectivity,	DNS, 454	QoS, 468
625	FTP, 452-453	UPnP, 468
IP conflicts, 625	HTML, 456-457	switches, 482
limited/local connectivity, 623-624	HTTP, 454	TCP sessions, 451
no connectivity, 622-623	HTTPS, 454	TCP/IP, 436
extenders, 485	IMAP, 455	dynamic IP addressing,
firewalls, 484	LDAP, 458	444-450
gateways and TCP/IP, 451	POP3, 454	gateways, 451
hubs, 481	RDP, 456	IPv4, 436-444
installation/configuration	SMB, 455	IPv6, 441-444
tools, 19-20	SMTP, 454	

static IP addressing,	performance, 625	proxy servers, 855
444-450	PING command,	Remote Assistance, 857
user-configured advanced	627-628	Remote Desktop, 857
settings, 450	punch down tools, 627	shares, 845-850
tools	RF signals, 626	UNC, 848-849
cable strippers, 488	SSID not found errors,	VPN connections, 851
cable testers, 490	626	Windows 7 network
crimpers, 488	tone generator and probe,	locations, 859-860
cutting tools, 487	627	Windows 8/8.1 network
loopback plugs, 491	TRACERT command,	locations, 860
multimeters, 489	627, 631	wired connections, 854
punchdown tools, 489	transfer speeds, 625	wireless connections, 854
tone generator and probe	wireless locators, 627	workgroup networks,
kits, 489	wire strippers, 627	840-841, 845
Wi-Fi analyzers,	UNC, folders, 848-849	WWAN (cellular)
491-492	virtualization, 965	connections, 855
troubleshooting	VPN, 1035	wired networks, displaying
APIPA/link-letter	WAN, 481	connections via ifconfig
addresses, 623	WAP, 483	command (Linux/OS X), 945
cable testers, 627	Wi-Fi	wireless networks
crimpers, 627	encryption, 461-463	displaying connections via
IFCONFIG command,	MIMO, 460-461	iwconfig command
628-630	network standards,	(Linux/OS X), 945
intermittent connectivity,	458-460	security, 1059-1063
625	Windows networks	New Simple Volume (Disk
IPCONFIG command, 627-629	administrative shares,	Management), 777
	849	NFC (Near Field
IP conflicts, 625	alternative IP addresses,	Communication), mobile
limited/local connectivity, 623-624	866-868	devices, 552
loopback plugs, 627	dial-up connections,	NIC (Network Interface Cards), 868
NBTSTAT command,	852-853	
627, 631	domain networking, 844	BIOS, 872
NET command, 627,	drive mapping, 847	duplex settings, 869
632	file sharing, 846	gigabit NIC, 314
NETDOM command,	firewalls, 862-865	half duplex/full duplex/auto settings, 869
627, 632-633	folder sharing, 845-846	QoS, 869
NETSTAT command,	HomeGroup networks,	speed settings, 869
627, 631	842-846, 850	
no connectivity, 622	NIC, 868-872	WoL, 870-872
NSLOOKUP command,	printer mapping, 850	no power, troubleshooting, 577-578
627, 633	printer sharing, 849	377 370

active listening, 906

attitude/confidence, 906

non-compliant systems, 1027	avoiding distractions, 907	personal safety  air filter masks, 893-894
North Bridge chips	cultural sensitivity, 907	cable management, 893
(chipsets), 78-79	customer confidential/	disconnecting power, 891
NOTEPAD, 788, 794	private materials,	electrical fire safety, 892
NSLOOKUP command,	908	goggles, 893
network trouble-	customer expectations,	lifting techniques, 892
shooting, 627, 633	908	local government
NTFS (New Technology File System), 714-715,	difficult customers/ situations, 907-908	regulations, 894
1040	proper language, 906	removing jewelry, 891
num lock indicator lights	punctuality, 907	weight limitations, 892
(mobile devices),	social media/texting,	PII, 903-904
troubleshooting, 638	907-908	prohibited content/activity,
NVIDIA SLI, multi-GPU	end-user policies, 905	addressing
configuration, 133	environmental controls	chain of custody, 900
	air filtration enclosures,	documentation, 900
O	896	first response, 899
ODBC Data Sources, 769	battery backup (UPS) units, 897-898	incident responses, 899
OK Google. See virtual	blackouts/browncoats,	safety
assistants	898	component handling/ storage, 884-889
OLED (Organic LED)	blackouts/brownouts, 897	ESD protection, 884-889
displays	compressed air systems,	grounding equipment,
custom PC configurations, 352	896	882-883
laptops, 541	dust/debris, 896	security best practices, 905
on-demand (cloud	humidity, 896	toxic waste, handling, 889
computing), 969	MSDS, 894, 895	LCD-CCFL displays,
Onboard Audio, BIOS	power surges and surge	891
configuration, 35	suppressors, 897-898	recycling batteries, 890
OneDrive cloud storage	sags, 898	recycling CRT displays,
(Windows), 688-689	temperature, 896	891
online resources, help/	vacuum systems, 896	recycling toner, 890
support websites, 22	ventilation, 896	optical drives
open-source OS. See Android	licensing software, 900	BDXL drives, 164
open source software, 901,	commercial licenses, 902	Blu-ray drives, 162-164
902	DRM, 901	burning discs, 165-168
operational procedures	enterprise licenses, 903	CD drives, 162-164
communication methods/	EULA, 901	drive speeds, 164
professionalism	open source software,	DVD drives, 162-164
	901-902	

personal licenses, 903

installing, 172-176	iwconfig command, 945	Time Machine backups,
laptops, replacing in,	ls command, 941	926, 930-931
521-524	mv command, 943	troubleshooting
orientation	passwd command, 943	boot failures, 1088
printing, 401 screen, 988	ps command, 945	kernel panic, 1090-1091 1097-1098
OS (Operating Systems).  See also Android; iOS;  Linux; mobile OS; OS X;  Windows	pwd command, 943 rm command, 943 shutdown command, 942 su command, 946	multiple monitor misalignment/ orientation, 1101-1102
certifications, 16	sudo command, 946	pin wheels, 1081-1082
closed-source OS, 985-986	vi command, 946	service startup failures,
defining, 15	Disk Utility	1093
embedded systems, 972-973	backups, 928-929	system performance,
installing, 602	disk maintenance, 931	1095
legacy systems, 972-973	image recovery, 931	uninstall/reinstall/repair tools, 1116
PnP OS, 36	Dock, 939	USB drives, 188
standard thick client config-	Finder, 938	virtual printers, 394-395
urations, 312	Force Quit feature, 934-935	Windows OS, installing on
TCP/IP, 414	gestures/touches, 938	Mac OS, 940
thin client configurations, 312	iCloud, 937-938	over-the-air digital TV,
	Keychain, 938	antennas, 435
OS X, 21	maintenance, best practices,	overclocking
Ad-Hoc wireless networks and device sharing, 411	922-923, 926-929	CPU, 206-208
App Store, system updates,	Mission Control feature, 936	motherboards, 572
924	multifunction devices	troubleshooting, 571
Apple Help and Support	configuring, 406	overheating, trouble-
website, 22	installing, 400	shooting airflows, 579-580
BIOS, configuration	optical discs, burning, 168	chipsets, 597
programs, 33	printers	CPU, 570, 597
Boot Camp, 940, 1088	configuring, 403	dust/dirt, 581
commands, 940	installing, 396-397	,
apt-get command, 946	Remote Disc, 939	fans, 578-579, 583
cd command, 942	screen sharing, 933	hard disks, 597
chmod command, 944	shell/terminal apps,	mobile devices, 641
chown command, 944	932-933	overloading, 578
cp command, 943	sound cards, 129	power supplies, 570
dd command, 946	Spotlight feature, 936	video/displays, 615
grep command, 941 ifconfig command, 945	Terminal, 1134	overloading, trouble- shooting, 578

oversized images/icons, troubleshooting, 620-621	Windows, 707  basic disks, 710	patches
overwriting data, security, 1058	creating partitions during installation, 710-711	management (Linux), 925 mobile devices, 1053 workstation security, 1049
P	dynamic disks, 710 extended partitions, 708	paths (hard drives), Change Drive Letters and Paths (Disk Management),
PaaS (Platform as a Service), 967-968	factory recovery partitions, 723	780-781 payment services (mobile),
PAN (Personal Area Networks), 481	GPT partitions, 709-710	smartphones, 997 PC
paper (printers)	MBR partitions,	custom configurations
impact printers, 391-392	709-710	analog displays, 357
inkjet printers, 381, 401	overview of, 708	audio/video editing
laser printers, 375-376	primary partitions, 708	workstations,
thermal printers, 385-387	passcodes, mobile devices,	304-306
troubleshooting	1050	barcode readers, 336-33'
creased paper, 647	passive heat sinks, CPU, 235	Belarc System Advisor, 314
paper jams, 648-649	passwd command (Linux/	biometric devices, 337
paper not feeding, 647	OS X), 943	BIOS/UEFI setup, 314
toner not fusing to paper,	password locks, laptops, 548	camcorders, 343
647	passwords	data projectors, 350-351
paper separation pads, laser printers, 370	BIOS security, 50-51	Device Manager utility,
parallel ports	BIOS/UEFI, 1046	314
BIOS configuration, 35	changing, SOHO network	digital cameras, 339-340
loopback plugs, 594	security, 1063	digital displays, 357
parental controls/content	digital security, 1034	digitizers, 338
filtering, SOHO network	Keychain (OS X), 938	display settings, 352-358
security, 1065 parity checking and	passwd command (Linux/ OS X), 943	game pads/joysticks, 337-338
memory, 105-106	physical security, 1030	gaming PC, 307-309
parity storage spaces, 783	screensavers, 1045	graphic/CAD/CAM
partitioning Disk Management	setup passwords, BIOS configuration, 36	design workstations, 302-303
Extend Volume, 778	user/power-on passwords, BIOS configuration, 36	home server PC, 313-314
Shrink Volume, 778 splitting partitions, 779	workstation security, 1045-1047	home theater PC, 310-311
hard drives, trouble-	PATA, troubleshooting	keyboards, 335
shooting, 598	hard drives, 603-605	KVM switches, 346
	patch panels, 484	LCD displays, 349-350

mice (pointing devices), 333-334	penlights, 18 Performance Monitor, 763	removing jewelry, 891 weight limitations, 892
microphones, 341-342	Performance tab (Task	personal software licenses,
MIDI-enabled devices, 348	Manager), 771 performance, trouble-	phablets, 551
motion sensors, 338 OLED displays, 352 plasma displays, 350	shooting Linux, 1094-1095 mobile devices, 597-599,	phase-change material/ thermal paste, CPU, 232-234
power supplies, 317-332	640	Phillips screwdrivers, 18
processor information/ virtualization readiness, 316-317	networks, 625 OS X, 1095 Windows, 1094	phishing attacks, 1024-1025 photo printers (dye-sublimation), 387
scanners, 336	permissions	physical security
set-top boxes, 347-348 SiSoftware Sandra, 315 smart card readers, 339 smart TV, 346 speakers, 344 standard thick clients, 311 System Information utility, 314 thin clients, 312 touch pads, 339 touchscreens, 345 virtualization workstations,	directory permissions, 1035 file permissions  changing via chmod  command (Linux/OS  X), 944  sharing files (Windows),  1041-1042  security permissions, 1038 share permissions,  Windows  NTFS versus, 1040  sharing, 1041-1042  personal files/data, trouble- shooting (mobile	biometrics, 1030, 1054 cable locks, 1030 documents, 1030 entry control rosters, 1032 ID badges, 1030 key fobs, 1031 lock doors, 1029 mantraps, 1029 passwords, 1030 privacy filters, 1032 RFID badges, 1031 shredding documents, 1030 smart cards, 1031
306-307	devices), 1122 personal information. <i>See</i>	SOHO networks, 1066
webcams, 342-343	PII	tokens, 1032
security, 1134  PC Health. See Hardware	personal safety air filter masks, 893-894	pickup rollers, laser printers, 370 Pico-ITX motherboards, 72
Monitor PCI slots, motherboards, 72, 75, 126	cable management, 893 disconnecting power, 891	PII (Personally Identifiable Information), 903-904
PCI-X slots, motherboards, 73-76	electrical fire safety, 892 goggles, 893	pin wheels, trouble- shooting, 588, 603, 1081-1082
PCIe (PCI Express) slots, motherboards, 73-76, 126	lifting techniques, 892 local government	PING command, network troubleshooting, 627-628
PDF, virtual printers printing to PDF, 393-394	regulations, complying with, 894	pinning programs to Taskbar (Windows), 688

plasma displays	laptops, 9, 512-514	$DVI ext{-}I$ connectors,
custom PC configurations,	legacy ports, BIOS configu-	283-284
350 troubleshooting, 620	ration, 46 MiniUSB ports, Android	HDMI connectors, 273, 276-279, 282-283
plastics/frames, replacing in laptops, 533-534	OS, 553 mobile devices, proprietary	Mini-DIN-6 connectors, 280
plenum cabling, 435	vendor-specific ports,	RCA connectors, 279
PnP OS (Plug-and-Play)	552	S-video (Mini-DIN-4)
BIOS configuration, 36	parallel ports	connectors, 274, 279
network cards, 135	BIOS configuration, 35	$VGA\ connectors,$
PoE (Power over Ethernet),	loopback plugs, 594	273-277, 282-284
487	PS/2 ports, 287-288	POST cards, 19, 594-596
pointer drift (mobile devices), trouble-	rear panel port clusters, 254 SATA ports, BIOS configu-	POST code beeps, trouble- shooting, 572-573
shooting, 637	ration, 42-43	POST error messages,
pointing devices (mice)	serial ports	troubleshooting, 573-574
Bluetooth mice, pairing,	BIOS configuration, 35	POST hex codes, 594-596
333-334	loopback plugs, 594	power adapter ports. See DC jacks
custom PC configurations, 333-334	smartphones, 11	power connectors, mother-
KVM switches, 346	tablets, 11	boards, 80
laptops, 10	USB ports, 255-256	power drain, trouble-
PS/2 ports, 287	cable adapter kits, 262-265	shooting (mobile devices), 1121
POP3 (Post Office Protocol version 3), 454,	USB 1.1 standard, 258-260	power management, BIOS configuration, 36, 46
1006-1008 portrait orientation	USB 2.0 standard, 258-260	power outages, trouble- shooting, 577-578
(printing), 401	USB 3.0 standard,	power supplies
port triggering, SOHO wired/wireless routers,	258-260	80 PLUS certification
466	USB 3.1 standard, 258-261	standard, 322
ports		amperage versus wattage, 320
audio ports, BIOS configu- ration, 44	video ports  BNC coaxial connectors,	autoswitching power
disabling, 1036, 1065	274, 281	supplies, 323
Ethernet ports, BIOS	component connectors, 274	battery backup (UPS) units, 897-898
configuration, 44	composite connectors,	capacitors, 453-456
FireWire ports, 265-266	274, 280	custom PC configurations,
forwarding	DisplayPort connectors,	317
SOHO network security, 1065	274, 277-278  DVI connectors,	calculating power supply requirements, 321-322
SOHO wired/wireless routers, 465	274-279, 282-283	321-322 commetous 222 228

form factors, 323-328	wattage versus amperage,	Ethernet, 408-410
multivoltage power	320	Wi-Fi, 410
supplies, 322	Windows	wireless-hosted networks,
power supply ratings,	Balanced power plan,	412
318-320	819	duplex (double-sided)
removing/replacing,	changing power plans,	printing, 401
328-332	820	hard drive caching, 416
disconnecting, 323, 328-331, 891	Hibernate option, 818	impact printers, 388
ESD, 519	High Performance power	components of, 389
installing, 332	plan, 819 Power Saver power plan,	dot-matrix print heads,
•	819	390-391
laptops, 515, 518-519	Sleep/Suspend/Standby	faded prints, 647
mobile devices, 492-496	option, 818	impact print process, 389
multivoltage power supplies, custom PC	power surges and surge	labels, 391
configurations, 322	suppressors, 897-898	maintenance, 391-392
negative pressure cooling,	power user accounts	paper, 391-392
581	(Windows), 1040	ribbons, 390-391
recycling batteries, 890	PRI (Primary Rate	streaks, 646
removing, 328-332	Interface)	inkjet printers, 378
replacing, 328-332	ISDN Internet connections, 479	business card stock, 381
safety certifications, 320		calibrating, 382-383
surge suppressors, 897-898	updating mobile devices, 1008	cleaning, 380
testing, 19, 592-593	Primary VGA BIOS, 36	components of, 378
troubleshooting	principle of least privilege	faded prints, 646
airflows, 579-580	(security), 1038	head cleaning, 383-384
BIOS time/settings	print servers, 970	inkjet printing process,
resets, 575-576	print spoolers, 657	379-381
dust/dirt, 581	printers. See also	labels, 381
failures, 570	multifunction devices	maintenance, 380-384
loud noises, 583	card readers, 182	nozzle checks, 383-384
mobile devices, 637,	cloud printing, 412-413	paper, 381, 401
640-642	collating, 401	print quality, 380, 401
no power, 577-578	configuring, 401-406	replacing ink cartridges,
overheating, 570,	data privacy, 415-416	381-382
578-581	Devices and Printers folder	streaks, 645
overloading, 578	(Control Panel), 822	transparency media, 381
power supply testers,	device sharing	turning on/off, 380
592-593	Ad-Hoc wireless	installing, 395-400, 654
step-by-step procedure, 585-586	networks, 411-412	landscape orientation, 401
10)-100 turning on/off 323	Bluetooth, 410	

turning on/off, 323

laser printers	thermal feed assembly,	print to image in
cleaning, 377	385	Windows, 394
color laser printers, 374, 377	thermal print process, 386	print to PDF in Linux, 394
components of, 370	troubleshooting	print to PDF in $OS X$ ,
copier media, 378	access denied messages,	394
faded prints, 646	653	print to PDF/XPS in
ghost images, 647	backed-up print queues,	Windows, 393
inkjet media, 378	650-651	Windows networks, 849-850
labels, 375	color prints in wrong print color, 653	privacy
laser imaging process,	connectivity issues, 649	cloud computing, 968
371-374	creased paper, 647	data privacy and printers,
maintenance, 376-377	error codes, 655-656	415-416
paper, 375-376	faded prints, 646-647	filters
print quality, 377, 401	garbled characters on	displays, 358
streaks, 645	paper, 649	physical security, 1032
toner cartridges,	ghost images, 647	private/public IPv4
370-371, 376	low-memory errors,	addresses, 440
toner not fusing to paper, 647	651-652	PRL (Preferred Roaming
transparency media, 378	no image on printer display, 657	Lists), updating mobile devices, 1008
maintenance tools, 20	paper jams, 648-649	processes (current), listing
orientation, 401	paper not feeding, 647	via iwconfig command (Linux/OS X), 945
photo printers	printer installations, 654	
(dye-sublimation), 387	printer will not print,	Processes tab (Task Manager), 771
portrait orientation, 401	653	processors
Print Management, 768	printing blank pages,	AMD processors
recycling toner, 890	657	32/64-bit architectures,
remote printing, 412-413	streaks, 645-646	211
sharing, 313, 414-415	toner not fusing to paper,	APU graphics, 214
thermal printers, 385	647	cache memory, 209-210
faded prints, 647	tools, 657-658	cooling, 231-235
heating element, 385, 388	vertical lines on page, 649-650	cores, 208
maintenance, 388	virtual printers	EDB, 214
paper, 385-387	print to file, 392-393	fanless cooling systems,
ribbons, 385	print to image in Linux,	235
streaks, 646	395	fans, 231-232
, .	print to image in $OSX$ ,	heat sinks, 231, 234-235
	395	installing, 241-243
		integrated GPU, 214

liquid-based cooling systems, 234	LGA 775 sockets, 219 LGA 1150 sockets,	customer interaction, 907-908
mPGA sockets, 225-226	222-223	proper language, 906
overclocking, 206-208	LGA 1151 sockets, 224	punctuality, 907
passive heat sinks, 235	LGA 1155 sockets,	social media/texting,
phase-change material/	221-222	907-908
thermal paste, 232-234	LGA 1156 sockets, 220-221	Programs and Features (Control Panel), 821-822
removing, 240-241	LGA 1366 sockets, 220	prohibited content/activity,
Socket AM3, 226-227	LGA 2011 sockets, 216,	addressing
Socket AM3+, 227-228	223-224	chain of custody, 900
Socket FM1, 228-229	LGA sockets, 216	documentation, 900
Socket FM2, 229-230	liquid-based cooling systems, 234	first response, 899
Socket FM2+, 230	•	incident responses, 899
socket quick reference	overclocking, 206-208	projectors, troubleshooting
chart, 215	passive heat sinks, 235	artifacting, 615-616
sockets, 224-225 speeds, 206	phase-change material/ thermal paste,	burn-ins (ghost images), 619-620
virtualization, 49, 210	232-234	color patterns, 616
ZIF sockets, 240	removing, 237-238	dead pixels, 615
BIOS configuration, 48	socket quick reference chart, 215	dim images, 617
custom PC configurations,	speeds, 206	distorted geometery, 618
316-317	-	distorted images, 617
gaming PC, 308	virtualization, 49, 210 multicore processors	flickering images, 617
Intel processors	audio/video editing	no image on screen, 614
32/64-bit architectures,	workstations, 304	overheating, 615
211 cache memory, 209-210	graphic/CAD/CAM	oversized images/icons, 620-621
code names, 218	design workstations, 302	VGA mode, 613-614
cooling, 231-235	SLAT, 964	propagation, file/folder
cores, 208	troubleshooting beep codes,	permissions (Windows
fanless cooling systems,	573	security), 1041-1042
235	virtualization, 963-964	proper language (communi-
fans, 231-232	Windows, 674	cation methods/profes-
HD Graphics, 211-213	professionalism in	sionalism), 906
heat sinks, 231, 234-235	communication, 906	proprietary crash screens, troubleshooting, 588,
Hyper-Threading (HT	active listening, 906	603, 1078
Technology), 210	attitude/confidence, 906	protective covers/
installing, 238-240	avoiding distractions, 907	waterproofing, mobile devices, 555
integrated GPU, 211-213	cultural sensitivity, 907	proxy servers, 855, 970
211-213		proxy 3011013, 033, 770

ps command (Linux/OS X), 945 PS/2 ports, 287-288 public cloud computing, public/private IPv4 addresses, 440 punch down tools, 20, 489, 627 punctuality (communication methods/professionalism), 907 PVC cabling, 435 pwd command (Linux/OS X), 943 PXE (Preboot eXecution **Environment)** boot method, Windows bootup, 698 QoS (Quality of Service)

# NIC, 869 SOHO wired/wireless routers, 468 quad-channel RAM configurations, 111 quiet boot, BIOS configuration, 36 quitting, Force Quit feature, 934-935

radio power levels, wireless network security, 1062 **RAID** arrays

radio firmware and mobile

OS, 1009

home server PC configurations, 314 motherboards, 602

RAID 5 arrays, 781-783 SATA RAID arrays, 190-194 SOHO RAID arrays, 194 troubleshooting, 602-603 types of, 189-190

## RAM (Random Access Memory), 99

audio/video editing workstations, 305

buffered (registered) memory, 107

compatibility, 111-112 DDR SDRAM, 102-104, 108

DDR2 SDRAM, 102-104, 108

DDR3 SDRAM, 103-105, 108-109

DDR4 SDRAM, 105, 109

dual-channel configurations, 109

ECC, 106

graphic/CAD/CAM design workstations, 303

parity checking, 105-106

quad-channel configurations, 111

RAM sockets, motherboards, 76-77

SDRAM, 102

single-channel configurations, 109

SRAM, 102

system lockups, 570-571

triple-channel configurations, 110

troubleshooting, 570-571 virtualization workstations,

306 Windows, 674

ransomware, 1024

rapid elasticity (cloud computing), 969

RAW photos, 341

RCA video connectors, 279

RD (RMDIR) command, 736, 744

RDP (Remote Desktop Protocol), 456

read/write failures, troubleshooting, 596-597

rear panel (motherboards), port clusters, 254

reboots (continuous), troubleshooting, 577

**Recovery Console** (Windows XP), 1134

Recycle Bin, 606

recycled toner cartridges, 371

## recycling/repurposing data

low-level format versus standard format, 1058 overwriting data, 1058 wiping hard drives, 1058

Refresh and Reset options (Windows 8/8.1/10), 723-724, 1134

refresh rates (displays/ video), 356-357

REGEDIT, 788-790, 1111

registered (buffered) memory, 107

### Registry

backups before editing, 790 making changes to Registry by importing text files, 789-790

### REGSVR32, 1110

relative paths (folders/ directories), 745

Remote Assistance, Windows networks, 857

remote backups, mobile device security, 1052	RF signals, troubleshooting, 626	QoS, 468 UPnP, 468
Remote Desktop	RFID badges (physical	Wireless-AC routers,
MSTSC, 791-793	security), 1031	MU-MIMO, 626
Windows networks, 857	RG-6 coaxial cabling, 434	RSM (Removable Storage
Remote Disc (Mac OS), 939	RG-59 coaxial cabling, 434	Manager), 194
remote printing, 412-413	ribbons	
remote wipe programs	impact printers, 390-391	S
(mobile devices), 1051	thermal printers, 385	
removable-media devices	riser cabling, 436	S-video (Mini-DIN-4) connectors, 274, 279
and FORMAT command, 746	riser cards	
removable/rotating screens,	installing, 148-151	S/MIME encryption, email connections, 1008
laptops, 549	speakers, 148-149	S1, BIOS configuration, 36
removing devices with	RJ-11 connectors, TP	S3 standby, BIOS configu-
Device Manager,	cabling, 431-432	ration, 36
762-763	RJ-11 telephone cords, 475	SaaS (Software as a Service),
repair discs (Windows),	RJ-45 connectors, TP cabling, 431-432	966
1108	rm command (Linux/OS	Safe mode (Windows),
repairing laptops, best practices, 516-517	X), 943	1096, 1111-1115
repeaters, 485	ROBOCOPY command,	safety
resets	736, 749-750	component handling/ storage, 884-885
mobile devices, 1125-1126	root access (unauthorized),	antistatic bags, 886
system resets, trouble-	troubleshooting (mobile devices), 1123	ESD (grounding) straps,
shooting	rooting Android, 987	886-887
hard resets, 1118-1119	rootkits, 1024	ESD mats, 888
soft resets, 1118	rotating/removable screens,	self-grounding, 888-889
resolution (displays/video),	laptops, 549	environmental controls
352-356	routers, 483	air filtration enclosures,
resource pooling (cloud computing), 969	SOHO wired/wireless	896
restarts, troubleshooting	routers	battery backup (UPS)
OS X, 1090-1091	channels, 463	units, 897-898
Windows, 1089	DHCP, 467	blackouts/brownouts, 897-898
restores	DMZ, 466	compressed air systems,
mobile devices, 1129-1130	firmware, 468	896
System Restore	NAT, 464	dust/debris, 896
best practices, 803	port forwarding, 465	humidity, 896
enabling/disabling, 803	port triggering, 466	•
	port triggering, roo	MSDS, 894-895
restore points, 802-803	port inggoring, 100	MSDS, 894-895 power surges and surge

suppressors, 897-898	cabling, 270, 596	digital displays, 357
sags, 898	hard drives, 597-600,	glare, 358
temperature, 896	603-605	laptops
vacuum systems, 896	host adapters, 597-598	digitizers, 543
ventilation, 896	hot-swapping, 271	inverters, 543
ESD protection, 884-885	ports, BIOS configuration,	LCD displays, 540-541
antistatic bags, 886	42-43	microphones, 542
ESD (grounding) straps, 886-887	RAID arrays, creating, 190-194	OLED displays, 541
ESD mats, 888	troubleshooting, 596-600, 603-605	replacing in, 529-531 rotating/removable
self-grounding, 888-889	SATA drives	screens, 549
grounding equipment,	BIOS configuration, 37	webcams, 542
882-883	eSATA drives, 177-178	Wi-Fi antenna
personal safety	installing, 172-178	connectors, 541
air filter masks, 893-894	SATA Express interfaces,	LCD displays
cable management, 893	270	custom PC configu- rations, 349-350
complying with local government	SATA to USB converters,	IPS display panels, 541
regulations, 894	18	IPS displays, 349
disconnecting power, 891	satellite Internet	
electrical fire safety, 892	connections, 478-479	laptops, 540-541
goggles, 893	scanners, custom PC configurations, 336	LCD data projectors, 350-351
lifting techniques, 892	scheduled backups, 922-923	LCD-LED displays, 350
removing jewelry, 891	Disk Utility (OS X),	LED display panels, 541
weight limitations, 892	928-929	replacing in laptops, 529
toxic waste, handling, 889	Time Machine (Mac OS),	TN display panels, 541
recycling batteries, 890	926	TN displays, 349
recycling CRT displays, 891	scheduled disk maintenance, 923	LCD-CCFL displays, 350, 540, 543, 891
recycling LCD-CCFL	screens (displays)	mobile devices, 529-531
displays, 891	analog displays, 357	multiple displays, trouble-
recycling toner, 890	audio/video editing	shooting
sags (voltage), 898	workstations, 305	Linux, 1102-1103
Samsung Galaxy (Android)	calibrating, 989-992	OS X, 1101-1102
smartphone, rear view,	configuring, 810-812	Windows, 1098-1100
13	CRT displays, recycling,	OLED displays
Samsung Pay. See mobile	891	custom PC configu-
payment services	custom PC configurations,	rations, 352
SATA (Serial ATA) interfaces, 267-269	345	laptops, 541
111C11aCC3, 207-207		

orientation, 988 plasma displays, custom PC	screw kits, 18 screwdrivers, 18, 604	antivirus software, 1032-1033
configurations, 350	scripts (Windows), 751	directory permissions, 1035
screen locks, mobile devices, 1050-1051	SDK (Software Development Kits), 996	disabling ports, 1036
screensavers, 1045	SDRAM (Synchronous	DLP, 1036
settings, configuring	DRAM), 102	email filtering, 1036
antiglare filters, 358	SDS (Safety Data Sheets).	firewalls, 1033-1034
brightness/lumens, 358	See MSDS	geofencing, 1034
frame rates, 357	SDSL (Synchronous DSL), 470	multifactor authenti-
privacy filters, 358	searches, grep command	cation, 1034
refresh rates, 356-357	(Linux/OS X), 941	passwords, 1034
resolution, 352-356	Secure Boot, 42	smart cards, 1036
sharing, 933	security, 1022	trusted/untrusted
touchscreens	antimalware software,	software sources, 1036
custom PC configu- rations, 345	21, 926, 1032-1033, 1053-1134	user authentication, 1034
gestures/touches in OS	antivirus software, 21, 926,	VPN, 1035
X, 938	1032-1033, 1053	embedded systems, 972
troubleshooting	AUP, 1037-1038	encryption
artifacting, 615-616	authentication, 1054-1055	full device encryption,
blank screen on bootup,	best practices, 905, 1027	mobile devices, 1054
574-575	BIOS, 50-51	wireless network security,
burn-ins (ghost images), 619-620	Bluetooth threats, 1028	1060-1061
color patterns, 616	brute force attacks, 1027	WPA, 1060-1061
crash screens, 588, 603,	cable/laptop locks, 547	Event Viewer (Windows),
1078	data destruction/disposal,	1134
dead pixels, 615	1056-1057	firewalls, 484
dim images, 617, 634	data recycling/repurposing	mobile devices, 1055
distorted geometery, 618	low-level format versus	SOHO network security,
distorted images, 617	standard format, 1058	1064
flickering images, 617,	overwriting data, 1058	Windows networks, 862-865
634-635	wiping hard drives, 1058	hard drives, data
no image on screen, 614, 634	dictionary attacks, 1027	destruction/disposal, 1057
oversized images/icons,	digital security	
620-621	ACL, 1036	IDS, 972
pin wheels, 588, 603	antimalware,	IPS, 972
VGA mode, 613-614	1032-1033	Keychain (OS X), 938

laptops	leaked personal files/data,	passwords
cable/laptop locks, 547	1122	BIOS configuration, 36
password locks, 548	locator applications, 1051	BIOS security, 50-51
legacy systems, 972	microphones, 1124	changing, 1063
Local Security Policy, 769	multifactor authenti- cation, 1054	locks, 548
LoJack for Laptops, 51 malware	OS, 1053	passwd command (Linux) OS X), 943
	passcodes, 1050	patches, mobile devices,
antimalware software, 21, 926, 1032-1033,	patches, 1053	1053
1053-1134	profile requirements,	permissions, 1038
antivirus software, 21,	1056	phishing attacks, 1024
926, 1032-1033,	remote backups, 1052	physical security
1053	remote wipe programs,	biometrics, 1030, 1054
defining, 1023	1051	cable locks, 1030
ransomware, 1024	screen locks, 1050-1051	documents, 1030
removing, best practices, 1135	trusted/untrusted sources, 1055	entry control rosters, 1032
rootkits, 1024	unauthorized account	ID badges, 1030
spyware, 1023	access, 1123	key fobs, 1031
Trojan horses, 1024	unauthorized location tracking, 1123-1124	lock doors, 1029
troubleshooting,	unauthorized root access,	mantraps, 1029
1131-1134	1123	passwords, 1030
viruses, 1024, 1032-1033, 1134	MSCONFIG, 1134	privacy filters, 1032
	networks, 1058	RFID badges, 1031
worms, 1024	antenna placement, 1062	shredding documents,
MiTM attacks, 1028 mobile devices	AP placement, 1062	1030
	changing default SSID,	smart cards, 1031
antimalware software, 1053	1059	SOHO networks, 1066
antivirus software, 1053	disabling SSID	tokens, 1032
authenticator	broadcasts, 1061-1062	printers and data privacy,
applications, 1055		415-416
biometrics, 1054	encryption, 1060-1061 radio power levels, 1062	prohibited content/activity, addressing
BYOD versus corporate-	WPS, 1063	chain of custody, 900
owned devices, 1055	non-compliant systems,	documentation, 900
cameras, 1124	1027	
failed logins, 1052	OS, mobile devices, 1053	first response, 899
firewalls, 1055	,	incident responses, 899
full device encryption, 1054		Recovery Console (Windows XP), 1134

Secure Boot, 51	standard user accounts,	file servers, 970
shoulder surfing, 1026	1039	mail servers, 971
social engineering attacks,	system files/folders, 1042	print servers, 970
1026	user authentication,	proxy servers, 970
spear phishing, 1025	1042	VM, 962
SSO authentication and	users, 1039-1040 wireless networks	web servers, 969
mobile OS, 1012		service packs, Windows
tailgating, 1028 Terminal (OS X/Linux),	antenna placement, 1062	configuration, manually
1134	AP placement, 1062	installing packs during, 720-722
TPM, 51	changing default SSID, 1059	Services (Services.msc),
updates, 1027	disabling SSID	764-765, 788
user education, 1037-1038	broadcasts,	Services tab (MSCONFIG),
usernames, changing, 1063	1061-1062	775
UTM, 971	encryption, 1060-1061	services, troubleshooting
virtualization, 965	radio power levels, 1062	startup failures, 1092-1093
Wi-Fi encryption, 461-463	WPS, 1063	set-top boxes, custom PC
Windows PE, 1134	workstation, 1044	configurations, 347-348
Windows security, 1038	account management, 1047-1048	setup passwords, BIOS configuration, 36
administrator accounts, 1039	AutoRun, 1048-1049	SFC (System File Checker),
BitLocker, 1043	data encryption, 1049	1105
BitLocker To Go, 1043	passwords, 1045-1047	SFC command, 752
copying files/folders,	patches, 1049	SFC** command, 736
1040	updates, 1049	Shadow Copy feature
EFS, 1043-1044	zero-day attacks, 1026	(Windows 7/Vista), 680
file attributes, 1040	zombie/botnet attacks, 1026	shadowing, BIOS configu-
groups, 1039-1040	self-grounding, 888-889	ration, 36
guest accounts, 1039	separate pads (paper	sharing
moving files/folders, 1040	separation pads), laser printers, 370	files/folders (Windows security)
NTFS versus share	serial ports	administrative shares,
permissions, 1040	BIOS configuration, 35	1041-1042
power user accounts,	loopback plugs, 594	inheritance, 1041-1042
1040	servers	local shares, 1041
share permissions,	authentication servers, 971	propagation, 1041-1042
1040-1042	DHCP servers, 970	multifunction devices, 408
sharing files/folders,	DNS servers, 970	AirPrint, 415
1041-1042	exchange servers, email connections, 1007	Bonjour, 414-415

TCP/IP, 414	shutdowns, trouble-	smartphones
Windows, 414	shooting, 570, 1089	Apple iPhone 6, 12
permissions (Windows	Sidebar (Windows Vista), 678	Bluetooth, 551
security)	signal drops/weak signals,	cameras, 11
NTFS versus, 1040	troubleshooting (mobile	characteristics of, 550
sharing files/folders (Windows security),	devices), 1121	components, 11-15
1041	simple storage spaces, 783	credit card readers, 556
printers, 408	single-channel RAM config- urations, 109	data synchronization, 1010-1012
Ad-Hoc wireless networks, 411-412	single-sided memory	docking stations, 555
AirPrint, 415	modules, 111	IMEI, 1009
Bluetooth, 410	Siri. See virtual assistants	IMSI, 1009
	SiSoftware Sandra	Launch/GUI, 993-994
Bonjour, 414-415 Ethernet, 408-410	custom PC configurations,	microSD card slots, 556
TCP/IP, 414	315	microSD cards, 11
Wi-Fi, 410	Windows upgrades, 697	mobile payment services,
Windows, 414	site-local IPv6 addressing,	997
,	442	phablets, 551
wireless-hosted networks, 412	Six-Step Troubleshooting Theory (CompTIA), 17	ports, 11
screens, 933	SkyDrive. See OneDrive	Samsung Galaxy (Android),
Windows networks, 845	cloud storage	rear view, 13
administrative shares,	SLAT (Second-Level	SSO authentication, 1012
849	Address Translation),	storage, 11
custom file sharing, 846	963-964	tools/equipment, 19
drive mapping, 847	Sleep/Suspend/Standby	virtual assistants, 995-996
folder sharing, 845-846	option (Windows power options), 818	VPN, 1010
printer mapping, 850	slow data speeds, trouble-	WEA, 997
printer sharing, 849	shooting (mobile	S.M.A.R.T.
shell/terminal apps,	devices), 1121-1122	(Self-Monitoring, Analysis and Report
932-933 shorts (dead), trouble-	slow performance, trouble- shooting, 597-599	Technology) errors, troubleshooting, 603-604
shooting, 570	smart cameras, 551	smart TV, custom PC
shoulder surfing, 1026	smart card readers	configurations, 346
shredding documents, 1030, 1057	custom PC configurations, 339	SMB (Server Message Blocks), 455
SHUTDOWN command, 736, 741-743	laptops, replacing in, 526 smart cards	smoke/burning smells, troubleshooting, 585
ohutdown command (Linux/OS X), 942	digital security, 1036 physical security, 1031	SMTP (Simple Mail Transfer Protocol), 454
	±	

snapshots, Time Machine (Mac OS), 930-931	licensing, 900  commercial licenses, 902	radio power levels, 1062 static IP addresses, 1064
SNMP (Simple Network	DRM, 901	WPS, 1063
Management Protocol), 458	enterprise licenses, 903	wired/wireless routers
social engineering attacks,	EULA, 901	channels, 463
1026	open source software,	DHCP, 467
social media/texting,	901-902	DMZ, 466
communication methods/profes-	personal licenses, 903	firmware, 468
sionalism, 907-908	OS, 21, 15-16	NAT, 464
Socket AM3 (AMD CPU),	trusted/untrusted sources, 1036	port forwarding, 465
226-227	utility programs, defining,	port triggering, 466
Socket AM3+ (AMD CPU),	16	QoS, 468
227-228	virtualization software, 21	UPnP, 468
Socket FM1 (AMD CPU), 228-229	Windows, installing during	sound
Socket FM2 (AMD CPU),	configuration, 718	headsets, mobile devices, 554
229-230	SOHO (Small-Office Home-Office) networks	microphones
Socket FM2+ (AMD CPU), 230	RAID arrays, 194	custom PC configu- rations, 341-342
SO-DIMM memory,	security, 1058	installing, 341-342
107-109, 510-511	antenna placement, 1062	laptops, 542
soft clicking noises,	AP placement, 1062	Sound icon (Control
troubleshooting, 599	changing default SSID,	Panel), 823
soft resets, troubleshooting,	1059	speakers
1118	changing default usernames/passwords,	custom PC configu-
software	1063	rations, 344
antimalware software, 21, 926, 1032-1033, 1134	content filtering/parental	mobile devices, 554
antivirus software, 21, 37,	controls, 1065	replacing in laptops, 535
926, 1032-1033, 1134	disabling SSID broadcasts,	surround sound, home
apps, defining, 15	1061-1062	theater PC, 310
data recovery software,	encryption, 1060-1061	sound cards
612-613	firewalls, 1064	configuring, 128-129
defining, 15-16	firmware updates,	gaming PC, 308
driver files, 21	1065-1066	installing, 127-128
importance of understanding, 16	MAC filtering, 1064	USB audio devices, installing, 128
installing/managing	physical security, 1066	South Bridge chips
packages via apt-get	port disabling, 1065	(chipsets), 78-79
command (Linux/OS X), 946	port forwarding/ mapping, 1065	spanned arrays, 781

spare parts/equipment, 21-22	SSID (Service Set Identifiers)	STOP errors, trouble- shooting, 1078-1081,
SPDIF (digital) audio, 286	troubleshooting, 626	1089
speakers beep codes, 573 custom PC configurations,	wireless network security, 1059-1062 SSL (Secure Socket Layers),	storage cloud-based storage, iCloud (OS X), 937-938
344 laptops, replacing in, 535 mobile devices, 554, 641 riser cards, installing, 148-149 troubleshooting, 641	456 SSO (Single Sign-On) authentication, mobile OS, 1012 standard think clients, configuring, 311 standard user accounts	component storage, 884-885  antistatic bags, 886  ESD (grounding) straps, 886-887  ESD mats, 888 self-grounding, 888-889
spear phishing, 1025 special function keys, laptops, 544-545	(Windows), 1039 Start Screen (Windows 8/8.1), 677-678	drives, replacing in laptops, 521-524
spin rates, hard disk drives, 170-171 splitters, coaxial cabling, 435	startup, troubleshooting boot failures Linux, 1085-1087	flash card readers, 181-183 flash drives, 179-180 flash memory devices and FORMAT command,
splitting partitions (Disk Management), 779	OS X, 1088 Windows, 1082-1084	746 hard disk drives, 169
spontaneous shutdowns/ restarts (Windows), troubleshooting, 1089	device startup failures, 1091 service startup failures, 1093	areal density, 171 cache size, 171 eSATA drives, 177-178
Spotlight feature (Mac OS), 936 spudgers, 19	static IP addressing, 444 client-side DHCP settings, 445-446	external drives, 170 internal drives, 170-176
spyware, 1023 SRAM (Static Random-	client-side DNS addresses, 447-450	optical drives, 172-176 SATA drives, 172-176 spin rates, 170-171
Access Memory), 102 SSD (Solid-State Drives), 184	client-side IP addresses, 447-449 SOHO network security, 1064	SSD, 172-176 hot-swappable drives, 187-188
eMMC, 186 hybrid drives, 186 installing, 172-176	TCP/IP  alternate configuration,  446-447	OneDrive cloud storage (Windows), 688-689 optical drives
sSH (File Transfer Protocol), 453	user configured advanced settings, 450	BDXL drives, 164 Blu-ray drives, 162-164
	sticking keys, trouble- shooting, 635	burning discs in Linux, 168 burning discs in Mac OS X, 168

burning discs in	support/help websites, 22	EXPLORER, 788
Windows, 165-168	surge suppressors, trouble-	displaying drive contents,
CD drives, 162-164	shooting, 578	794, 797-798
drive speeds, 164	surround sound audio,	displaying files/folders, 797-798
DVD drives, 162-164	home theater PC, 310	
RAID	switches, 482	File Explorer (Windows 8/8.1/10), 796-797
SATA RAID arrays, 190-194	Sync (Google), 1131	Libraries (Windows
	synchronization (data), mobile OS, 1010-1012	7/8/8.1/10),
SOHO RAID arrays, 194	System BIOS. See BIOS,	798-799
types of, 189-190	UEFI	Windows Explorer
removable-media devices	system boards. See mother-	(Windows Vista/7), 794-795
and FORMAT	boards	MSCONFIG, 788
command, 746	system/electrical testing	MSINFO32, 788, 799
smartphones, 11	tools, 19	MSTSC, 791-793
SSD, 184-186	system images, VM, 963	NOTEPAD, 788, 794
storage cards, 140	System Information tool	REGEDIT, 788-789
tablets, 11	custom PC configurations, 314	backing up Registry
tape drives, 194-195	Windows upgrades, 697	before editing, 790
storage screw kits, 18	system lockouts, trouble-	making changes to
Storage Spaces, 783-785	shooting, 1117-1118	Registry by importing
STP (Shielded Twisted-Pair) cabling,	system lockups, trouble-	text files, 790
428	shooting, 570-571	System Restore
straight-blade screwdrivers,	system manuals, 39	best practices, 803
18	System properties sheet	enabling/disabling, 803
streaks (printers), trouble-	(Control Panel), 814-817	restore points, 802
shooting, 645-646	System Recovery Options (Windows), 1107-1108	Windows Update, 804
streaming media, home server PC configu-	System Restore	т
rations, 313	best practices, 803	•
striped arrays, 781	enabling/disabling, 803	tablets
su command (Linux/OS X),	restore points, 802	Apple iPad mini 2, rear
946	system updates, 924	view, 12
subnetting, IPv4, 439	system utilities (Windows)	cameras, 11
subsystems, defining, 5	CMD, 788, 791	characteristics of, 550
suction cups, 19	DXDIAG, 788, 801	components, 11-15
sudo command (Linux/OS X), 946		credit card readers, 556
SuperMulti DVD drives,		docking stations, 555 microSD card slots, 556
163		microsid card stots, 330

microSD cards, 11	public/private addresses, 440	Terminal (OS X/Linux), 1134
ports, 11	subnetting, 439	terminal/shell apps,
storage, 11	viewing address	932-933
tools/equipment, 19 troubleshooting, 614	information, 443-444	terrestrial wireless. See line of sight
tailgating, 1028	IPv6	testing
tape drives, 194-195	addressing, 441	electrical testing,
taskbars (Windows),	anycast addressing, 442	multimeters, 588-592
688-690	compatibility addressing, 442	power supplies, 592-593
TASKKILL command, 736, 740	global unicast addressing, 442	tethering/hotspots, mobile devices, 554, 998
TASKLIST command, 736, 743-744	link-local addressing, 442	text, editing via vi command (Linux/OS X), 946
Task Manager, 770-773	multicasting, 442	texting/social media,
Task Scheduler, 766-767	site-local addressing, 442	communication
tasks (Windows), creating,	special addressing, 442	methods/profes-
766-767	viewing address information, 443-444	sionalism, 907-908
TCP (Transmission Control Protocol)	zero compression, 441	thermal paste/phase-change material, 18, 232-234
sessions, 451	multifunction devices,	thermal printers
TCP/IP, 436	sharing, 414	cleaning, 388
advertising, 440	printers, sharing, 414	heating element, 385, 388
dynamic IP addressing, 444	static IP addressing, 444	maintenance, 388
client-side DHCP settings, 445-446	client-side DHCP settings, 445-446	paper, 385-387 ribbons, 385
client-side DNS addresses, 447-450	client-side DNS addresses, 447-450	thermal feed assembly, 385
client-side IP addresses, 447-449	client-side IP addresses, 447-449	thermal print process, 386 troubleshooting
TCP/IP alternate config- uration, 446-447	TCP/IP alternate config- uration, 446-447	faded prints, 647 streaks, 646
TCP/IP user-configured	TCP/IP user configured	thin clients
advanced settings, 450	advanced settings, 450	configuring, 312
gateways, 451	user-configured advanced	virtualization, 961
IPv4, 436	settings, 450	Thin Ethernet, 433
APIPA IP addresses, 440	TechNet website (Microsoft), 22	three-way mirror storage spaces, 783
CIDR, 439	Telnet, 453-454	Thunderbolt cards, 138-140
Class A/B/C IP address ranges, 437-438	temperature (environmental	Thunderbolt drives, 600
multicasting, 442	controls), 896	

Thunderbolt interfaces, 271-272	printer maintenance tools, 20	top/front-panel connectors, motherboards, 82-83
DisplayPort connectors	software/OS, 21	Torx drivers, 18
and, 278	spare parts, 21-22	touchpads
DVI connectors and, 282	system/electrical testing	custom PC configurations,
Time Machine backups	tools, 19	339
(Mac OS), 926, 930-931	troubleshooting tools	laptops, 10, 532
TLP (Transport Layer Security), 456	antimalware, 1125	touchscreens
TN displays, 349, 541	Apple Configurator, 1130-1131	custom PC configurations, 345
tokens (physical security),	app scanner, 1125	laptops. digitizers, 543
1032	backups, 1129-1130	mobile devices, trouble-
tone generator and probe	BIOS/UEFI, 1105	shooting, 639
kits, 20, 489, 627	Cell Tower Analyzer,	OS X gestures/touches, 938
toner (printers)	1129	toxic waste, handling, 889
changing, 371	command prompt	batteries, recycling, 890
cleaning/maintenance, 371	(Windows), 1116	CRT displays, recycling,
laser printers, 370-371, 376	DEFRAG, 1110	891
recycling, 371, 890	factory resets/clean	LCD-CCFL displays,
toner vacuums, 20, 657	installs, 1125-1126	recycling, 891
troubleshooting, 647	Force Stop, 1128	toner, recycling, 890
tools/equipment	Google Sync, 1131	TP (Twisted-Pair) cabling
Administrative Tools	logs (Windows), 1105	grades of, 428
(Windows), 685-686	MSCONFIG, 1110	RJ-11 connectors, 431-432
basic tools, 18	REGEDIT, 1111	RJ-45 connectors, 431-432
mobile devices, disassembling, 644	REGSVR32, 1110	STP cabling, 428
networking tools, 19	repair discs (Windows), 1108	T568A (EIA-568A) standard, 429-431
cable strippers, 20, 488,	restores, 1129-1130	T568B (EIA-568B)
627	Safe Mode, 1111-1115	standard, 429
cable testers, 490	SFC (Windows), 1105	UTP cabling, 429
crimpers, 488	System Recovery	TPM (Trusted Program
cutting tools, 487	Options (Windows),	Modules), BIOS configu-
loopback plugs, 491	1107-1108	ration, 51
multimeters, 489	uninstall/reinstall apps,	TRACERT command, network trouble-
punchdown tools, 489	1126-1127	shooting, 627, 631
tone generator and probe kits, 489	uninstall/reinstall/repair tools, 1116	transfer belts/rollers, laser printers, 370
Wi-Fi analyzers, 491-492	Wi-Fi Analyzer, 1128 Windows PE, 1109	transfer speeds, trouble- shooting, 625

transparency media	system lockouts,	burning smells/smoke, 585
inkjet printers, 381	1117-1118	burn-ins (ghost images),
laser printers, 378	unauthorized account	619-620
TRIM command, trouble-	access, 1123	cabling
shooting hard drives, 599 triple-channel RAM config-	unauthorized location tracking, 1123-1124	blank screen on bootup, 574-575
urations, 110	unauthorized root access,	RAID arrays, 602
Trojan horses, 1024	1123	read/write failures, 596
troubleshooting	uninstall/reinstall apps, 1126-1127	capacitors (power supplies) 583, 586-587
APIPA/link-local addresses, 623	unintended Bluetooth pairings, 1122	chipsets, overheating, 597
apps, 639, 1116	unintended Wi-Fi	clicking noises (loud/soft),
antimalware, 1125	connections, 1122	599
Apple Configurator, 1130-1131	Wi-Fi Analyzer, 1128	CMOS
	artifacting (video), 615-616	BIOS time/settings resets, 575-576
app scanner, 1125 backups, 1129-1130	audio, mobile devices, 641	bootup failures, 600
cameras, 1124	batteries PIOS view (actions	color patterns (video), 616
Cell Tower Analyzer, 1129	BIOS time/settings resets, 575-576	CompTIA Six-Step Troubleshooting
configurations/settings,	mobile devices, 636	Theory, 17
1119-1121	beep codes, 572-573	connectivity (networks)
data transmission overlimit, 1123	BIOS beep codes, 572-573	intermittent connectivity 625
	bootup failures, 600	limited/local connectivity
factory resets/clean installs, 1125-1126	error messages, 573-574	623-624
Force Stop, 1128	failed updates, 56-57	no connectivity, 622-623
Google Sync, 1131	RAID arrays, 602	Control Panel trouble-
hard resets, 1118-1119	time/settings resets,	shooting options, 824
high resource utilization,	575-576	convertible 2-1, no image on screen, 614
1124-1125	BIOS/UEFI, 1105	CPU
leaked personal files/data, 1122	blink codes, 572	beep codes, 573
microphones, 1124	bootups	overheating, 570, 597
power drain, 1121	ard drives, 602	crash screens, 588, 603
restores, 1129-1130	blank screen on bootup, 574-575	dead pixels, 615
signal drops/weak signals, 1121	booting to incorrect devices, 576	desktops, no image on screen, 614
slow data speeds, 1121-1122	bootup failures, 600 BSOD, 588, 603	devices with Device Manager, 761-762
soft resets, 1118	DOOD, 100, 001	dim images, 617

displays/screens	error-checking, 609-613	link-local addresses/APIPA, 623
artifacting, 615-616	external enclosures, 604-605	Linux
burn-ins (ghost images), 619-620	loud clicking noises, 599	boot failures, 1085-1087
color patterns, 616	OS not found errors, 601	GRUB/LILO, 1096
dead pixels, 615	overheating, 597	kernel panic, 1097-1098
dim display, 634	partitioning, 598	missing GUI, 1104
dim images, 617	PATA drives, 603-605	multiple monitor
distorted geometery, 618	portable hard drives,	misalignment/
distorted images, 617	intermittent failures, 584	orientation, 1102-1103
flickering display, 634, 635	read/write failures, 596	service startup failures, 1093
flickering images, 617 no display, 634	Recycle Bin, 606 SATA drives, 597-600,	system performance,
no image on screen, 614	603-605	1094-1095
oversized images/icons,	screwdrivers, 604	uninstall/reinstall/repair tools, 1116
620-621	soft clicking noises, 599	loading GUI, 1104
VGA mode, 613-614	SSD, 599-600	locked systems, 570-571
distorted geometry (video), 618	TRIM command, 599 Windows-based disk	lockups, mobile devices,
distorted images, 617	tools, 606	loud noises, 583
fans, 578-579	images	malware, 1131-1135
dust/dirt, 581	dim images, 617	memory
installing/replacing fans,	distorted geometery, 618	beep codes, 573
583	distorted images, 617	system lockups, 570-571
spinning fans, no power	flickering images, 617	mice, intermittent failures,
to other devices, 584	ghost images (burn-ins),	584
FireWire drives, 600	619-620	missing GUI, 1104
flash drives, 584	oversized images/icons, 620-621	missing OS, 1104
flickering images, 617	indicator lights, 585, 638	mobile devices, 1116
ghost cursors (mobile devices), 636	intermittent device failures,	antimalware, 1125
GPS, 641	584	Apple Configurator,
hard drives	keyboards	1130-1131
bootups, 600-602	intermittent failures,	app scanner, 1125
defragmenting, 607-609	584	apps not loading, 639
bootup failures, 600	mobile devices, 635	backups, 1129-1130
drive not recognized,	laptops, no image on	hatteries, 640-642
600-601	screen, 614	battery not charging, 636
	LCD displays, 619-620	

Bluetooth connectivity, 638-639	power supplies, 637 restores, 1129-1130	intermittent connectivity, 625
cameras, 1124	signal drops/weak signals,	IPCONFIG command,
Cell Tower Analyzer,	1121	627-629
1129	slow data speeds,	IP conflicts, 625
configurations/settings, 1119-1121	1121-1122 soft resets, 1118	limited/local connectivity, 623-624
data transmission	speakers, 641	loopback plugs, 627
overlimit, 1123	sticking keys, 635	NBTSTAT command,
dim display, 634	system lockouts,	627, 631
disassembly process, 642-644	1117-1118	NET command, 627,
displaying to external	touchscreens, 639 unauthorized account	632 NETDOM command,
monitors, 639	access, 1123	627, 632-633
email decryption, 640 factory resets/clean	unauthorized location tracking, 1123-1124	NETSTAT command, 627, 631
installs, 1125-1126	unauthorized root access,	no connectivity, 622-623
flickering display, 634-635	1123	NSLOOKUP command, 627, 633
Force Stop, 1128	uninstall/reinstall apps, 1126–1127	performance, 625
frozen systems, 641	unintended Bluetooth	PING command,
ghost cursors, 636	pairings, 1122	627-628
Google Sync, 1131	unintended Wi-Fi	punch down tools, 627
GPS, 641	connections, 1122	RF signals, 626
hard resets, 1118-1119	Wi-Fi Analyzer, 1128	SSID not found errors,
high resource utilization,	wireless connectivity, 638	626
1124-1125	motherboards	tone generator and probe, 627
intermittent wireless,	beep codes, 573	TRACERT command,
635	blank screen on bootup,	627, 631
leaked personal files/data, 1122	574-575	transfer speeds, 625
microphones, 1124	dust/dirt, 581	wireless locators, 627
no display, 634	indicator lights, 585	wire strippers, 627
no power, 637	no power, 577	no power, 577-578
num lock indicator lights, 638	overclocking, 572 SATA host adapters, 597	num lock indicator lights (mobile devices), 638
overheating, 641	networks	OS installation errors,
performance, 640	cable testers, 627	601-602
pointer drift, 637	crimpers, 627	OS X
power drain, 1121	IFCONFIG command,	boot failures, 1088
power winni, 1121	628-630	kernel panic, 1090-1091, 1097-1098

multiple monitor	Terminal (OS X/Linux),	error codes, 655-656
misalignment/ orientation,	1134	faded prints, 646-647
orientation, 1101-1102	Windows PE, 1134	garbled characters on
pin wheels, 1081-1082	performance, 597-599	paper, 649
service startup failures,	mobile devices, 640	ghost images, 647
1093	networks, 625	low-memory errors,
system performance,	pin wheels, 588, 603	651-652
1095	plasma displays, 620	no image on printer
uninstall/reinstall/repair	pointer drift (mobile devices), 637	display, 657 paper jams, 648-649
tools, 1116	POST code beeps, 572-573	paper not feeding, 647
overclocking, 571-572	•	printer installations, 654
overheating, 578	POST error messages, 573-574	printer will not print,
airflows, 579-580	power outages, 577-578	653
chipsets, 597	power supplies	printing blank pages,
CPU, 570, 597	airflows, 579-580	657
dust/dirt, 581	BIOS time/settings	streaks, 645-646
fans, 578-579, 583	resets, 575-576	toner not fusing to paper,
hard disks, 597	capacitors, 583, 586-587	647
mobile devices, 641	dust/dirt, 581	tools, 657-658
overloading, 578	failures, 570	vertical lines on page,
power supplies, 570	loud noises, 583	649-650
video/displays, 615	mobile devices, 636-637	processors, beep codes, 573
overloading, 578	no power, 577-578	projectors
oversized images/icons,	overheating, 570,	artifacting, 615-616
620-621	578-581	burn-ins (ghost images),
PATA, hard drives,	overloading, 578	619-620
603-605	power supply testers,	color patterns, 616
PC security	592-593	dead pixels, 615
antimalware software,	step-by-step procedure,	dim images, 617
1134	585-586	distorted geometery, 618
anti-virus software, 1134	printers	distorted images, 617
Event Viewer	access denied messages,	flickering images, 617
(Windows), 1134	653	no image on screen, 614
MSCONFIG, 1134	backed-up print queues,	overheating, 615
Recovery Console	650-651	oversized images/icons,
(Windows XP), 1134	color prints in wrong	620-621
refresh/reset, 1134	print color, 653	VGA mode, 613-614
• •	connectivity issues, 649	proprietary crash screens,
	creased paper, 647	1078
		RAID arrays, 602-603

tablets, 614	repair discs (Windows), 1108
, ·	restores, 1129-1130
	Safe Mode, 1111-1115
	screwdrivers, 604
	,
	SFC (Windows), 1105
	System Recovery Options (Windows),
	1107-1108
,	tone generator and probe
,	627
Cell Tower Analyzer, 1129	uninstall/reinstall apps, 1126-1127
command prompt (Windows), 1116	uninstall/reinstall/repair tools, 1116
crimpers, 627	Wi-Fi Analyzer, 1128
DEFRAG, 1110	Windows-based disk
disassembling mobile	tools, 606
devices, 644	Windows PE, 1109
external enclosures,	wireless locators, 627
	wire strippers, 627
3 3	touchscreens (mobile
	devices), 639
-	transfer speeds, 625
o •	unrecognized hard drives,
9 1	600-601
	UPS, 578
	USB hard drives
, ,	nonbootable disks, 601
	unrecognized drives, 600
	VGA cards, 613-614
	video
594-596	artifacting, 615-616
power supply testers.	beep codes, 573
592-593	burn-ins (ghost images),
printer tools, 657-658	619-620
punch down tools, 627	color patterns, 616
Recycle Bin, 606	dead pixels, 615
REGEDIT, 1111	dim images, 617
REGSVR32, 1110	distorted geometery, 618
	Thunderbolt drives, 600 tools  antimalware, 1125 Apple Configurator, 1130-1131 app scanner, 1125 backups, 1129-1130 BIOS/UEFI, 1105 cable testers, 627 Cell Tower Analyzer, 1129 command prompt (Windows), 1116 crimpers, 627 DEFRAG, 1110 disassembling mobile devices, 644 external enclosures, 604-605 factory resets/clean installs, 1125-1126 Force Stop, 1128 Google Sync, 1131 logs (Windows), 1105 loopback plugs, 594, 627 MSCONFIG, 1110 multimeters, 588-592 network command-line tools, 627-633 POST cards, 594-596 POST hex codes, 594-596 power supply testers, 592-593 printer tools, 657-658 punch down tools, 627 Recycle Bin, 606 REGEDIT, 1111

distorted images, 617 flickering images, 617 no image on screen, 614 overheating, 615 oversized images/icons, 620-621 VGA mode, 613-614 Windows boot failures, 1082-1084 boots to safe mode, 1096 BSOD, 1078-1081, 1089 command prompt, 1116 compatibility errors, 1093 DEFRAG, 1110 device startup failures, 1091 file associations, 1096 loading GUI, 1104 logs, 1105 missing DLL messages, 1092 missing GUI, 1104 missing OS, 1104	system performance, 1094 System Recovery Options, 1107-1108 uninstall/reinstall/repair tools, 1116 Windows PE, 1109 TRS jacks. See audio jacks; audio, audio mini-jacks trusted/untrusted software sources, 1036 turning on/off, power supplies, 323 TV over-the-air digital TV, antennas, 435 TV boxes (cable/satellite/ fiber). See set-top boxes TV tuner cards, 145-146 tv tuners, home theater PC, 310 two-way mirror storage spaces, 783	Ultrabooks, 9 unauthorized account access, troubleshooting (mobile devices), 1123 unauthorized location tracking, troubleshooting (mobile devices), 1123-1124 unauthorized root access, troubleshooting (mobile devices), 1123 UNC (Universal Naming Conventions) folders, 848-849 unexpected shutdowns, troubleshooting, 570 UniDIMM, 109, 511 uninstalling/reinstalling apps, 1126-1127 unrecognized hard drives, troubleshooting, 600-601 untrusted/trusted software sources, 1036 updating antimalware updates, 926 antivirus updates, 926 apps, 1127
MSCONFIG, 1110  multiple monitor  misalignment/  orientation,  1098-1100	UDF (Universal Disc Format), CD/DVD burning, 166	drivers, 926 embedded systems, 973 firmware, 926, 1065-1066 Flash updates, BIOS, 54-56
opening files, 1096 REGEDIT, 1111 REGSVR32, 1110 repair discs, 1108 Safe Mode, 1111-1115 service startup failures, 1092 SFC, 1105 shutdown, 1089	UDP (User Datagram Protocol) sessions, 350 UEFI (Unified Extensible Firmware Interface). See also BIOS advantages of, 33 Flash ROM BIOS versus, 33 troubleshooting, 1105 web resources, 34	legacy systems, 973 security updates, 1027 system updates, 924 Windows installing during configuration, 718 Microsoft Update, 718-720 Windows Update, 718-720, 804
spontaneous shutdowns/		workstations, 1049

restarts, 1089

workstations, 1049

upgrading	host adapters, BIOS config-	UTM (Un
memory, 100-101	uration, 35-36, 43	Manage UTP (Uns
Windows	network adapters, 135	Twiste
upgrade installations, 699	ports, 255-256	429
0,,,	cable adapter kits, 262-265	
upgrade paths, 694-698	USB 1.1 standard,	V
Windows upgrade tools	258-260	
USMT, 785-788 WET, 785-787	USB 2.0 standard, 258-260	vacuum sy mental
Windows Upgrade Advisor, 785	USB 3.0 standard, 258-260	VDSL (Ve
UPnP (Universal Plug and Play), SOHO wired/	USB 3.1 standard, 258-261	VDSL2 (V Bit-Rat
wireless routers, 468	SATA to USB converters,	470-47
U.S. Department of Defense, wiping hard	18	vehicle me
drives, 1058	tethering, mobile devices,	ventilatior control
USB (Universal Serial Bus)	USB 3.0 function, BIOS	VGA card
add-on cards, 257	configuration, 36	shootin
audio devices, 128 BIOS configuration, 35-36,	USB Legacy, BIOS configuration, 35	VGA video 273-27
43	user accounts, switching	DVI-I to
boot method, Windows	between, 946	283-
bootup, 698 cabling	user authentication, 1034, 1042	HDMI t cable
adapter kits, 262-265	user education (security),	vi comma
header cable connectors,	1037-1038	946
256	user state	video
cards, 136-138	defining, 785	audio/vio
drives	USMT, 785-788	work conf
flash drives, trouble- shooting, 584	WET, 785-787	BNC axi
hard drives, trouble-	user/power-on passwords,	281
shooting, 600-601	BIOS configuration, 36	camcord
safely ejecting from, 188	usernames, changing (SOHO network	conf
flash memory devices and	security), 1063	compone
FORMAT command,	USMT (User State	composi
579	Migration Tool)	280

Migration Tool),

utility programs, defining,

785-788

16

generic hubs, 257

bus-powered bubs, 257

self-powered bubs, 257

nified Threat ement), 971 shielded ed-Pair) cabling,

stems (environcontrols), 896 ery High Bit-Rate 470-472 Very High te DSL version 2), 2 ounts, 547 n (environmental s), 896 ls, troubleng, 613-614 o connectors, o VGA adapters, 284 o VGA adapter es, 282 nd (Linux/OS X), deo editing kstations, figuring, 304-306 ial connectors, 274, lers, custom PC figurations, 343 ent connectors, 274 ite connectors, 274,

DisplayPort connectors,

274, 277-278

display settings, configuring antiglare filters, 358 brightness/lumens, 358 frame rates, 357 privacy filters, 358 refresh rates, 356-357 resolution, 352-356 DVI connectors, 274-279 copy protection, 276 DVI to HDMI adapter cables, 283 Thunderbolt interfaces and, 282 DVI-I connectors, 283-284 gaming PC, 308 graphic/CAD/CAM design workstations, 303 HDMI connectors, 273, 276-279, 282-283	flickering images, 617 no image on screen, 614 overheating, 615 oversized images/icons, 620-621 VGA mode, 613-614 VGA connectors, 273-277 DVI-I to VGA adapters, 283-284 HDMI to VGA adapter cables, 282 VGA mode, trouble- shooting, 613-614 video cards, 129 AMD CrossFire multi-GPU configuration, 133 audio/video editing workstations, 305 BIOS configuration, 130	print to PDF, 393-394 print to XPS via Windows, 393  Virtual XP mode (Windows 7), 685 virtualization  BIOS configuration, 36, 48-49 CPU, 210 emulators, 959, 963-964 host/guest virtualization, 959-960 hypervisors, 959-961 processors, 963  AMD processors, 49 custom PC configurations, 316-317 Intel processors, 49 resource requirements, 963 SLAT, 963-964
KVM switches, 346 Mini-DIN-6 connectors, 280 RCA connectors, 279 S-video (Mini-DIN-4) connectors, 274, 279 set-top boxes, custom PC configurations, 347-348 smart TV, custom PC configurations, 346 troubleshooting artifacting, 615-616 beep codes, 573 burn-ins (ghost images), 619-620 color patterns, 616 dead pixels, 615 dim images, 617 distorted geometery, 618 distorted images, 617	drivers, 131, 134  installing, 134, 148, 151  NVIDIA SLI  multi-GPU configu- ration, 133  removing, 131-133  video capture cards, 146  webcams  custom PC configu- rations, 342-343  installing, 343  laptops, 542  Windows, 674  virtual assistants (smartphones), 995-996  virtual memory, 99, 816-817  virtual printers print to file, 392-393 print to image, 394-395	slat, 963-964 thin-client virtualization, 961 virtualization software, 21 virtualization workstations, configuring, 306-307 VM, 958-960 emulator requirements, 963 exam preparation, 962 network requirements, 965 purpose of, 961 resource requirements, 963 security requirements, 965 servers, 962 system images, 963

Windows network connections, 851

VMM, 958-960	W	antenna connectors,
emulator requirements,		laptops, 541
963	WAN (Wide Area	calling, 993
network requirements, 965	Networks), 481	device sharing, 410
	WAP (Wireless Access	encryption, 461-463
processors, 963	Points), 483	MIMO, 460-461
security requirements, 965	waterproofing/protective covers, mobile devices,	network standards, 458-460 unintended connections,
Windows, 49	555	troubleshooting (mobile
viruses, 1024	wattage versus amperage,	devices), 1122
antivirus software, 21,	320	WPS, wireless network
1032-1033, 1134	weak signals/signal drops,	security, 1063
mobile devices, 1053	troubleshooting (mobile devices), 1121	wildcards, Windows command line, 739
updates, 926	wearable technology	Windows
Boot Virus Detection	devices, 551	
(Antivirus Boot Sector), BIOS configuration, 37	WEA (Wireless Emergency Alerts), 997	Ad-Hoc wireless networks and device sharing, 411
troubleshooting, 1134	web resources	Add Printer option, 395
VM (Virtual Machines), 958-960	help/support websites, 22	administrative tools, 685-686
emulator requirements, 963	manuals, 39, 55	Component Services, 769
exam preparation, 962	UEFI, 34	Computer Management,
network requirements, 965	virtualization, Windows, 49	756
purpose of, 961	web servers, 969	Data Sources (ODBC),
resource requirements, 963	webcams	769
security requirements, 965	custom PC configurations, 342-343	Device Manager, 757-763
servers, 962	installing, 343	Local Security Policy,
system images, 963	laptops, 542	769
VMM (Virtual Machine	weight limitations (personal	MMC, 757-788
Manager), 958-960	safety), 892	MSCONFIG, 773-775
emulator requirements, 963 network requirements, 965	WEP (Wired Equivalent Privacy), 461-462	Performance Monitor, 763
processors, 963	WET (Windows Easy	Print Management, 768
security requirements, 965	Transfer), 785-787	Services (Servies.msc),
volumes, Disk	Wi-Fi	764-765, 788
Management, 778-779	analyzers, 20	starting, 756
VPN (Virtual Private	mobile devices, 1128	Task Manager, 770-773
Networks), 1035	networking projects,	I word Intuiting City (10-11)
mobile OS, 1010	networking projects, 491-492	

Task Scheduler, 766-767	HELP command, 736,	Microsoft Update,
Windows Memory	755	718-720
Diagnostics, 769	MD (MKDIR)	software installations,
administrator accounts,	command, 736, 744	718
1039	RD (RMDIR) command,	time/date/language/
Belarc Advisor, 697	736, 744	region settings, 718
boot drives, 725	ROBOCOPY command,	update installations, 718
boot methods, 698	736, 749-750	Windows Update,
command-line tools	SFC command, 752	718-720
administrative privileges,	SFC** command, 736	workgroup setups, 717
737	SHUTDOWN	Control Panel, 804
BOOTREC command,	command, 736,	Category view, 805-807
736, 740-741	741-743	configuring display
CD (CHDIR) command,	standard privileges, 737	settings, 810-812
736, 744-745	starting command	Devices and Printers
CHKDSK command,	prompt sessions with	folder, 822
753	CMD.EXE, 737-739	finding applets, 807
CHKDSK** command,	TASKKILL command,	Folder Options, 812-814
736	736, 740	HomeGroup (Windows
Command/? command,	TASKLIST command, 736, 743-744	7/8/8.1/10) feature,
737, 755	, and the second	822
COPY command, 736,	wildcards, 739	Icon views, 807
748	XCOPY command, 736, 748-749	Internet Options icon,
$DEL^*$ command, 736,		824-825
745	command prompt, 1116	power options, 818-820
DIR command, 736, 754	comparing	Programs and Features,
DISKPART command,	desktops between versions, 677-679	821-822
751	****	properties sheets, 809
DISKPART** command,	features between versions, 675-676	shortcuts to Control
736	***	Panel functions, 809
EXIT command, 736,	Compatibility mode, 681-684	Sound icon, 823
755	configuring	starting, 805
EXPAND command,		switching views, 807
737, 755	domain setups, 717	System properties sheet,
FORMAT command, 736, 745-748	driver installations, 718	814-817
	loading alternative	troubleshooting options,
GPRESULT command, 736, 754	drivers, 717	824
GPUPDATE command,	manual service pack installations, 720-722	views, 679
736, 753	instatutions, 120-122	CPU, 674
,		DEFRAG, 1110
		,

710-711

differences between versions, 674	image deployments, 705-707	printer mapping, 850 printer sharing, 849
Disk Management	multiboot installations,	proxy servers, 855
adding arrays, 781 Change Drive Letters	701-702 OS on OS X, 940	Remote Assistance, 857
and Paths, 780-781	remote network instal-	Remote Desktop, 857 shares, 845-850
Drive Status, 775	lations, 705	UNC, 848-849
Extend Volume, 778	repair installations, 702-704	VPN connections, 851
Initialize Disk, 777 mounting hard drives, 779-780	unattended installations, 704-705	Windows 7 network locations, 859-860
New Simple Volume, 777	upgrade installations, 699	Windows 8/8.1 network locations, 860
	Libraries (Windows	wired connections, 854
Shrink Volume, 778	7/8/8.1/10) and	wireless connections, 854
splitting partitions, 779 DLL messages, trouble-	EXPLORER, 798-799 logs, 1105	workgroup networks,
shooting, 1092	•	840-841, 845
Event Viewer, 1134	memory, 674, 816-817	WWAN (cellular) connections, 855
File Explorer (Windows	microUSB connectors, mobile devices, 553	optical discs, burning,
8/8.1/10) and	MSCONFIG, 1110, 1134	165-168
EXPLORER, 796-797	multifunction devices	partitioning, 707
file systems, 712		basic disks, 710
3TB hard drives and,	configuring, 401-402	
715	installing, 395-396	creating partitions during installations,
converting via	sharing, 414	710-711
CONVERT.EXT,	networks	dynamic disks, 710
716 exFAT (FAT64),	administrative shares, 849	extended partitions, 708
713-714 FAT32, 713	alternative IP addresses, 866-868	factory recovery partitions, 723
full formatting, 717	dial-up connections,	GPT partitions,
NTFS, 714-715	852-853	709-710
quick formatting, 717	domain networking, 844	MBR partitions, 709-710
guest accounts, 1039	drive mapping, 847	overview of, 708
hot-swappable drives, safely	file sharing, 846	primary partitions, 708
ejecting, 187	firewalls, 862-865	power options
installing	folder sharing, 845-846	Balanced power plan,
clean installations, 700-701	HomeGroup networks, 842-846, 850	819
creating partitions during installation,	NIC, 868-872	changing power plans, 820

Hibernate option, 818	power user accounts,	BSOD, 1078-1081,
High Performance power plan, 819 Power Saver power plan, 819	1040 share permissions, 1040-1042 sharing files/folders,	1089 command prompt, 1116 compatibility errors, 1093
Sleep/Suspend/Standby option, 818	1041-1042 standard user accounts,	DEFRAG, 1110 device startup failures,
power user accounts, 1040	1039	1091
printers	system files/folders, 1042	file associations, 1096
configuring, 401-402 installing, 395-396	user authentication, 1042	loading GUI, 1104 logs, 1105
sharing, 414	users, 1039-1040 SFC, 1105	missing DLL messages, 1092
RAM, 674	SiSoftware Sandra, 697	missing GUI, 1104
refresh/reset, 1134 REGEDIT, 789-790, 1111	sound cards, 128	missing OS, 1104
Registry, 789-790	standard user accounts,	MSCONFIG, 1110
REGSVR32, 1110	1039 Storage Spaces, 783-785	multiple monitor misalignment/
Remote Desktop, MSTSC, 791-793	System Information tool,	orientation, 1098-1100
repair discs, 1108	System Recovery Options,	opening files, 1096
Safe Mode, 1096, 1111-1115	1107-1108	REGEDIT, 1111
	system utilities	REGSVR32, 1110
scripting, 751	CMD, 788, 791	repair discs, 1108
security, 1038	DXDIAG, 788, 801	Safe Mode, 1111-1115
administrator accounts, 1039	EXPLORER, 788, 794-799	service startup failures, 1092
BitLocker, 1043	MSCONFIG, 788	SFC, 1105
BitLocker To Go, 1043	MSINFO32, 788, 799	shutdown, 1089
copying files/folders, 1040	MSTSC, 791-793 NOTEPAD, 788, 794	spontaneous shutdowns/ restarts, 1089
EFS, 1043-1044	REGEDIT, 788-790	STOP errors,
file attributes, 1040	System Restore, 802-803	1078-1081, 1089
groups, 1039-1040	Windows Update, 804	system performance,
guest accounts, 1039	tasks, creating, 766-767	1094
moving files/folders, 1040	troubleshooting	System Recovery Options, 1107-1108
NTFS versus share permissions, 1040	boot failures, 1082-1084 boots to safe mode, 1096	tools, 606

uninstall/reinstall/repair	Windows 8/8.1	Live Sign In, 692
tools, 1116	Action Center, 692	multi-monitor taskbars,
Windows PE, 1109	Administrative Tools,	690
updating, 718-720	685-686	pinning programs to Taskbar, 688
upgrade tools, 785	charms, 690-691	
upgrade installations, 699	Compatibility mode, 681-684	Refresh and Reset options, 723-724
USMT, 785-788	desktops, 677-679	Windows 10 Mobile, 982,
WET, 785-787	features of, 675-676	986
Windows Upgrade Advisor, 785	file structures/paths, 693-694	baseband updates, 1008 Bluetooth connectivity,
video, 674	hardware requirements,	998, 1002
virtual memory, 816-817	674	commercial email provider configu-
virtual printers, 393-394	Live Sign In, 692	ration, 1008
virtualization, 49	Modern UI, 686	corporate/ISP email
Windows 7	multi-monitor taskbars, 690	configuration,
Action Center, 692	network locations, 860	1006-1008
Administrative Tools, 685-686	OneDrive cloud storage,	data synchronization, 1010-1012
Aero desktop, 677-679	688-689	IMEI, 1009
Compatibility mode,	pinning programs to Taskbar, 688	IMSI, 1009
681-684	,	Launcher/GUI, 993,
desktops, 677-679	Refresh and Reset options, 723-724	997
features of, 675-676	running apps in	mobile payment services, 997
file structures/paths,	full-screen, 686	~ .
693-694	side-by-side apps, 687	PRI updates, 1008
hardware requirements,	Start Screen, 677-678	PRL updates, 1008
674	upgrade paths, 694-698	radio firmware, 1009
libraries, 694	Windows Store, 690	SDK, 996
network locations, 859-860	Windows 10	SSO authentication, 1012
	Action Center, 692	virtual assistants,
OneDrive cloud storage, 688-689	Administrative Tools,	995-996
pinning programs to	685-686	VPN, 1010
Taskbar, 688	file structures/paths,	WEA, 997
Shadow Copy feature,	693-694	Windows Store, 987
680	hardware requirements,	wireless/cellular connec-
upgrade paths, 694-698	674	tivity, 997-1001
Virtual XP mode, 685		~

Windows Device Manager,	wired Internet connections,	WoL (Wake-on-LAN)
tethering mobile	Window networks, 854	BIOS configuration, 36
devices, 999	wired networks, displaying	NIC, 870-872
Windows Explorer EXPLORER and, 794-795	connections via ifconfig command (Linux/OS X), 945	workgroup networks (Windows)
	wireless Internet connections, Window	creating, 840-841
formatting hard drives, 746		shares, 845
Windows Hello feature,	networks, 854	workstations
1030	wireless locators, 627	security, 1044
Windows PE, 1109, 1134	wireless networks	account management,
Windows Update, 804	Ad-Hoc networks, device	1047-1048
Windows Vista	sharing, 411-412	AutoRun, 1048-1049
Administrative Tools,	displaying connections, 945	data encryption, 1049
685-686	security	passwords, 1045-1047
Aero desktop, 677-679	antenna placement, 1062	patches, 1049
Compatibility mode,	AP placement, 1062	updates, 1049
681-684	changing default SSID,	updates, 1049
desktops, 677-679	1059	worms, 1024
features of, 675-676	disabling SSID broadcasts,	WPA (Wi-Fi Protected
file structures/paths,	1061-1062	Access), 461-462, 1060-1061
693-694	encryption, 1060-1061	WPA2 (Wi-Fi Protected
gadgets, 678	radio power levels, 1062	Access 2), 462-463
hardware requirements, 674	WPS, 1063	WPS (Wi-Fi Protected
OneDrive cloud storage,	wireless-hosted networks,	Setup), 462, 1063
688-689	device sharing, 412	Write-Protect Boot Sector,
pinning programs to Taskbar, 688	Wireless-AC routers, MU-MIMO, 626	BIOS configuration, 37 WWAN (cellular)
Shadow Copy feature,	wireless/cellular cards	connections, Window networks, 855
680	installing, 142-145	
Sidebar, 678	laptops, replacing in, 527	V
upgrade paths, 694-698	wireless/cellular connec-	X
Windows XP, 685, 1134	tivity (mobile OS), 997	VCODY 1 F2
WinRE (Windows Recovery	Airplane Mode, 1001	XCOPY command, 736, 748-749
Environment), 1108	hotspots, 999-1000	XPS (XML Paper
wiping hard drives, 1058	tethering, 998	Specification) and virtual
wire/cable strippers, 20, 488, 627	troubleshooting, 638	printers, 393



YouTube, mobile device disassembly videos, 643

# Z

zero compression, IPv6 addressing, 441 zero-day attacks, 1026 ZIF sockets, AMD processors, 240 zombie/botnet attacks, 1026